### RESPONSE AND DEVELOPMENT WORK PLAN

## AREA B: SUB-PARCEL B22-2 TRADEPOINT ATLANTIC SPARROWS POINT, MARYLAND

Prepared For:



#### TRADEPOINT ATLANTIC

1600 Sparrows Point Boulevard Sparrows Point, Maryland 21219

Prepared By:



**ARM GROUP LLC** 

9175 Guilford Road Suite 310 Columbia, Maryland 21046

ARM Project No. 20010222

Respectfully Submitted:

Joshua M. Barna, G.I.T.

Staff Geologist

QA Reviewed By:

T. Neil Peters, P.E. Senior Vice President

Revision 1 – March 30, 2021

# TABLE OF CONTENTS

1.0	Introduction	1
2.0	Site Description and History	4
2.1	Site Description	4
2.2	Site History	4
3.0	Environmental Site Assessment Results	5
3.1	Phase I Environmental Site Assessment Results	5
3.2	Investigation Results – Sub-Parcel B22-2	6
3.2	2.1 Phase II Soil Investigation Findings	7
3.2	2.2 Phase II Groundwater Investigation Findings	8
3.2	2.3 PORI Lagoon Characterization Investigation	9
3.2	2.4 Locations of Potential Concern	11
3.3	$\mathcal{E}$	
3	3.1 Analysis Process	
	3.2 Sub-Parcel B22-2 SLRA Results and Risk Characterization	17
3	23.3 Evaluation of Comprehensive Environmental Response, Compensation,	
	and Liability Act Criteria	
4.0	Proposed Site Development Plan	
4.1	Response Phase – Groundwater Network	
4.2	Development Phase	
	2.1 Erosion and Sediment Control Installation	
	2.2 Grading and Site Preparation	
	2.3 Installation of Structures and Underground Utilities	
	2.4 Floor Slabs and Paving	
	2.5 Landscaping Caps	
	2.6 Stormwater Management	
	Development Implementation Protocols	
5.1	r	
	1.1 Erosion/Sediment Control	
	1.2 Soil Excavation and Utility Trenching	
	1.3 Soil Sampling and Disposal	
	1.4 Fill	
	1.5 Dust Control	
5.2	Water Management	
	2.1 Groundwater PAL Exceedances	
	2.2 Dewatering	
5.3	Health and Safety	
5.4	Institutional Controls (Future Land Use Controls)	
5.5	Post Remediation Requirements	
5.6	Construction Oversight	
	Permits, Notifications and Contingencies	
7.0	Implementation Schedule	39



# TABLE OF CONTENTS (CONT.)

### **FIGURES**

Figure 1	Area A & Area B Parcels	Following Text
Figure 2	Proposed Grading Plan	Following Text
Figure 3	Proposed Utility Plan	
Figure 4	Sub-Parcel Comparison	Following Text
Figure 5	Phase II Soil Sample Locations	Following Text
Figure SB1	Phase II Soil SVOC PAL Exceedances	Following Text
Figure SB2	Phase II Soil PCB PAL Exceedances	Following Text
Figure SB3	Phase II Soil TPH/Oil & Grease PAL Exceedances	Following Text
Figure SB4	Phase II Soil Inorganic PAL Exceedances	Following Text
Figure 6	Phase II Groundwater Sample Locations	Following Text
Figure GW1	Phase II Groundwater PAL Exceedances	Following Text
Figure 7a	PORI Lagoon: Soil Boring Organic PAL Exceedances	Following Text
Figure 7b	PORI Lagoon: Test Pit Organic PAL Exceedances	Following Text
Figure 7c	PORI Lagoon: Groundwater Organic PAL Exceedances	Following Text
Figure 7d	PORI Lagoon: NAPL Delineation – Aerial View	Following Text
Figure 7e	PORI Lagoon: NAPL Delineation – 5500 Drawings Set	Following Text
Figure 8	B22-028 PCB Delineation and Excavation	Following Text
Figure 9	Locations of Potential Concern	Following Text
Figure 10	Shallow Groundwater Contour Map (with Grading Plan)	Following Text
	TABLES	
Table 1	Phase II Summary of Organics Detected in Soil	Following Text
Table 2	Phase II Summary of Inorganics Detected in Soil	_
Table 3	Phase II Summary of Organics Detected in Groundwater	_
Table 4	Phase II Summary of Inorganics Detected in Groundwater	=
Table 5	PORI Lagoon: Summary of Organics Detected in Soil Borings	Following Text
Table 6	PORI Lagoon: Summary of Organics Detected in Test Pits	Following Text
Table 7	PORI Lagoon: Summary of Organics Detected in Groundwater	Following Text
Table 8	Cumulative Vapor Intrusion Comparison	Following Text
Table 9	B22-028 Delineation and Excavation:	
	Summary of PCBs Detected in Soil	Following Text
Table 10	COPC Screening Analysis	Following Text
Table 11	Assessment of Lead	Following Text
Table 12	Soil Exposure Point Concentrations	Following Text



# TABLE OF CONTENTS (CONT.)

Table 13	Risk Ratios – Composite Worker Surface Soil	Following Text
Table 14	Risk Ratios – Composite Worker Sub-Surface Soil	Following Text
Table 15	Risk Ratios – Composite Worker Pooled Soil	Following Text
Table 16	Risk Ratios – Construction Worker Surface Soil	Following Text
Table 17	Risk Ratios – Construction Worker Sub-Surface So	oilFollowing Text
Table 18	Risk Ratios – Construction Worker Pooled Soil	Following Text
	APPENDICES	
Appendix A	CHS Request Letter from Tradepoint Atlantic	Following Text
Appendix B	Select Soil Boring and Piezometer Logs	Following Text
Appendix C	Construction Worker SSLs – Calculation Spreadsh	eetFollowing Text
Appendix D	Personal Protective Equipment Standard Operation	al ProcedureFollowing Text
Appendix E	Development Plan Drawings	Following Text
Appendix F	Minimum Capping Section Details	Following Text
Appendix G	Utility Trench Section Detail	Following Text
Appendix H	Utility Excavation NAPL Contingency Plan	Following Text
	ELECTRONIC ATTACHMENT	$\mathbf{S}$
Soil Laborato	ry Certificates of Analysis	Electronic Attachment
	idation Reports	
Groundwater	Laboratory Certificates of Analysis	Electronic Attachment
Groundwater	Data Validation Reports	Electronic Attachment
PORI Lagoor	Characterization Report	Electronic Attachment
PORI Lagoor	CMS Report	Electronic Attachment
PORI Lagoor	Excavation Completion Report	Electronic Attachment
Delineation a	nd Excavation of PCB and DRO Impacted Soil	
Completio	n Report & Comment Response Letter	Electronic Attachment
ProUCL Inpu	t Tables (formatted soil analytical data)	Electronic Attachment
-	out Tables	
Lead Evaluat	ion Spreadsheet	Electronic Attachment
TPA Health a	nd Safety Plan	Electronic Attachment



#### 1.0 INTRODUCTION

ARM Group LLC (ARM), on behalf of Tradepoint Atlantic, has prepared this Response and Development Work Plan (RADWP) for a portion of the Tradepoint Atlantic property that has been designated as Area B: Sub-Parcel B22-2 (the Site). Tradepoint Atlantic submitted a letter (**Appendix A**) requesting an expedited plan review to achieve construction deadlines for the proposed development on this Site. Parcel B22 is comprised of approximately 131 acres of the approximately 3,100-acre former plant property. As shown on **Figure 1**, Sub-Parcel B22-2 consists of approximately 45.0 acres located within Parcel B22 and Parcel B21.

As shown on **Figure 2** and **Figure 3**, Sub-Parcel B22-2 is slated for development and occupancy as a logistics center (Logistics Center III), with a total area of approximately 700,000 square feet, which will include storage and office space. Associated water lines, sanitary sewer lines, storm drains, gas and electric lines, conventional and trailer parking, access roads, and interior roads are also proposed. The planned development activities will generally include grading; construction of the main 700,000 square foot building; construction of two guard shacks; installation of utilities; landscaping; and paving of parking areas and roadways. Subsequent site-use will involve workers in the on-site building, and truck drivers entering and leaving the Site with goods. Narrow areas within the Limit of Disturbance (LOD) will be utilized to place fill material to tie into the surrounding grade outside of the development area designated as Sub-Parcel B22-2 (as shown on the attached development plan drawings).

A Parcel B22 Logistics Center Grading Plan (Revision 0 dated March 31, 2020) was previously submitted to allow Tradepoint Atlantic to proceed with grading (site preparation) for the future construction of the Logistics Center III. The proposed grading work was limited to the footprint of the proposed logistics center and the immediately surrounding area. The preceding plan did not include the full scope of grading work required to facilitate development of Sub-Parcel B22-2 as described herein. The Grading Plan was approved for implementation on April 1, 2020, and the scope of work proposed in that plan has been substantially completed.

The conduct of any environmental assessment and cleanup activities on the Tradepoint Atlantic property, as well as any associated development, is subject to the requirements outlined in the following agreements:

- Administrative Consent Order (ACO) between Tradepoint Atlantic (formerly Sparrows Point Terminal, LLC) and the Maryland Department of the Environment (MDE), effective September 12, 2014; and
- Settlement Agreement and Covenant Not to Sue (SA) between Tradepoint Atlantic (formerly Sparrows Point Terminal, LLC) and the United States Environmental Protection Agency (USEPA), effective November 25, 2014.



An application to enter the full Tradepoint Atlantic property (3,100 acres) into the MDE Voluntary Cleanup Program (MDE-VCP) was submitted to the MDE and delivered on June 27, 2014. The property's current and anticipated future use is Tier 3 (Industrial), and plans for the property include demolition and redevelopment over the next several years. Sub-Parcel B22-2 is part of the acreage remains subject to the requirements of the Multimedia Consent Decree between Bethlehem Steel Corporation, the USEPA, and the MDE (effective October 8, 1997) as documented in correspondence received from the USEPA on September 12, 2014.

In consultation with the MDE, Tradepoint Atlantic affirms that it desires to accelerate the assessment, remediation, and redevelopment of certain sub-parcels within the larger site due to current market conditions. To that end, the MDE and Tradepoint Atlantic agree that the Controlled Hazardous Substance (CHS) Act (Section 7-222 of the Environment Article) and the CHS Response Plan (Code of Maryland Regulations (COMAR) 26.14.02) shall serve as the governing statutory and regulatory authority for completing the development activities on Sub-Parcel B22-2 and complement the statutory requirements of the VCP (Section 7-501 of the Environment Article). Upon submission of a RADWP and completion of any remedial activities for the sub-parcel, the MDE shall issue a No Further Action Letter (NFA) upon a recordation of an Environmental Covenant describing any necessary land use controls for the specific sub-parcel. At such time that all the sub-parcels within the larger parcel(s) have completed remedial activities, Tradepoint Atlantic shall submit to the MDE a request for issuing a Certificate of Completion (COC) as well as all pertinent information concerning completion of remedial activities conducted on the parcel. Once the VCP has completed its review of the submitted information it shall issue a COC for the entire parcel described in Tradepoint Atlantic's VCP application.

Alternatively, Tradepoint Atlantic or other entity may elect to submit an application for a specific sub-parcel and submit it to the VCP for review and acceptance. If the application is received after the cleanup and redevelopment activities described in this RADWP are implemented and a NFA is issued by the MDE pursuant to the CHS Act, the VCP shall prepare a No Further Requirements Determination for the sub-parcel.

If Tradepoint Atlantic or other entity has not carried out cleanup and redevelopment activities described in the RADWP, the cleanup and redevelopment activities may be conducted under the oversight authority of either the VCP or the CHS Act, so long as those activities comport with this RADWP.

This RADWP provides a Site description and history; summary of environmental conditions identified by the Phase I Environmental Site Assessment (ESA); summary of relevant findings and environmental conditions identified by the Parcel B21 and Parcel B22 Phase II Investigations (and related supplemental investigations) and Finishing Mills Groundwater Phase II Investigation; a human health Screening Level Risk Assessment (SLRA) conducted for the identified conditions; and any necessary engineering and/or institutional controls to facilitate the planned Sub-Parcel



B22-2 development and address the impacts and potential human health exposures. These controls include work practices and applicable protocols that are submitted for approval to support the development and use of the Site. Engineering/institutional controls approved and installed for this RADWP shall be described in closure certification documentation submitted to the MDE demonstrating that exposure pathways on the Site are addressed in a manner that protects public health and the environment.

Parcel B22 contains two other development areas covered by previously approved RADWPs:

- The Parcel B22, Phase 1 Development consists of approximately 68.2 acres located within Parcel B22. The details of this development project can be found in the approved Parcel B22, Phase 1 RADWP (Revision 5 dated March 28, 2017 and updated March 30, 2017 and April 11, 2017) and Development Completion Report (Revision 0 dated July 15, 2020).
- Sub-Parcel B6-1 consists of approximately 69.4 acres, with the majority located within Parcel B6, but also extending into Parcels B22 and B3. The details of this development project can be found in the approved Sub-Parcel B6-1 RADWP (Revision 2 dated July 7, 2017). The Development Completion Report for this project is forthcoming.

The referenced RADWPs, in addition to this document, address most of the acreage within Parcel B22. No existing caps will be disturbed during this Sub-Parcel B22-2 development project. As shown on **Figure 4**, Sub-Parcel B22-2, Parcel B22, Phase 1, and Sub-Parcel B6-1 overlap portions of the investigative Parcel B22. The remaining acreage of Parcel B22 will be addressed in future work associated with completion of the obligations of the ACO and associated VCP requirements. This work will include assessments of risk and, if necessary, RADWPs to address unacceptable risks associated with the proposed future land use. As noted above, narrow areas within the LOD will be utilized to place fill material to tie into the surrounding grade outside of the Sub-Parcel B22-2 (as shown on the attached development plan drawings). The temporary work outside of the boundary of the Site is not intended to be the basis for the issuance of a NFA or a COC, although the scope of construction is covered by this RADWP.



#### 2.0 SITE DESCRIPTION AND HISTORY

#### 2.1 SITE DESCRIPTION

Parcel B22 includes an area of approximately 131 acres of the Tradepoint Atlantic property as shown on **Figure 1**. Sub-Parcel B22-2 consists of approximately 45.0 acres intended for occupancy comprising the northern sections of Parcel B21 and Parcel B22. The development will include construction of a logistics center totaling approximately 700,000 square feet, as well as guard houses, extensive paving, and utility installations (**Figure 2** and **Figure 3**). Narrow areas within the LOD will be utilized to place fill material to tie into the surrounding grade outside of the area designated as Sub-Parcel B22-2 (as shown on the attached development plan drawings). The Site is currently zoned Manufacturing Heavy-Industrial Major (MH-IM), and is not occupied. There is no groundwater use on-site or within the surrounding Tradepoint Atlantic property.

Sub-Parcel B22-2 is at an elevation of approximately 8 to 12 feet above mean sea level (amsl) across most of the Site area and is generally flat. According to Figure B-2 of the Stormwater Pollution Prevention Plan (SWPPP) Revision 8 dated April 30, 2020, stormwater from Sub-Parcel B22-2 is directed toward the Tin Mill Canal (TMC) to the north and west. Water in the TMC feeds into the Humphrey Creek Wastewater Treatment Plant (HCWWTP) located distantly to the west, where it is treated prior to discharge into Bear Creek through the National Pollution Discharge Elimination System (NPDES) Outfall 014.

#### 2.2 SITE HISTORY

From the late 1800s until 2012, the production and manufacturing of steel was conducted at Sparrows Point. Iron and steel production operations and processes at Sparrows Point included raw material handling, coke production, sinter production, iron production, steel production, and semi-finished and finished product preparation. In 1970, Sparrows Point was the largest steel facility in the United States, producing hot and cold rolled sheets, coated materials, pipes, plates, and rod and wire. The steel making operations at the facility ceased in fall 2012.

The proposed Sub-Parcel B22-2 development project includes the northern portion of Parcel B21 and Parcel B22. Several iron and steel work processes were completed within the boundary of Parcel B21, which was historically occupied in part by the Continuous Cold Tin Mill, and Parcel B22, which was historically occupied in part by the Continuous Sheet Mill. Both of these Finishing Mills process buildings extended onto Sub-Parcel B22-2. The former facilities and processes in the Finishing Mills Area generally included hot and cold milling and various plating operations including chrome, tin, and zinc alloys. Parcel B22 also included the Palm Oil Recovery, Inc. (PORI) facilities to the north of Sub-Parcel B22-2. More information regarding the specific historical activities conducted at the Site can be found in the Phase II Investigation Work Plans for Parcel B21 (Revision 1 dated June 28, 2018) and Parcel B22 (Revision 1 dated June 2, 2016).



#### 3.0 ENVIRONMENTAL SITE ASSESSMENT RESULTS

#### 3.1 PHASE I ENVIRONMENTAL SITE ASSESSMENT RESULTS

A Phase I ESA was completed by Weaver Boos Consultants for the entire Sparrows Point property on May 19, 2014. Weaver Boos completed site visits of Sparrows Point from February 19 through 21, 2014, for the purpose of characterizing current conditions at the former steel plant. The Phase I ESA identified particular features across the Tradepoint Atlantic property which presented potential risks to the environment. These Recognized Environmental Conditions (RECs) included buildings and process areas where releases of hazardous substances and/or petroleum products potentially may have occurred. The Phase I ESA also relied upon findings identified during a previous visual site inspection (VSI) conducted as part of the Resource Conservation and Recovery Act (RCRA) Facility Assessment (RFA) prepared by A.T. Kearney, Inc. dated August 1993, for the purpose of identifying Solid Waste Management Units (SWMUs) and Areas of Concern (AOCs) on the property. This 1991 VSI is regularly cited in the Description of Current Conditions (DCC) Report prepared by Rust Environment and Infrastructure, dated January 1998 (included with Weaver Boos' Phase I ESA).

Weaver Boos' distinction of a REC or Non-REC was based upon the findings of the DCC Report (which was prepared when the features remained on-site in 1998) or on observations of the general area during their site visit. Weaver Boos made the determination to identify a feature as a REC based on historical information, observations during the site visit, and prior knowledge and experience.

#### Halogen Lines Trenches/Sumps (undesignated REC, Finding 43, also listed as SWMU 88):

The Halogen Lines were located in the northwestern corner of the Finishing Mills Area, within the former Tin Mill. The trenches/sumps were designed to transport passivation wastewater and spent chemical solutions to the TMC discharge point. Separate trench and sump systems collected different types of discharges. Chromium-bearing wastes were sent to the Chromium High Density Sludge (HDS) Plant, and oily wastewater and rinse water were discharged to the TMC.

#### Cold Sheet Mill Piping (REC 1J, Finding 23, also listed as SWMU 58):

The piping within the Sheet Mill transported process wastewater to the TMC discharge piping. Wastewater was transferred to the PORI Area (SWMUs 71 to 73). The system consisted primarily of concrete trenches with some brick sewers, and some open/box trenches. As the piping system was present throughout the process building, target soil borings were proposed along the main sewer lines (and connections between lines) leading from the Sheet Mill area. The targeted sewer lines clearly tie into the former PORI facilities.



#### Tandem Mill Trench System (REC 1K, Finding 24, also listed as SWMU 59):

The trench system within the Tandem Mill transported oily process wastewater to the TMC discharge piping. Wastewater was transferred to the PORI Area (SWMUs 71 to 73). The system consisted primarily of concrete trenches with some brick sewers. As the piping system was present throughout the process building, target soil borings were proposed along the main sewer lines (and connections between lines) leading from the Tandem Mill area. The targeted sewer lines clearly tie into the former PORI facilities.

#### PORI Oil/Water Separator (REC 10, Finding 36, also listed as SWMU 71):

The PORI Area was located in the northern section of the Finishing Mills Area and the northern portion of Parcel B22. The oil/water separator received waste oil and water from the cold rolling operations across the facility. Including external sources, the unit received and processed nearly 1 million gallons of waste oil per month. The PORI operations adhered to strict requirements for inflow oil, because the operation needed to meet NPDES discharge criteria and the processed waste oil needed to meet specifications for resale. There were no known or reported releases from the oil/water separator.

#### PORI Holding Tank (REC 1P, Finding 37, also listed as SWMU 72):

After passing through the oil/water separator, the recovered oil was transferred to the PORI holding tanks for storage. There were no known or reported releases from the holding tanks.

#### PORI Lagoon (REC 1Q, Finding 38, also listed as SWMU 73):

After passing through the oil/water separator, the wastewater was then piped to the lagoon. Within the lagoon, additional waste oil was skimmed and transferred back to the oil/water separator. Water from the lagoon was discharged to the TMC through a permitted outfall.

#### Spent Pickle Liquor Sump/Trench System (REC 1U, Finding 48, also listed as SWMU 198):

The sump and trench system associated with the liquor tanks is located in the north-central part of the Finishing Mills Area. The unit was associated with piping designed to transport spent pickle solution from the Sheet and Tin Mills to the pickle liquor tanks (AOC W). Spent pickle liquor from the tanks was transported to the discharge location by additional piping.

#### 3.2 INVESTIGATION RESULTS – SUB-PARCEL B22-2

Phase II Investigations specific to soil and groundwater conditions were performed for the property area including Sub-Parcel B22-2 in accordance with the requirements outlined in the ACO as further described in the following agency-approved Phase II Investigation Work Plans:

- Area B: Parcel B21 (Revision 1) dated June 28, 2018
- Area B: Parcel B22 (Revision 1) dated June 2, 2016
- Finishing Mills Groundwater Investigation (Revision 1) dated July 7, 2016



All soil samples (Parcel B21 and Parcel B22 Phase II Investigations) and groundwater samples (Finishing Mills Groundwater Phase II Investigation) were collected and analyzed in accordance with agency-approved protocols during the Phase II Investigations, the specific details of which can be reviewed in each agency-approved Work Plan. Each Phase II Investigation was developed to target specific features which represented a potential release of hazardous substances and/or petroleum products to the environment, including RECs, SWMUs, and AOCs, as applicable, as well as numerous other targets identified from former operations that would have the potential for environmental contamination. Samples were also collected at site-wide locations to ensure full coverage of each investigation area. The full analytical results and conclusions of each investigation have been presented to the agencies in the following Phase II Investigation Reports:

- Area B: Parcel B21 (Revision 0) dated January 14, 2020
- Area B: Parcel B22 (Revision 1) dated August 8, 2019 and supplemented by a Comment Response Letter dated April 7, 2020
- Finishing Mills Groundwater Investigation (Revision 0) dated November 30, 2016

This RADWP summarizes the relevant soil and groundwater findings from these Phase II Investigations with respect to the proposed development of Sub-Parcel B22-2.

#### 3.2.1 Phase II Soil Investigation Findings

Based on the scope of development, 165 soil samples collected from 75 soil borings during the preceding Parcel B21 and Parcel B22 Phase II Investigations were included in this evaluation of Sub-Parcel B22-2. The Phase II soil boring locations are shown on **Figure 5**, and the samples obtained from these borings provided relevant analytical data for discussion of on-site conditions. Note that several of the soil borings are located outside Sub-Parcel B22-2; however, data from these locations have been included in this evaluation because they are very close to the site boundary and LOD to characterize soil on the Site.

Soil samples collected during the Phase II Investigation were analyzed for the USEPA Target Compound List (TCL) semi-volatile organic compounds (SVOCs), TCL volatile organic compounds (VOCs), total petroleum hydrocarbon (TPH) diesel range organics (DRO) and gasoline range organics (GRO), Oil & Grease, USEPA Target Analyte List (TAL) metals, hexavalent chromium, and/or cyanide based on the parcel-specific sampling plans for Parcels B21 and B22. Shallow soil samples (0 to 1 foot bgs) were additionally analyzed for polychlorinated biphenyls (PCBs). During the implementation of the Parcel B22 Phase II Investigation Work Plan, TPH-DRO/GRO analysis was required at every location, but Oil & Grease analysis was not required or completed. Oil & Grease samples were collected only on Parcel B21. The laboratory Certificates of Analysis (including Chains of Custody) and relevant Data Validation Reports (30+% validated soil data) are included as electronic attachments. The Data Validation Reports contain qualifier keys for the flags assigned to individual results in the attached summary tables.



Soil sample results were screened against the Project Action Limits (PALs) established in the property-wide Quality Assurance Project Plan (QAPP) dated April 5, 2016, or based on other direct agency guidance (e.g., TPH/Oil & Grease). Table 1 and Table 2 provide summaries of the detected organic compounds and inorganics in the soil samples collected from the Phase II Investigation soil borings relevant for this evaluation. Figure SB1 through Figure SB4 present the soil sample results that exceeded the PALs among these soil borings. The PALs for relevant polynuclear aromatic hydrocarbons (PAHs) have been adjusted upward based on revised toxicity data published in the USEPA Regional Screening Level (RSL) Composite Worker Soil Table. PAL exceedances among the Parcel B21 and Parcel B22 Phase II Investigation soil samples relevant for this development consisted of five SVOCs (benz[a]anthracene, benzo[a]pyrene, benzo[b]fluoranthene, dibenz[a,h]anthracene, and naphthalene), five PCB groups (Aroclor 1242, Aroclor 1248, Aroclor 1254, Aroclor 1260, and total PCBs), TPH-DRO, Oil & Grease, and six inorganics (arsenic, hexavalent chromium, lead, manganese, thallium, and vanadium). Evidence of non-aqueous phase liquid (NAPL) was also observed at several soil boring locations relevant for this evaluation. Contingency measures to address the potential presence of NAPL which could be encountered during construction are addressed in subsequent sections of this RADWP.

#### 3.2.2 Phase II Groundwater Investigation Findings

Groundwater conditions were investigated in accordance with the Finishing Mills Groundwater Investigation Work Plan. Shallow groundwater samples were obtained from five temporary groundwater sample collection points (piezometers) and five permanent monitoring wells within, or in close proximity to, Sub-Parcel B22-2. The 10 shallow groundwater points which provided relevant analytical data for the proposed development project are shown on **Figure 6**. There is no direct exposure risk for future Composite Workers at the Site because there is no use of groundwater on the Tradepoint Atlantic property; however, groundwater may be encountered in the sub-parcel during some construction tasks. If groundwater is encountered during development, it will be managed to prevent exposures in accordance with the dewatering requirements outlined in Section 5.2.

The groundwater samples collected during the Finishing Mills Groundwater Investigation were analyzed for TCL-VOCs, TCL-SVOCs, TAL-dissolved metals, TPH-DRO/GRO, hexavalent chromium, and total cyanide. The permanent wells (TM09-PZM007, TM11-PZM007, TM13-PZM007, TM15-PZM007, and TM15-PZM011) were also analyzed for TAL-total metals, as well as PCBs due to their proximity to the TMC. Groundwater samples submitted for analysis of dissolved metals were filtered in the field with an in-line 0.45 micron filter. Oil & Grease analysis was not required or completed during the Finishing Mills Groundwater Phase II Investigation. The laboratory Certificates of Analysis (including Chains of Custody) and relevant Data Validation Reports (50+% validated groundwater data) are included as electronic attachments. The Data Validation Reports contain qualifier keys for the flags assigned to individual results in the attached summary tables.



The Phase II Investigation shallow groundwater results were screened against the PALs established in the property-wide QAPP dated April 5, 2016, or based on other direct agency guidance (e.g., TPH). **Table 3** and **Table 4** provide summaries of the detected organic compounds and inorganics in the groundwater samples submitted for laboratory analysis, and **Figure GW1** presents the groundwater results that exceeded the PALs. Similar to the evaluation of soil data, the PALs for relevant PAHs have been adjusted upward based on revised toxicity data published in the USEPA RSL Resident Tapwater Table. PAL exceedances among the Phase II Investigation shallow groundwater samples collected in the vicinity of the proposed development project consisted of one VOC (chloroform), five SVOCs (1,1-biphenyl, 1,4-dioxane, benz[a]anthracene, naphthalene, and pentachlorophenol), four PCB groups (dichlorobiphenyl, tetrachlorobiphenyl, trichlorobiphenyl, and total PCBs), TPH-DRO, TPH-GRO, and six total/dissolved metals (arsenic, cobalt, iron, manganese, thallium, and vanadium). For simplicity, the inorganic PAL exceedances shown on **Figure GW1** do not include duplicate exceedances of total/dissolved metals. If both total and dissolved concentrations exceeded the PAL, the value for total metals is displayed.

Each groundwater collection point was also inspected for evidence of NAPL using an oil-water interface probe prior to sampling. None of the groundwater sample collection points from the Finishing Mills Groundwater Investigation relevant for the proposed Sub-Parcel B22-2 development project showed evidence of NAPL during these checks.

#### 3.2.3 PORI Lagoon Characterization Investigation

ARM prepared a comprehensive PORI Lagoon Characterization Report dated September 1, 2020, which is included as an electronic attachment to this RADWP. The PORI Lagoon Characterization Report summarizes several rounds of soil and groundwater investigation activities completed at the PORI Lagoon. A limited scope of additional groundwater investigation work was recently completed in the vicinity of the PORI Lagoon. The findings from the supplemental investigation are provided in the PORI Lagoon Corrective Measures Study (CMS) Report (Revision 1) dated February 18, 2021 which is also included as an electronic attachment to this RADWP.

Following the completion of Phase II Investigation activities on Parcel B22 in June 2016, elevated concentrations of naphthalene and benzo[a]pyrene were identified in the subsurface soil samples collected from soil boring B22-119-SB, which was installed at a location adjacent to the north side of the PORI Lagoon. The highest concentrations of these SVOCs were in samples collected in the interval from 9 to 10 feet bgs. At 10 feet bgs, naphthalene was detected at a concentration of 2,040 mg/kg and benzo[a]pyrene was detected at a concentration of 84.9 mg/kg. A black and viscous NAPL was observed in soil boring B22-119-SB within the soil core from 9 to 10 feet bgs, corresponding to the elevated analytical results. The PORI Lagoon had also been targeted by soil borings B22-120-SB, B22-121-SB, and B22-174-SB, which did not exhibit elevated naphthalene or benzo[a]pyrene detections. It should be noted that soil boring B22-119-SB was in the suspected downgradient direction (north) from the lagoon.



Following review of the analytical results from the Phase II Investigation, additional data collection was warranted. ARM proceeded with the completion of 12 additional soil borings, two test pits, and four groundwater piezometers in May and June 2018. As a result of NAPL accumulation in one piezometer (B22-119K-PZ), six supplemental NAPL screening piezometers were installed in October 2018 to delineate the extent of potentially mobile NAPL. Following the presentation of sample results within the PORI Lagoon Interim Submittal dated August 8, 2019, MDE requested additional groundwater sampling. A total of six supplemental groundwater samples were collected in the vicinity of the lagoon in May 2020 (including re-sampling B22-119-PZ). In June 2020, six supplemental test pits were completed in the bottom PORI Lagoon sediments to supplement the data collected in 2018. Analytical soil and groundwater samples were collected during the various phases of investigation and analyzed for VOCs, PAHs, TPH-DRO/GRO, and Oil & Grease.

The complete findings of the PORI Lagoon Characterization Investigation are described within the PORI Lagoon Characterization Report provided as an electronic attachment, but the significant findings are summarized below. Naphthalene and other PAHs were detected at elevated levels in the soil samples collected from B22-119-SB and the immediately surrounding borings B22-119E-SB and B22-119H-SB. NAPL was observed at B22-119-SB within the soil core from 9 to 10 feet bgs during the original Phase II Investigation in 2016 and from 7 to 10 feet bgs during the supplemental investigation in 2018. The test pit samples collected from the PORI Lagoon sediments contained elevated TPH-DRO and Oil & Grease at multiple locations within the lagoon footprint. Although the sediments in the PORI Lagoon are impacted with TPH-DRO and Oil & Grease, the concentrations of VOCs and PAHs in the test pit samples are low.

Soil boring B22-119-SB to the north of the PORI Lagoon was the only soil boring with significant NAPL contamination observed in the core. One other boring (B22-119S-SB) had a slight sheen observed in the soil. The piezometers installed at both of these locations did not accumulate NAPL; however, the most significant dissolved contamination in groundwater was observed at these two locations. B22-119-PZ exhibited the highest groundwater concentrations of numerous organic contaminants. It should be noted that B22-119K-PZ was not sampled due to the presence of NAPL, which was subsequently delineated. An unknown milky-colored product was observed at locations B22-119M-PZ and B22-119Q-PZ during groundwater purging but did not appear to be the same type of NAPL that was identified at B22-119K-PZ. The unknown product appears to be relatively benign based on the groundwater results obtained at these two locations.

**Table 5**, **Table 6**, and **Table 7** provide summaries of the detected organic compounds in the soil boring samples, test pit soil samples, and groundwater samples, respectively, collected from the vicinity of the PORI Lagoon. **Figure 7a** through **Figure 7e** show the analytical results that exceeded the soil and groundwater PALs, as well as showing the results of the NAPL delineation surrounding B22-119K-PZ. Several organic compounds exceeded the PALs in soil or groundwater in the vicinity of the PORI Lagoon which were not documented among the Phase II Investigation



samples collected elsewhere on Sub-Parcel B22-2. These included a soil PAL exceedance of indeno[1,2,3-c,d]pyrene, and groundwater PAL exceedances of benzene, 2,4-dimethylphenol, 2-methylnaphthalene, 2-methylphenol, 3&4-methylphenol, benzo[a]pyrene, benzo[b]fluoranthene, benzo[k]fluoranthene, chrysene, dibenz[a,h]anthracene, indeno[1,2,3-c,d]pyrene, and Oil & Grease.

The most appropriate remedy for the PORI Lagoon was to remove the contaminated sediments via excavation and then cap the remaining sediments in place using a low-permeability cap to provide a protective barrier for future exposures. Excavation of the contaminated sediments has been completed and was detailed in the PORI Lagoon Excavation Completion Report dated January 6, 2021, which is included as an electronic attachment to this RADWP. This remedy was contingent on no building or occupied structure being built above the PORI Lagoon area, which is consistent with this RADWP. The migration of NAPL appears to be limited, and a NAPL recovery well shall be installed at the former location of B22-119K-PZ. Based on the limited accumulation of NAPL, a passive recovery method such as an absorbent down-well sock will be used.

#### 3.2.4 Locations of Potential Concern

Vapor Intrusion (VI) risks/hazards were evaluated for each well and piezometer sampled in the vicinity of the Sub-Parcel B22-2 development project during the preceding Finishing Mills Groundwater Phase II Investigation and PORI Lagoon Characterization Investigation. The results of the VI screening evaluation are summarized in **Table 8**. Total cyanide had previously been identified as a potential VI concern within the Finishing Mills Groundwater Phase II Investigation Report, but the screening level for cyanide has since been adjusted upward by the USEPA (to 840 ug/L), eliminating this concern. The results of this evaluation have indicated elevated VI risks at the location of piezometer B22-119-PZ, which was sampled in May 2018 and again more recently in May 2020. In 2018, the naphthalene and benzene detections of 2,550  $\mu$ g/L and 859  $\mu$ g/L, respectively, at B22-119-PZ exceeded the corresponding Target Cancer Risk (TCR) Vapor Intrusion Screening Levels (VISLs) of 200  $\mu$ g/L and 69  $\mu$ g/L. Similarly, in May 2020 the naphthalene and benzene detections of 886  $\mu$ g/L and 835  $\mu$ g/L, respectively.

The groundwater impacts at B22-119-PZ have been adequately delineated, and the elevated VI risk does not appear to be widespread beyond this isolated location. Further, B22-119-PZ is located to the north of the PORI Lagoon and outside of the footprint of the proposed logistics center building, which is planned for construction to the south of the PORI Lagoon. It should be noted that a groundwater sample was not collected from B22-119K-PZ (also located on the north side of the lagoon) due to the presence of NAPL at this location, but groundwater samples were collected to the north and south of B22-119K-PZ (at locations B22-119N-PZ and B22-119M-PZ, respectively) and neither location exhibited an elevated VI risk.

A limited scope of additional groundwater investigation work was recently completed in the vicinity of the PORI Lagoon, primarily in the downgradient direction on the north side of the



lagoon toward the TMC. One additional groundwater sample was collected to the south of the lagoon in the upgradient direction. The findings from the supplemental investigation are provided in the PORI Lagoon CMS Report (included as an electronic attachment) and the VI risks/hazards have been evaluated for the new analytical sample data. No additional VI concerns were identified.

Other locations of potential concern which are subject to special requirements could include elevated lead, PCBs, TPH/Oil & Grease, or NAPL. The soil data relevant for Sub-Parcel B22-2 were evaluated to determine the presence of any such locations of potential concern including: lead concentrations above 10,000 mg/kg, PCB concentrations above 50 mg/kg, TPH/Oil & Grease concentrations above 6,200 mg/kg, and/or evidence of NAPL. There were no observed lead concentrations exceeding 10,000 mg/kg.

During the Parcel B22 Phase II Investigation, B22-028-SB exhibited an elevated concentration of total PCBs above the mandatory excavation criterion of 50 mg/kg in soil sample B22-028-SB-1 at 74.4 mg/kg. A delineation grid was established surrounding the elevated detection location and supplemental samples were collected for PCB analysis in August 2016. Following the receipt of analytical data from the delineation investigation, three excavation areas were proposed to address elevated PCB impacts, designated as the main, east, and south excavations. The main excavation area was located to the west of the original location of B22-028-SB. The south excavation is located on the Parcel B22, Phase 1 property area that was previously developed and is not relevant for this evaluation of Sub-Parcel B22-2. The three excavations were completed in September 2016, and confirmation samples were collected from the edges of the excavations (unless bounded by concrete) to confirm that the material exceeding 50 mg/kg of PCBs was removed. Concrete materials remaining in place at the edges of the PCB excavations will be capped during this Sub-Parcel B22-2 development project. The details of the response activities are provided in the Delineation and Excavation of PCB and DRO Impacted Soil Completion Report dated December 22, 2016, and supplemented by a Comment Response Letter dated February 21, 2017. Both the Completion Report and associated Comment Response Letter are included as electronic attachments. The delineation and post-excavation confirmation sample PCB results are presented in **Table 9**, and the delineation layout and final excavation boundaries are shown on **Figure 8**. The analytical results associated with the B22-028-SB response activities have been incorporated into the risk assessment (as applicable) presented in Section 3.3.

Additionally, several soil borings had visual observations of NAPL and/or elevated concentrations of TPH/Oil & Grease. These included B21-060-SB, B22-033-SB, B22-034-SB, B22-067-SB, B22-071-SB, B22-106-SB, B22-111-SB, B22-116-SB, B22-119-SB (at the PORI Lagoon), B22-144-SB, B22-148-SB, B22-152-SB, and B22-153-SB. Temporary NAPL screening piezometers were installed at B22-033-SB, B22-034-SB, B22-067-SB, B22-071-SB (investigated by the colocated installation of Finishing Mills groundwater piezometer FM-005-PZS), B22-106-SB, B22-111-SB, B22-119-SB (extensive work was conducted under the PORI Lagoon Characterization Investigation discussed in Section 3.2.3), and B22-153-SB to investigate the potential presence



and mobility of NAPL in groundwater at these locations. The soil boring logs and piezometer construction logs from these locations identified with potential NAPL impacts are included within **Appendix B**. NAPL was not detected in the screening piezometers installed at any of the eight listed locations. Borings B22-148-SB and B22-152-SB have previously been addressed via remedial excavations to remove petroleum-impacted material as reported in the Delineation and Excavation of PCB and DRO Impacted Soil Completion Report dated December 22, 2016 (and supplemental Comment Response Letter dated February 21, 2017), included as an electronic attachment. NAPL screening piezometers were not warranted at B22-116-SB or B22-144-SB due to only minor observations of potential NAPL contamination being encountered (limited to the presence of a sheen), as reported in the Parcel B22 Phase II Investigation Report Comment Response Letter dated April 7, 2020. A NAPL screening piezometer was not warranted at B21-060-PZ due to the lack of physical evidence of NAPL in the soil core and lack of subsurface impacts, as reported in the Parcel B21 Phase II Investigation Report dated January 14, 2020.

**Figure 9** provides a summary of the soil borings and groundwater points that were identified by this screening evaluation as locations of potential concern at the Site. The remedial excavation area from the preceding response activities at the PORI Lagoon is also shown on **Figure 9**. The PORI Lagoon is considered to be an area of potential concern. Potentially mobile NAPL was delineated in piezometer B22-119K-PZ on the north side of the lagoon. None of the locations of potential concern are positioned below the footprint of the proposed logistics center building. Sediments removed from the PORI Lagoon were analyzed via the Toxicity Characteristic Leaching Procedure (TCLP) to determine if the material could be disposed of within the on-site Greys Landfill. The material was below the TCLP threshold concentrations and was determined to be non-hazardous. Approximately 800 cubic yards of sediment was removed from the lagoon and transported to Greys Landfill for final disposal.

#### 3.3 HUMAN HEALTH SCREENING LEVEL RISK ASSESSMENT

#### 3.3.1 Analysis Process

A human health Screening Level Risk Assessment (SLRA) has been completed based on the analytical data obtained from the characterization of surface and subsurface soils. This includes the soil data obtained during the preceding Parcel B21 and Parcel B22 Phase II Investigations and PORI Lagoon Characterization Investigation. The supplemental data collected from the B22-028-SB PCB delineation and excavation (including confirmation sample results), referenced above, are also included in the SLRA. Remedial excavations have been completed at B22-028-SB, B22-148-SB, and B22-152-SB as discussed in Section 3.2.4; therefore, the analytical data from these locations have been excluded from the SLRA as appropriate based on the depths of the completed excavations. The samples that were excluded from the SLRA due to excavation are highlighted on the detection summary tables (**Table 1**, **Table 2**, and **Table 9**) and the PAL exceedance figures (**Figure SB1** through **Figure SB4**).



It should be noted that, in accordance with the approved Parcel B22 Logistics Center Grading Plan, processed slag aggregate sourced from the Tradepoint Atlantic property has already been placed on portions of the Site and will be used as the primary fill material and pavement subbase for this project; therefore, regardless of the findings of the Composite Worker baseline SLRA, Sub-Parcel B22-2 will be subject to surface engineering controls (i.e., capping) unless separate approvals are received from the MDE following appropriate laboratory testing of the slag aggregate. The SLRA was conducted to further evaluate the existing soil conditions in support of the design of any additional necessary response measures.

The SLRA included the following evaluation process:

**Identification of Exposure Units (EUs):** The Composite Worker SLRA was evaluated using a single site-wide EU with an area of 45.0 acres. The Construction Worker SLRA was evaluated using the same EU. The same soil datasets were used for the evaluation of the Composite and Construction Worker EUs.

**Identification of Constituents of Potential Concern (COPCs):** For the project-specific SLRA, compounds that were present at concentrations at or above the USEPA RSLs set at a target cancer risk of 1E-6 or target non-cancer Hazard Quotient (HQ) of 0.1 were identified as COPCs to be included in the SLRA. A COPC screening analysis is provided in **Table 10** to identify all compounds above the relevant screening levels.

All aroclor mixtures (e.g., Aroclor 1242, Aroclor 1260) are taken into account for the reported concentrations of total PCBs. The total PCBs concentrations are used to evaluate the carcinogenic risk associated with PCBs. Aroclor 1254, which is included in the total PCBs summation for the carcinogenic risk estimate, is also evaluated separately for systemic toxicity (i.e., non-cancer hazard).

If the detection frequency of an analyte is less than 5% in a dataset with a minimum of 20 samples, the COPC can be eliminated from the risk assessment assuming the detections are not extremely high (based on agency discretion). A single detection that is extremely high could require delineation rather than elimination. The results for trichloroethene were eliminated from the risk assessment because this compound was infrequently detected in the dataset for Sub-Parcel B22-2. Trichloroethene (3.8%) was only detected in six samples analyzed for this compound out of a total of 159 samples with a maximum concentration of 4.3 mg/kg detected in B22-112-SB-4.

**Exposure Point Concentrations (EPCs):** The COPC soil datasets for the site-wide EU were divided into surface (0 to 1 foot), subsurface (>1 foot), and pooled depths for estimation of potential EPCs. Thus, there are three soil datasets associated with the site-wide EU. A statistical analysis was performed for each COPC dataset using the ProUCL software (version 5.0) developed by the USEPA to determine representative reasonable



maximum exposure (RME) values for the EPC for each constituent. The RME value is typically the 95% Upper Confidence Limit (UCL) of the mean. For lead, the arithmetic mean for each depth was calculated for comparison to the Adult Lead Model (ALM)-based values, and any individual results exceeding 10,000 mg/kg would be delineated (if applicable). For PCBs, all results equaling or exceeding 50 mg/kg were previously delineated and excavated as reported above.

**Risk Ratios:** The surface soil EPCs, subsurface soil EPCs, and pooled soil EPCs were compared to the USEPA RSLs for the Composite Worker and to site-specific Soil Screening Levels (SSLs) for the Construction Worker based on equations derived in the USEPA Supplemental Guidance for Developing Soil Screening Levels for Superfund Sites (OSWER 9355.4-24, December 2002). Risk ratios were calculated with a cancer risk of 1E-6 and a non-cancer HQ of 1. The risk ratios for the carcinogens were summed to develop a screening level estimate of the baseline cumulative cancer risk. The risk ratios for the non-carcinogens were segregated and summed by target organ to develop a screening level estimate of the baseline cumulative non-cancer Hazard Index (HI).

For the Construction Worker, site-specific risk-based evaluations were completed for a range of potential exposure frequencies to determine the maximum allowable exposure frequency for the site-wide EU that would result in risk ratios equivalent to a cumulative cancer risk of 1E-5 or HI of 1 for the individual target organs. This analysis indicated that the allowable exposure frequency before additional worker protections or more detailed job safety evaluations might be needed is 25 days.

There is no potential for direct human exposure to groundwater for a Composite Worker since groundwater is not used on the Tradepoint Atlantic property (and is not proposed to be utilized). In the event that construction/excavation leads to a potential Construction Worker exposure to groundwater during development, health and safety plans and management procedures shall be followed to limit exposure risk.

Assessment of Lead: For lead, the arithmetic mean concentrations for surface soils, subsurface soils, and pooled soils for the site-wide EU were compared to the applicable RSL (800 mg/kg) as an initial screening. If the mean concentrations for the EU were below the applicable RSL, the EU was identified as requiring no further action for lead. If a mean concentration exceeded the RSL, the mean values were compared to calculated ALM values (ALM Version dated 6/21/2009 updated with the 5/17/2017 OLEM Directive) with inputs of 1.8 for the geometric standard deviation and a blood baseline lead level of 0.6 ug/dL. The ALM calculation generates a soil lead concentration of 2,518 mg/kg, which is the most conservative (i.e., lowest) concentration which would yield a probability of 5% of a blood lead concentration of 10 ug/dL. If the arithmetic mean concentrations for the EU were below 2,518 mg/kg, the EU was identified as requiring no further action for lead.



The lead averages and ALM screening levels are presented for surface, subsurface, and pooled soils in **Table 11**.

**Assessment of TPH/Oil & Grease:** EPCs were not calculated for TPH/Oil & Grease. Instead, the individual results were compared to the PAL set to a HO of 1 (6,200 mg/kg). Two soil samples in Parcel B22 exceeded the PAL for TPH-DRO: B22-148-SB-6 (6,670 mg/kg) and B22-152-SB-6 (6,610 mg/kg). The impacts at both locations have previously been excavated. One soil sample in Parcel B21 exceeded the PAL for Oil & Grease: B21-060-SB-1 (12,400 J mg/kg). As noted previously, the soil samples collected in Parcel B22 were not analyzed for Oil & Grease per the Work Plan requirements. During the PORI Lagoon Characterization Investigation, several additional exceedances of the TPH/Oil & Grease PAL were identified within and immediately surrounding the lagoon as shown on Figure 7a and Figure 7b. Potential evidence of NAPL was also observed at several soil boring locations in Parcel B22. These findings are further discussed in Section 3.2.3 and Section 3.2.4. The soil borings with physical evidence of NAPL or elevated TPH/Oil & Grease concentrations are plotted with respect to the proposed development plan (including utilities) on **Figure 9**. The PORI Lagoon is also highlighted on the figure. Contingency measures to address the potential presence of NAPL which could be encountered during construction are addressed in subsequent sections of this RADWP.

**Risk Characterization Approach:** Generally, if the baseline risk ratio for each non-carcinogenic COPC or cumulative target organ does not exceed 1 (with the exception of lead), and the sum of the risk ratios for the carcinogenic COPCs does not exceed a cumulative cancer risk of 1E-5, then a no further action determination will be recommended. If the baseline estimate of cumulative cancer risk exceeds 1E-5 but is less than or equal to 1E-4, then capping of the EU will be considered to be an acceptable remedy for the Composite Worker. For the Construction Worker, cumulative cancer risks exceeding 1E-5, but less than or equal to 1E-4, will be mitigated via site-specific health and safety requirements. The efficacy of capping for elevated non-cancer hazard will be evaluated in terms of the magnitude of exceedance and other factors such as bioavailability.

It should be noted that processed slag aggregate sourced from the Tradepoint Atlantic property will be used as the primary fill material and pavement subbase for this project; therefore, regardless of the findings of the Composite Worker baseline assessment, Sub-Parcel B22-2 will be subject to surface engineering controls (i.e., capping) unless separate approvals are received from the MDE following appropriate laboratory testing of the slag aggregate material. The goal of the SLRA is therefore to determine whether additional response actions beyond capping may be needed due to current conditions at the Site. Processed slag aggregate has already been placed in the vicinity of the proposed logistics center building in accordance with the approved Parcel B22 Logistics Center Grading Plan (Revision 0 dated March 31, 2020).



The USEPA's acceptable risk range is between 1E-6 and 1E-4. If the sum of the risk ratios for carcinogens exceeds a cumulative cancer risk of 1E-4, further analysis of site conditions will be required including the consideration of toxicity reduction in any proposal for a remedy. The magnitude of any non-carcinogen HI exceedances and bioavailability of the COPC will also dictate further analysis of site conditions including consideration of toxicity reduction in any proposal for a remedy. For lead, if the ALM results indicate that the mean concentrations would present a 5% to 10% probability of a blood concentration of 10 ug/dL for the EU, then capping of the EU would be an acceptable presumptive remedy. The mean soil lead concentrations corresponding to ALM probabilities of 5% and 10% are 2,518 mg/kg and 3,216 mg/kg, respectively. If the ALM indicates that the mean concentrations would present a >10% probability of a blood concentration of 10 ug/dL for the EU, further analysis of site conditions including toxicity reduction will be completed such that the probability would be reduced to less than 10% after toxicity reduction, but before capping.

#### 3.3.2 Sub-Parcel B22-2 SLRA Results and Risk Characterization

Soil data were divided into three datasets (surface, subsurface, and pooled) for Sub-Parcel B22-2 to evaluate potential exposure scenarios. Due to the grading activities including cut and fill which will be implemented during development at the Site, each of these potential exposure scenarios is relevant for both the Composite and Construction Worker.

EPCs were calculated for each soil dataset (i.e., surface, subsurface, and pooled soils) in the site-wide EU. ProUCL output tables (with computed UCLs) derived from the data for each COPC in soils are provided as electronic attachments, with computations presented and EPCs calculated for COPCs within each of the datasets. The ProUCL input tables are also included as electronic attachments. The results were evaluated to identify any samples that may require additional assessment or special management based on the risk characterization approach. The calculated EPCs for the surface, subsurface, and pooled exposure scenarios are provided in **Table 12**.

As indicated above, the EPCs for lead are the average (i.e., arithmetic mean) values for each dataset. A lead evaluation spreadsheet, providing the computations to determine lead averages for each dataset, is also included as an electronic attachment. The average lead concentrations are presented for each dataset in **Table 11**, which indicates that neither surface, subsurface, nor pooled soils exceeded an average lead value of 800 mg/kg. The screening criterion for lead was set at an arithmetic mean of 800 mg/kg based on the RSL, with a secondary limit of 2,518 mg/kg based on the May 2017 updated ALM developed by the USEPA (corresponding to a 5% probability of a blood lead level of 10 ug/dL). There were no samples with lead detections above 10,000 mg/kg.

One soil sample (B22-028-SB-1) exceeded the PCB excavation criterion of 50 mg/kg. The impacts at this location were subsequently delineated and excavated. Confirmation samples were collected from the edges of the excavations (unless bounded by concrete) to confirm that the material



exceeding 50 mg/kg of total PCBs was removed. Concrete materials remaining in place at the edges of the PCB excavations will be capped during this Sub-Parcel B22-2 development project. The details of the response activities are provided in the Delineation and Excavation of PCB and DRO Impacted Soil Completion Report dated December 22, 2016 (and supplemental Comment Response Letter dated February 21, 2017). The supplemental data collected during the PCB delineation and subsequent confirmation sampling are included in this project-specific SLRA. Samples that were excavated have been excluded from the SLRA as appropriate based on the depths of the completed excavations.

It should be noted the SLRA was completed prior to the implementation of the remedial excavation at the PORI Lagoon (completed in December 2020). Therefore, the SLRA likely overestimates the potential risks to workers, as samples collected from within the PORI Lagoon were included in this risk evaluation. The PORI Lagoon's impacted material contained the highest PAH concentrations recorded on the Site. Impacted material from within the PORI Lagoon was removed from the Site and disposed of in Greys Landfill prior to the start of construction. This remedial excavation likely significantly reduced the risk of exposure to impacted materials in the lagoon for workers at the site. Material removal within the PORI Lagoon was detailed in the PORI Lagoon Excavation Completion Report (included as an electronic attachment).

#### **Composite Worker Assessment:**

Risk ratios for the estimates of potential EPCs for the Composite Worker baseline scenario prior to the placement of slag aggregate at the Site are shown in **Table 13** (surface), **Table 14** (subsurface), and **Table 15** (pooled). The results are summarized as follows:

Worker Scenario	Exposure Unit	Medium	Hazard Index (>1)	Total Cancer Risk
		Surface Soil	none	1E-5
Composite Worker	Site-Wide EU (45.0 acres)	Subsurface Soil	face Soil Dermal = 2	2E-5
	(45.0 de1e3)	Pooled Soil	none	2E-5

Based on the risk ratios for Sub-Parcel B22-2, environmental capping (100% of the Site) is an acceptable remedy to be protective of future Composite Workers for the surface, subsurface, and pooled exposure scenarios. Based on the surface soil results, the carcinogenic risk estimate was equal to the acceptable risk level of 1E-5 and none of the non-cancer HI values exceeded 1. However, the subsurface carcinogenic risk estimate (and pooled soil estimate) exceeded 1E-5, and the dermal system HI value exceeded 1. Given these exceedances and based on the proposed placement of slag aggregate at the Site, capping and institutional controls (to maintain the integrity of the cap) are suitable measures for the protection of the future Composite Worker. The proposed capping remedy will provide adequate protection from on-site media exceeding the acceptable risk



thresholds. The capping remedy will additionally be protective of slag aggregate which will be used as the primary fill material and pavement subbase at the Site.

#### **Construction Worker Assessment:**

Intrusive activities which could result in potential Construction Worker exposures are expected to be limited primarily to utility installation tasks performed by specific work crews. Construction Worker risks were evaluated for several different exposure scenarios to determine the maximum exposure frequency for the site-wide EU that would result in risk ratios equivalent to a cumulative cancer risk of 1E-5 or HI of 1 for any individual target organ. Risk ratios for the Construction Worker scenario using the selected duration (25 days) are shown in **Table 16** (surface), **Table 17** (subsurface), and **Table 18** (pooled). The variables entered for calculation of the site-specific Construction Worker SSLs (EU area, input assumptions, and exposure frequency) are indicated as notes on the tables. The spreadsheet used for computation of the site-specific Construction Worker SSLs is included in **Appendix C**. The results are summarized as follows:

Worker Scenario	Exposure Unit	Medium	Hazard Index (>1)	Total Cancer Risk
	Site-Wide EU	Surface Soil	none	4E-7
Construction Worker	(45.0 acres)	Subsurface Soil	none	2E-6
WORKE	(25 exposure days)	Pooled Soil	none	1E-6

Using the selected exposure duration for the site-wide EU (25 days), the carcinogenic risks were all less than 1E-5, and none of the non-carcinogens caused a cumulative HI to exceed 1 for any target organ system. These findings are below the acceptable limits for no further action established by the agencies. This evaluation indicates that additional site-specific health and safety requirements (beyond standard Level D protection) would be required only if the allowable exposure duration were to be exceeded for an individual worker.

Certain activities at the Site have the potential to exceed the allowable duration, and Construction Worker risks will be mitigated via site-specific health and safety requirements. Upgraded Personal Protective Equipment (PPE) beyond standard Level D protection will be used for the entire scope of intrusive work covered by this RADWP as a protective measure to ensure that there are no unacceptable exposures for Construction Workers during project implementation. The Modified Level D PPE requirements which will be applied immediately and throughout this project, including specific PPE details, planning, tracking/supervision, enforcement, and documentation, are outlined in the PPE Standard Operational Procedure (SOP) provided as **Appendix D**.

Institutional controls will be required to be established for the protection of future Construction Workers in the event of any future long-term construction projects which could include intrusive



activities. The anticipated institutional controls, including notification requirements, health and safety requirements, and materials management requirements, are specified in Section 5.4.

# 3.3.3 Evaluation of Comprehensive Environmental Response, Compensation, and Liability Act Criteria

Results from the SLRA indicate that a site-wide remedy of capping with institutional controls will be acceptable to mitigate potential current and future Composite Worker risks resulting from onsite soil conditions. Site-specific health and safety controls will be implemented to mitigate Construction Worker risks within the sub-parcel. This includes using modified Level D PPE. The modified Level D PPE requirements will be implemented throughout the project duration in accordance with the PPE SOP provided as **Appendix D**. Institutional controls will also be required to be established for the protection of future Construction Workers in the event of any future long-term construction projects which could include intrusive activities.

The proposed VCP capping remedy with institutional controls was evaluated for consistency with the Comprehensive Environmental Response, Compensation, and Liability Act (CERCLA) Threshold Criteria and the Balancing Criteria. The Threshold Criteria assess the overall protection of human health and the environment, as well as achievement of media cleanup objectives and control of sources of releases at the Site. The Balancing Criteria assess long-term effectiveness and permanence; reduction of toxicity, mobility or volume; short-term effectiveness; implementability; cost effectiveness; and community and State acceptance.

#### **Threshold Criteria:**

Protect Human Health and the Environment: The assessment against this criterion evaluates how the remedy, as a whole, protects and maintains protection of human health and the environment. This criterion is satisfied when response actions are complete. The purpose of this remedy is to provide a protective barrier between human site users and impacted materials, and to protect the environment by preventing surface water from contacting potentially impacted materials in place. The capping and institutional control remedy would eliminate risk to current and future industrial workers by preventing exposure to on-site media and areas of the Site where processed slag aggregate has been placed. Groundwater does not present a direct human health hazard since there is no groundwater use on the property. Implementation of the proposed use restrictions will address the residual risk and will also protect future workers by eliminating or controlling potential exposure pathways, thus, reducing potential intake and contact of COPCs by human receptors.

Achieve Media Cleanup Objective: The assessment against this criterion describes how the remedy meets the cleanup objective, which is risk reduction, appropriate for the expected current and reasonably anticipated future land use. The objective is to protect



current/future Composite Workers and Construction Workers from potential exposures to constituents present in slag aggregate and on-site media at levels that may result in risks of adverse health effects. Given the controlled access and use restrictions, the proposed remedy will attain soil and groundwater objectives. The activity use restrictions will eliminate current and future unacceptable exposures to both soil and groundwater.

Control the Source of Releases: In its RCRA Corrective Action proposed remedies, USEPA seeks to eliminate or reduce further releases of hazardous wastes or hazardous constituents that may pose a threat to human health and the environment. Controlling the sources of contamination relates to the ability of the proposed remedy to reduce or eliminate, to the maximum extent practicable, further releases. Sampling results did not indicate localized, discernible source areas associated with the soil and groundwater conditions observed at the Site, with the possible exception of NAPL at select soil boring locations including in the vicinity of the PORI Lagoon (as described in Section 3.2.3 and Section 3.2.4). The control measures included in the proposed remedy, such as Materials Management Plan requirements and groundwater use restrictions, provide a mechanism to control and reduce potential further releases of COPCs. This is achieved by eliminating the potential for groundwater use and requiring proper planning for intrusive activities.

#### **Balancing Criteria:**

Long-Term Reliability and Effectiveness: The assessment against this criterion evaluates the long-term effectiveness of the remedy in maintaining protection of human health and the environment after the response objectives have been met. The primary focus of this criterion is the extent and effectiveness of the controls that may be required to manage the risk posed by slag aggregate, treatment residuals, and/or untreated wastes. The proposed capping remedies have been proven to be effective in the long-term at similar sites with similar conditions. The capping remedy will permanently contain the slag aggregate and other potentially contaminated media in place. In order for the cap to effectively act as a barrier, regular inspections will be required to determine if erosion or cracks have formed that could expose workers to contaminated materials.

Institutional controls will be implemented to protect future Composite and Construction Workers against inadvertent contact with potentially impacted media. The anticipated institutional controls are specified in Section 5.4. The Tenant will be required to sign onto the Environmental Covenant with restriction in the NFA. The proposed remedy will maintain protection of human health and the environment over time by controlling exposures to the hazardous constituents potentially remaining in slag aggregate or existing on-site media. The long-term effectiveness is high, as use restrictions are readily implementable and easily maintained. Given the historical, heavily industrial uses of the Site and the surrounding area, including the presence of landfills, land and groundwater use restrictions are expected to continue in the long term.



**Reduction of Toxicity, Mobility, or Volume of Waste:** The assessment against this criterion evaluates the anticipated performance of specific technologies that a remedial action alternative may employ. The capping remedy will prevent the spread of contaminants in wind-blown dust or stormwater and will prevent infiltration through the unsaturated zone from carrying contaminants to the groundwater. Thus, the mobility of contaminants will be reduced by the capping remedy.

**Short-term Effectiveness:** The assessment against this criterion examines how well the proposed remedy protects human health and the environment during the construction and implementation until response objectives have been met. This criterion also includes an estimate of the time required to achieve protection for either the entire site or individual elements associated with specific site areas or threats. The risks to the Construction Worker during remedy implementation are mitigated by executing the Modified Level D PPE requirements outlined in **Appendix D**. The short-term risk to site workers following these upgraded health and safety measures during implementation of the remedy will be low, leading to a high level of short-term effectiveness for protection of future site users and the environment. Short-term effectiveness in protecting on-site workers and the environment will be achieved through establishing appropriate management, construction, health and safety, and security procedures. Proper water management protocols will be implemented to prevent discharges offsite. Security and fences will be used to maintain controlled access during construction.

**Implementability:** The assessment against this criterion evaluates the technical and administrative feasibility, including the availability of trained and experienced personnel, materials, and equipment. Technical feasibility includes the ability to construct and operate the technology, the reliability of the technology, and the ability to effectively monitor the technology. Administrative feasibility includes the capability of obtaining permits, meeting permit requirements, and coordinating activities of governmental agencies. The proposed capping remedy will use readily available, typically acceptable, and proven technologies.

**Cost Effectiveness:** The assessment against this criterion evaluates the capital costs, annual Operating and Maintenance (O&M) costs, and the net present value (NPV) of this remedy relative to alternatives. The capping remedy remedial costs would be incurred as part of the proposed site development, regardless of the findings of the SLRA or the placement of slag aggregate on the Site.

**State Support** / **Agency Acceptance:** MDE has been involved throughout the Site investigation process. The proposed use restrictions included in the proposed remedy are generally recognized as commonly employed measures for long-term stewardship. Ultimately State/MDE support will be evaluated based on comments received during the public comment period.



Tradepoint Atlantic Sparrows Point

A capping remedy with institutional controls will satisfy the CERCLA Threshold Criteria and the Balancing Criteria and will do so in a manner that ensures reliable implementation and effectiveness. The remedy is cost-effective and consistent with the proposed development plan.



#### 4.0 PROPOSED SITE DEVELOPMENT PLAN

Tradepoint Atlantic is proposing to construct a logistics center on Sub-Parcel B22-2. The proposed development will include permanent improvements on approximately 45.0 acres of land intended for occupancy within Parcel B21 and Parcel B22. The proposed future use of Sub-Parcel B22-2 is Tier 3 – Industrial. The remainder of these parcels will be addressed in separate plans in accordance with the requirements of the ACO that will include RADWPs, if necessary. Narrow areas within the LOD will be utilized to place fill material to tie into the surrounding grade outside of the Sub-Parcel B22-2 (as shown on the attached development plan drawings). The temporary work outside of the boundary of the Site is not intended to be the basis for the issuance of a NFA or a COC, although the scope of construction is covered by this RADWP. The Site (45.0 acres encompassing Sub-Parcel B22-2) will be fully capped by surface engineering controls.

Certain compounds are present in the soils located near the surface and in the subsurface at concentrations in excess of the PALs. Therefore, soil is considered a potential media of concern. Potential risks to future adult workers associated with impacts to soil and groundwater exceeding the PALs will be addressed through a remedy consisting of surface engineering controls (capping of the entire area) and institutional controls (deed restrictions). The development plan provides for a containment remedy and institutional controls that will mitigate future adult workers from contacting impacted soil at the Site. In addition, Tradepoint Atlantic has proposed the use of processed slag aggregate as the primary fill material and pavement subbase at the Site. The placement of materials other than approved clean fill, including slag aggregate, requires the installation of surface engineering controls regardless of the existing soil conditions.

Future Construction Workers may contact impacted surface and/or subsurface soil during earth movement activities associated with construction activities. The findings of the Construction Worker SLRA using the selected exposure frequency for the site-wide EU (25 days) indicated the estimate of Construction Worker cancer risk was less than 1E-5 and no HI values above 1 were identified for any target organ system (the acceptable thresholds for no further action). This evaluation indicates that site-specific health and safety protocols or further action would be required only if this duration were exceeded.

Certain activities at the Site have the potential to exceed the allowable duration, and Construction Worker risks will be mitigated via site-specific health and safety requirements. Upgraded PPE beyond standard Level D protection will be used in conjunction with the property-wide Health and Safety Plan (HASP) for the entire scope of intrusive work covered by this RADWP as a protective measure to ensure that there are no unacceptable exposures for Construction Workers during project implementation. The Modified Level D PPE requirements which will be applied throughout this project, including specific PPE details, planning, tracking/supervision, enforcement, and documentation, are outlined in the PPE SOP provided as **Appendix D**.



A restriction prohibiting the use of groundwater for any purpose at the Site will be included as an institutional control in the NFA and COC issued by the MDE, and a deed restriction prohibiting the use of groundwater will be filed. The groundwater use restriction will protect future Composite Workers from potential direct exposures. Proper water management is required to prevent unacceptable discharges or risks to Construction Workers during development. Work practices and health and safety plans governing groundwater encountered during excavation activities will provide protection for Construction Workers involved with development at the Site.

The development plan for the Site is shown on **Figure 2** and **Figure 3**, and the detailed development drawings (provided by Bohler Engineering) are included as **Appendix E**. The process of constructing the proposed logistics center will involve the tasks listed below. Documentation of the outlined tasks and procedures will be provided in a Sub-Parcel B22-2 Development Completion Report.

#### 4.1 RESPONSE PHASE – GROUNDWATER NETWORK

Multiple temporary piezometers were located within the project LOD, but all of the temporary piezometers completed under the Finishing Mills Groundwater Phase II Investigation (**Figure 6**) have been properly abandoned. Additionally, several temporary piezometers installed during the prior PORI Lagoon Characterization Investigation (**Figure 7c**) have also been properly abandoned. A limited scope of additional investigation work was recently completed in the vicinity of the PORI Lagoon, the findings of which were provided in the PORI Lagoon CMS Report (included as an electronic attachment). Each piezometer installed for the supplemental investigation has also been abandoned. All abandonments were completed in accordance with COMAR 26.04.04.34 through 36. Records of all abandonments (including abandonment forms, if available) will be included in the Development Completion Report. No permanent monitoring wells are presently located on the Site, and no well abandonments are proposed under this development project.

As noted in the PORI Lagoon Characterization Report and the PORI Lagoon CMS Report, a NAPL recovery well shall be installed at the former location of B22-119K-PZ. Based on the limited accumulation of NAPL at this location, a passive recovery method such as an absorbent downwell sock will be used. As presented in the CMS Report, additional downgradient monitoring wells will be installed between the PORI Lagoon and the TMC, outside of the Sub-Parcel B22-2 development area. The proposed sampling and reporting schedule for downgradient groundwater monitoring (following the completion of construction) is detailed in the CMS Report.

#### 4.2 DEVELOPMENT PHASE

#### 4.2.1 Erosion and Sediment Control Installation

Installation of erosion and sediment controls will be completed in accordance with the requirements of the 2011 Maryland Standards and Specifications for Soil Erosion and Sediment



Control prior to construction at the Site. Any soils which are disturbed during the installation of erosion and sediment controls will be replaced on-site below the cap.

#### 4.2.2 Grading and Site Preparation

As indicated on the development plans in **Appendix E**, grading activities including both cut and fill will occur within the Sub-Parcel B22-2 boundary. Any material that is not suitable for compaction will be excavated and replaced with subbase material, although it is not anticipated that poor soils will be encountered. Borrow materials will be obtained from MDE-approved sources and will be documented prior to transport to the Site. Processed slag aggregate sourced from the Tradepoint Atlantic property or other materials approved by the MDE for industrial use will be used as fill. The placement of materials other than approved clean fill will necessitate that the Site will be subject to surface engineering controls (i.e., capping). Fill sources shall be free of organic material, frozen material, or other deleterious material. In the case that there is excess material (not anticipated), the spoils will be stockpiled at a suitable location in accordance with the Materials Management Plan (MMP) for the Sparrows Point Facility (Papadopulos & Associates, et al., June 17, 2015). This work will be coordinated with MDE accordingly. No excess material will leave the 3,100-acre property without prior approval from MDE.

#### 4.2.3 Installation of Structures and Underground Utilities

The logistics center, parking lot, utilities and other infrastructure associated with the development of Sub-Parcel B22-2 will be installed as shown on the drawings in **Appendix E**. Soils relocated or removed during construction may be replaced on-site below the cap, but soil removed from utility trenches cannot be used as fill within the utility trenches unless such materials are approved for this use by the VCP. Additional protocols for the installation of utilities at the Site are provided in Section 5.1.2. Any water removed will be sampled (if necessary) as described in Section 5.2 and (if acceptable) sent to the on-site HCWWTP via the TMC.

#### 4.2.4 Floor Slabs and Paving

Much of the Site will be covered with paving or floor slabs as indicated in the development plans provided in **Appendix E**. The paved areas will receive a layer of subbase material which will consist of compacted aggregate base, which may include processed slag aggregate sourced from the Tradepoint Atlantic property. The placement of processed slag aggregate or materials other than MDE-approved clean fill will necessitate that the Site will be subject to surface engineering controls (i.e., capping).

The required minimum thicknesses of all site-wide pavement sections which will serve as surface engineering controls are shown in the minimum capping section details provided in **Appendix F**. According to the development plans, all paved areas at the Site will be installed with a minimum



of 4 inches of compacted aggregate base and a minimum of 4 inches of overlying pavement surface (asphalt or concrete), which meet these required minimum thicknesses.

#### 4.2.5 Landscaping Caps

All areas outside of the hardscapes (concrete and asphalt) shown on the development plans (**Appendix E**) will be covered by landscaped caps. The required minimum thicknesses of all sitewide landscaping sections which will serve as surface engineering controls are shown in the minimum capping section details provided in **Appendix F**. According to the development plans, all landscaped areas at the Site will be installed with a minimum of 6 inches of clean topsoil overlying 18 inches of clean fill, with an underlying geotextile marker fabric between the clean fill and the existing underlying material. The proposed landscape sections for the Site meet the minimum capping requirements.

#### 4.2.6 Stormwater Management

The proposed stormwater utility layout for the Site is provided on the development plan drawings in **Appendix E**. New stormwater infrastructure will be installed throughout the Site and will tie into existing stormwater drain infrastructure which discharges to the TMC.

Tradepoint Atlantic is working with the MDE Industrial & General Permits Division to renew the property-wide NPDES permit. The stormwater management systems for each parcel are reviewed and approved by Baltimore County for each individual development project.



#### **5.0 DEVELOPMENT IMPLEMENTATION PROTOCOLS**

#### 5.1 DEVELOPMENT PHASE

This plan presents protocols for the handling of soils and fill materials in association with the development of Sub-Parcel B22-2. In particular, this plan highlights the minimum standards for construction practices and managing potentially contaminated materials to reduce potential risks to workers and the environment.

Several exceedances of the PALs were identified in soil samples across the Site. The PALs are set based on USEPA's RSLs for industrial soils, or other direct guidance from the MDE. Because PAL exceedances can present potential risks to human health and the environment at certain concentrations, this plan presents material management and other protocols to be followed during the work to adequately mitigate potential risks from such materials remaining on-site during the development phase. No soils contaminated with lead in excess of 10,000 mg/kg have been identified in Sub-Parcel B22-2. There was one soil sample within Sub-Parcel B22-2 with an elevated concentration of total PCBs in excess of 50 mg/kg (B22-028-SB-1 with 74.4 mg/kg); however, the impacts at this location have been addressed via a remedial excavation. No additional response actions are proposed with respect to PCBs at the Site.

There were multiple locations within, or in close proximity to, the proposed development LOD with soil exceedances of the TPH/Oil & Grease PAL (6,200 mg/kg) and/or evidence of NAPL in the soil cores (discussed in Section 3.2.3 and Section 3.2.4). These borings are pictured with the development plan on **Figure 9** and should be considered with respect to utility alignments and inverts prior to trenching in these areas. The soil boring observation logs from these locations are provided for reference in **Appendix B**.

Following completion of the SLRA, the findings of the Construction Worker evaluation using the selected exposure frequency for the site-wide EU (25 days) indicated the estimate of Construction Worker cancer risk was less than 1E-5 and no HI values exceeded 1 for any target organ system (the acceptable thresholds for no further action). Certain activities at the Site have the potential to exceed the allowable duration, and Construction Worker risks will be mitigated via site-specific health and safety requirements. Upgraded PPE beyond standard Level D protection will be used in conjunction with the HASP for the entire scope of intrusive work covered by this RADWP as a protective measure to ensure that there are no unacceptable exposures for Construction Workers during project implementation. The Modified Level D PPE requirements which will be applied throughout this project, including specific PPE details, planning, tracking/supervision, enforcement, and documentation, are outlined in the PPE SOP provided as **Appendix D**.

Based on the characterization of soils and the associated SLRA findings, surface engineering controls are an acceptable remedy at the Site to be protective of future adult Composite Workers



who could potentially contact soil at the Site. In addition, Tradepoint Atlantic has proposed the use of processed slag aggregate as the primary fill material and pavement subbase at the Site. The placement of materials other than approved clean fill, including slag aggregate, requires the installation of surface engineering controls (i.e., capping) regardless of the existing soil conditions. The proposed capping sections will meet the required minimum thicknesses for surface engineering controls, which are provided in **Appendix F**.

#### 5.1.1 Erosion/Sediment Control

Erosion and sediment controls will be installed prior to commencing work in accordance with the 2011 Maryland Standards and Specifications for Soil Erosion and Sediment Control. The erosion and sediment controls will be approved by the MDE. In addition, the following measures will be taken to prevent contaminated soil from exiting the Site:

- Stabilized construction entrance will be placed at site entrance.
- A dry street sweeper will be used as necessary on adjacent roads, and the swept dust will be collected and properly managed.
- Accumulated sediment removed from silt fence, and sediment traps if applicable, shall be periodically removed and returned to the Site.

#### 5.1.2 Soil Excavation and Utility Trenching

A pre-excavation meeting shall be held to address proper operating procedures for working on-site and monitoring excavations and utility trenching in potentially contaminated material. This meeting shall include the construction manager and the Environmental Professional (EP) providing oversight on the project. During the meeting, the construction manager and the EP shall review the proposed excavation/trenching locations and any associated utility inverts. The construction manager will be responsible for conveying all relevant information regarding excavation/grading and/or utility work to the workers who will be involved with these activities. The HASP and PPE SOP for the project shall be reviewed and discussed.

The Utility Excavation NAPL Contingency Plan (discussed below) must also be reviewed during the pre-excavation meeting. There were multiple borings with potential evidence of NAPL and/or elevated analytical detections of TPH/Oil & Grease identified during the previous investigations within, or in close proximity to, the development LOD (see **Figure 9** and **Appendix B**). Soil screening will be especially important during any excavation of existing soil in these areas.

The EP will provide oversight of soil excavation/trenching activities as described in Section 5.6. Soil excavation/trenching will occur during various phases of construction. In general, and based on the existing sampling information, all excavated materials are expected to be suitable for replacement on the Site. However, the EP will monitor the soil excavation activities for signs of significantly contaminated material which may not be suitable for reuse (as described below). The



EP will also be responsible for monitoring organic vapor concentrations in the worker breathing zone within utility trenches and excavations to determine whether any increased level of health and safety protection is required.

To the extent practical, all excavation activities should be conducted in a manner to minimize double or extra handling of materials. Any stockpiles shall be kept within the Site footprint, and in a location that is not subjected to concentrated stormwater runoff. Stockpiles shall be managed as necessary to prevent the erosion and off-site migration of stockpiled materials, and in accordance with the applicable provisions of the 2011 Maryland Standards and Specifications for Soil Erosion and Sediment Control. Soil designated for replacement on-site which does not otherwise exhibit evidence of contamination (as determined by the EP) may be managed in large stockpiles (no size restriction) as long as they remain within the erosion and sediment controls.

All utility trenches will be backfilled with bedding and backfill materials approved by the MDE for industrial use. A general utility cross section is provided as **Appendix G**. Additional preventative measures will be required if evidence of petroleum contamination is encountered, to prevent the discharge to, or migration of, petroleum product along a utility conduit. Contingency measures have been developed to ensure that utilities will be constructed in a manner that will prevent the migration of any encountered NAPL, and that excavated material will be properly managed. The Utility Excavation NAPL Contingency Plan (**Appendix H**) provides protocols to be followed if NAPL is encountered during the construction activities. Preventative measures to inhibit the spread of petroleum product will be conducted in accordance with this plan.

The EP will monitor all soil excavation and utility trenching activities for signs of potential contamination. In particular, soils will be monitored with a hand-held PID for potential VOCs and will also be visually inspected for the presence of staining, petroleum waste materials, or other indications of significant contamination. If screening of excavated materials by the EP indicates the presence of conditions of potential concern (i.e., sustained PID readings greater than 10 ppm, visual staining, unsuitable waste materials, etc.), such materials shall be segregated for additional sampling and special management.

Excavated material exhibiting evidence of significant contamination shall be placed in stockpiles (not to exceed 500 cubic yards) on polyethylene sheeting and covered with polyethylene sheeting to minimize potential exposures and erosion when not in use. Materials stockpiled due to evidence of contamination will be sampled in accordance with waste disposal requirements and transported to an appropriate permitted disposal facility. Plans for analysis of segregated soils for any use other than disposal must be submitted to the MDE for approval.

Excavated material that is visibly impacted by NAPL will be segregated and managed in accordance with the requirements specified in the Utility Excavation NAPL Contingency Plan. Excavated material with indications of possible NAPL contamination will also be containerized or placed in a stockpile (not to exceed 500 cubic yards) on polyethylene sheeting and covered with



polyethylene sheeting until the material can be analyzed for TPH/Oil & Grease and PCBs (total) to characterize the material for appropriate disposal. The MDE will be notified if such materials are encountered during excavation or utility trenching activities.

#### 5.1.3 Soil Sampling and Disposal

Excavated materials that are determined by the EP to warrant sampling and analysis because of elevated PID readings or other indications of potential contamination shall be sampled and analyzed to determine how the materials should be managed. If excavated and stockpiled, such materials should be covered with a polyethylene tarp to minimize potential exposures and erosion. All stockpiled soil may be considered for use as fill at this Site or on other areas of the property depending on the analytical results. A sampling Work Plan including a description of the material, estimated volume, and sampling parameters will be submitted to the MDE for approval. The resulting analytical data will be submitted to the MDE to determine the suitability of the material for reuse. If the MDE determines that the materials are unsuitable for reuse, the materials will be sampled to determine if they are classified as hazardous waste.

Soil material that is determined to be a hazardous waste shall be shipped off-site in accordance with applicable regulations to an appropriate and permitted RCRA disposal facility. Soil material may be taken to an appropriate non-hazardous landfill (including Greys Landfill) for proper disposal if the concentrations of excavated sampled materials indicate that the materials are not hazardous, but still are not suitable for reuse. The quantities of all materials that require disposal, if any, will be recorded and identified in the Development Completion Report.

#### 5.1.4 **Fill**

Processed slag aggregate sourced from the Tradepoint Atlantic property will be used as the primary fill material for this project. The placement of processed slag aggregate or materials other than approved clean fill will necessitate that the Site will be subject to surface engineering controls (i.e., capping). Soil excavated on the sub-parcel has been determined to be suitable for re-use at the Site below the surface engineering controls, unless such materials are determined by the EP/MDE to be unsuitable for use as outlined in Section 5.1.2 and Section 5.1.3.

All over-excavated utility trenches will be backfilled with bedding and backfill approved by the MDE for industrial use. Soil removed from utility trenches cannot be used as fill within the utility trenches unless such materials are approved for this use by the VCP. As with structural fill, processed slag aggregate and other materials approved for industrial use can be used as backfill in utility trenches if the area will be covered by a VCP cap. Any utility backfill which will extend into the cap (i.e., top 2 feet of backfill in landscaped areas) must meet the VCP clean fill requirements, and a geotextile marker fabric will be placed between the VCP clean fill and any underlying material. A general utility detail drawing is provided as **Appendix G**. Materials placed in areas outside of the Site boundary (i.e., materials placed within the LOD at the edges of the Site



to tie into the surrounding grade) must meet the VCP clean fill requirements or be otherwise approved by the MDE prior to placement. Material imported to the Site will be screened according to MDE guidance for suitability.

#### 5.1.5 **Dust Control**

General construction operations, including soil excavation and transport, and trenching for utilities will be performed at the Site. These activities are anticipated to be performed in areas of soil impacted with COPCs. Best management practices should be undertaken at the Sparrows Point property as a whole to prevent the generation of dust which could impact other areas of the property outside of the immediate work zone. To limit worker exposure to contaminants borne on dust and windblown particulates, dust monitoring will be performed in the immediate work zone and at the upwind and downwind perimeter of the Site, and dust control measures will be implemented if warranted based on the monitoring results. The action level proposed for the purpose of determining the need for dust suppression techniques (e.g. watering and/or misting) during the development activities at the Site will be 3.0 mg/m³. The lowest of the site-specific dust action levels, OSHA PELs, and ACGIH TLV was selected as the proposed action level.

The EP will be responsible for the dust monitoring program. Air monitoring will be performed using Met One Instruments, Inc. E-Sampler dust monitors or equivalent real-time air monitoring devices. The EP will set-up dust monitoring equipment at the outset of ground intrusive work or other dust-generating activities, and continuous dust monitoring will be performed during this work. In addition to work area monitoring, a dust monitor will be placed at selected perimeter locations that will correspond to the upwind and downwind boundaries based on the prevailing wind direction predicted for that day. The prevailing wind direction will be assessed during the day, and the positions of the perimeter monitors will be adjusted if there is a substantial shift in the prevailing wind direction.

Once all dust-generating activities are complete (which may occur at a later stage of the project once ground intrusive work has been completed or after the Site has been capped), the dust monitoring program may be discontinued. If additional dust-generating activities commence, additional dust monitoring activities will be performed.

If sustained dust concentrations exceed the action level (3.0 mg/m³) at any of the monitoring locations as a result of conditions occurring at the Site, operations will be stopped temporarily until dust suppression can be implemented. Operations may be resumed once monitoring indicates that dust concentrations are below the action level. The background dust concentration will be utilized to evaluate whether Site activities are the source of the action level exceedance. The background dust concentration will be based on measurements over a minimum of a 1-hour period at the upwind Site boundary. The upwind data will be used to calculate a time weighted average background dust concentration. As noted above, the locations of the perimeter dust monitors may be adjusted periodically if there is a substantial shift in the prevailing wind direction.



As applicable, air monitoring will be conducted during development implementation activities to assess levels of exposure to Site workers, establish that the work zone designations are valid, and verify that respiratory protection being worn by personnel, if needed, is adequate. Concurrent with the work zone air monitoring, perimeter air monitoring will also be performed at the upwind and downwind Site boundaries to ensure contaminants are not migrating off-site. The concentration measured at the downwind perimeter shall not exceed the action level of 3.0 mg/m³, unless caused by background dust from upwind of the Site. If exceedances of the action level are identified downwind for more than five minutes, the background dust concentration shall be evaluated to determine whether the action level exceedances are attributable to Site conditions. If on-site activities are the source of the exceedances, dust control measures and additional monitoring will be implemented. The dust suppression measures may include wetting or misting using a hose connected to a water supply or a water truck stationed at the Site.

Dust control measures will be implemented as described above to address dust generated as a result of construction activities conducted at the Site. However, based on the nature of the area and/or ongoing activities surrounding the Site, it is possible that windblown particulates may come from surrounding areas. As discussed above, the dust concentration in the upwind portion of the Site will be considered when monitoring dust levels in the work area. A pre-construction meeting will be held to discuss the potential of windblown particulates from other activities impacting the air monitoring required for this RADWP. Site contact information will be provided to address the possibility of upwind dust impacts. If sustained dust is observed above the action level (3.0 mg/m³) and it is believed to originate from off-site (i.e., upwind) sources, this will immediately be reported to the MDE-VCP project team, as well as the MDE Air and Radiation Administration (ARA).

### 5.2 WATER MANAGEMENT

This plan presents the protocols for handling any groundwater or surface water that needs to be removed to facilitate construction of the proposed Sub-Parcel B22-2 development.

# 5.2.1 Groundwater PAL Exceedances

Shallow groundwater samples were collected from a total of 10 locations within and surrounding the Site during the preceding Finishing Mills Groundwater Phase II Investigation, and from eight additional locations during the PORI Lagoon Characterization Investigation. Five of the samples were collected from shallow permanent wells positioned along the border of the TMC, and the remaining samples were collected from shallow temporary groundwater sample collection points (piezometers). Aqueous PAL exceedances among these samples included both inorganics and organic compounds. The aqueous PAL exceedances obtained from the preceding investigations are shown on **Figure GW1** and **Figure 7c**. A limited scope of additional groundwater investigation work was recently completed in the vicinity of the PORI Lagoon. The findings from the supplemental investigation were provided in the PORI Lagoon CMS Report (included as an electronic attachment).



While the concentrations of PAL exceedances are not deemed to be a significant human health hazard for future Composite Workers since there is no on-site groundwater use which could lead to direct exposures, proper water management is required during construction to prevent unacceptable discharges or risks to Construction Workers.

# 5.2.2 **Dewatering**

Dewatering may be necessary during the installation of underground utilities and within excavations/trenches. As shown on **Figure 10**, the shallow groundwater elevations underlying the Site vary from approximately 1 to 10 feet amsl. If dewatering is required during construction, it shall be done in accordance with all local, state, and federal regulations. Water that collects in excavations/trenches due to intrusion of groundwater, stormwater, and/or dust control waters will be transported to the HCWWTP. The water will be treated and discharged in accordance with NPDES Permit No. 90-DP-0064A; I. Special Conditions; A.4; Effluent Limitations and Monitoring Requirements.

Any water that must be removed and sent to the HCWWTP will be pumped or trucked directly to the TMC. Water in the TMC feeds into the HCWWTP where it is treated prior to release into Bear Creek. Any water discharged to the TMC will be pumped through a filter bag or equivalent to remove suspended solids prior to discharge. Dewatering fluids will be evaluated and then tested (if required) pursuant to the protocol submitted within the HCWWTP Constituent Threshold Limits for Dewatering Activities related to Remediation, Development, and Capping Letter dated March 3, 2021. If the groundwater does not meet the constituent threshold limits specified in the protocol, the groundwater will be pre-treated.

Note that additional analyses could be required if warranted based on field observations by the EP. The EP will inspect any water that collects in the excavations/trenches. If the water exhibits indications of significant contamination (sheen, odor, discoloration, presence of product), the water may be sampled and analyzed for some or all of the analyses listed below. In such case, the analyses run will be dependent on the suspected source of contamination and local site conditions.

The results of the analyses will be reviewed by the HCWWTP operator to determine if any wastewater treatment system adjustments are necessary. If the results of the analyses are above the threshold levels listed below, the water will be further evaluated to confirm acceptable treatment at the HCWWTP, or will be evaluated to design an appropriate pre-treatment option. Alternatively, the water may be disposed of at an appropriate off-site facility.

	<u>Analysis</u>	Threshold Levels
•	Total metals by USEPA Method 6020A	1,000 ppm
•	PCBs by USEPA Method 8082	>Non-Detect
•	SVOCs by USEPA Method 8270C	1 ppm



•	VOCs by USEPA Method 8260B	1 ppm
•	Oil & Grease by USEPA Method 1664	200 ppm
•	TPH-DRO by USEPA Method 8015B	200 ppm
•	TPH-GRO by USEPA Method 8015B	200 ppm_

Documentation of any water testing, as well as the selected disposal option, will be reported to the MDE in the Development Completion Report. Any permits or permit modifications related to dewatering will be provided to the agencies as addenda to this RADWP.

## 5.3 HEALTH AND SAFETY

A property-wide HASP has been developed and is provided with this RADWP (as an electronic attachment) to present the minimum requirements for worker health and safety protection for all development projects. All contractors working on the Site must prepare their own HASP that provides a level of protection at least as much as that provided by the property-wide HASP. Alternately, on-site contractors may elect to adopt the HASP provided.

General health and safety controls (level D protection) are adequate to mitigate potential risks to Construction Workers conducting ground intrusive activities for a duration of up to 25 exposure days. Certain activities at the Site have the potential to exceed the allowable duration. Modified Level D PPE will be used for the entire scope of intrusive work covered by this RADWP as a protective measure to ensure that there are no unacceptable exposures for Construction Workers during project implementation. Health and safety controls outlined in the HASP and PPE SOP will mitigate the potential risk to Construction Workers from contacting impacted soil and groundwater during development. The Modified Level D PPE requirements planned for this development project, including specific PPE details, planning, tracking/supervision, enforcement, and documentation, are outlined in the PPE SOP provided as **Appendix D**. The EP will be responsible for monitoring organic vapor concentrations in the worker breathing zone within utility trenches and excavations to determine whether any increased level of health and safety protection (including engineering controls and/or PPE) is required.

Prior to commencing work, the contractor must conduct an on-site safety meeting for all personnel. All personnel must be made aware of the HASP and the PPE SOP. Detailed safety information shall be provided to personnel who may be exposed to COPCs. Workers will be responsible for following established safety procedures to prevent contact with potentially contaminated material.

# 5.4 INSTITUTIONAL CONTROLS (FUTURE LAND USE CONTROLS)

Long-term conditions related to future use of the Site will be placed on the RADWP approval, NFA, and COC. These conditions are anticipated to include the following:



- A restriction prohibiting the use of groundwater for any purpose at the Site and a requirement to characterize, containerize, and properly dispose of groundwater in the event of deep excavations encountering groundwater. The entire Tradepoint Atlantic property will be subject to the groundwater use restriction.
- Notice to the MDE at least 30 days prior to any future soil disturbances that are expected to breach the approved capping remedy (i.e., through the pavement cap or marker fabric in landscaped areas).
- Notice to the USEPA at least 30 days prior to any future soil disturbances that are expected
  to breach the approved capping remedy, only if the proposed duration of intrusive activity
  would exceed the allowable exposure duration determined in the SLRA and the contractor
  will not use the Modified Level D PPE specified in the approved SOP.
- Requirement for a HASP in the event of any future excavations at the Site.
- Complete appropriate characterization and disposal of any material excavated at the Site in accordance with applicable local, state and federal requirements.
- Implementation of inspection procedures and maintenance of the containment remedies.

The responsible party will file the above deed restrictions as defined by the MDE-VCP in the NFA and COC. The Tenant will be required to sign onto the Environmental Covenant with restriction in the NFA. Tradepoint Atlantic will notify the Tenant of this requirement and will provide MDE with contact information for the Tenant prior to issuance of the NFA.

# 5.5 POST REMEDIATION REQUIREMENTS

Post remediation requirements will include compliance with the conditions specified in the NFA, COC, and the deed restrictions recorded for the Site. Deed restrictions will be recorded within 30 days after receipt of the final NFA. In addition, the MDE and USEPA will be provided with a written notice of any future excavations (as applicable) in accordance with the requirements given in Section 5.4. Written notice of planned excavation activities will include the proposed date(s) for the excavation, location of the excavation, health and safety protocols (as required), clean fill source (as required), and proposed characterization and disposal requirements.

Additional requirements will include inspection procedures and maintenance of the containment remedies to minimize degradation which could lead to future exposures. An Operations and Maintenance Plan (O&M Plan) will be submitted in the future for MDE approval. This O&M Plan will include long-term inspection and maintenance requirements for the capping remedies installed at the Site. The responsible party will perform cap inspections, perform maintenance of the cap, and retain inspection records, as required by the O&M Plan.



### **5.6 CONSTRUCTION OVERSIGHT**

Construction Oversight by an EP will ensure and document that the project is built as designed and appropriate environmental and safety protocols are followed. Upon completion, the EP will certify that the project is constructed in accordance with this RADWP.

The EP will monitor all soil excavation and utility trenching activities for signs of potential contamination that may not have been previously identified. In particular, soils will be monitored with a hand-held PID for potential VOCs, and will also be visually inspected for staining, petroleum waste materials, or other indications of significant contamination. If screening of excavated materials by the EP indicates the presence of conditions of potential concern (i.e., sustained PID readings greater than 10 ppm, visual staining, unsuitable waste materials, etc.), such materials shall be segregated for additional sampling and special management (as described in Section 5.1.2; Soil Excavation and Utility Trenching). The EP will also perform routine periodic breathing zone monitoring and PPE spot checks during ground intrusive activities. The EP will also inspect any water that collects in the excavations/trenches on an as-needed basis to coordinate appropriate sampling prior to disposal (as described in Section 5.2.2; Dewatering).

Daily inspections, as necessary, will be performed during general site grading and cap construction activities to verify that appropriate fill materials are being used (as described in Section 5.1.4; Fill), dust monitoring and control measures are being implemented as appropriate (as described in Section 5.1.5; Dust Control), the requirements of the HASP and the PPE SOP are being enforced as applicable (as described in Section 5.3; Health and Safety), and surface engineering controls are being installed with the appropriate thicknesses (shown on the RADWP attachments). Oversight by an EP will not be required during construction activities which do not have a significant environmental component, such as above-grade building construction.

Records shall be provided by the EP to document:

- Compliance with soil screening requirements
- Proper water management, including documentation of any testing and water disposal
- Observations of construction activities during site grading and cap construction
- Proper cap thickness and construction



# 6.0 PERMITS, NOTIFICATIONS AND CONTINGENCIES

The participant and their contractors will comply with all local, state, and federal laws and regulations by obtaining any necessary approvals and permits to conduct the activities contained herein. Any permits or permit modifications from state or local authorities will be provided as addenda to this RADWP.

A grading permit is required if the proposed grading disturbs over 5,000 square feet of surface area or over 100 cubic yards of earth. A grading permit is required for any grading activities in any watercourse, floodplain, wetland area, buffers (stream and within 100 feet of tidal water), habitat protection areas or forest buffer areas (includes forest conservation areas). Wetlands have not been identified within the project area, so permits are not required from the MDE Water Resources Administration. Erosion and Sediment Control Plans will be submitted to, and approved by, the MDE prior to initiation of land disturbance for development.

Contingency measures will include the following:

- 1. The MDE will be notified immediately of any previously undiscovered contamination, previously undiscovered storage tanks and other oil-related issues, and citations from regulatory entities related to health and safety practices.
- 2. Any significant change to the implementation schedule will be noted in the progress reports to MDE.
- 3. Modified Level D PPE will be used for the entire scope of intrusive work covered by this RADWP as a protective measure to ensure that there are no unacceptable exposures for Construction Workers during project implementation. The Modified Level D PPE requirements which will be applied throughout this project are outlined in the PPE SOP provided as **Appendix D**. If it is not possible to implement the PPE SOP as provided, the agencies will be notified and a RADWP Addendum will be submitted to detail any appropriate mitigative measures.



# 7.0 IMPLEMENTATION SCHEDULE

Progress reports will be submitted to the MDE on a quarterly basis. Each quarterly progress report will include, at a minimum, a discussion of the following information regarding tasks completed during the specified quarter:

- Development Progress
- Dust Monitoring
- Water Management
- Soil Management (imported materials, screening, stockpiling)
- Soil Sampling and Disposal
- Notable Occurrences (if applicable)
- Additional Associated Work (if applicable)

The proposed implementation schedule is shown below. Certain activities have already been initiated at the Site under the approved Parcel B22 Logistics Center Grading Plan (Revision 0 dated March 31, 2020) and the prior (contingent) approval of the Sub-Parcel B22-2 RADWP (Revision 0), as noted below.

Task	<b>Proposed Completion Date</b>
Grading Plan Approval	April 1, 2020 (approved)
Contingent RADWP Approval	December 16, 2020 (approved)
Final RADWP Approval	April 9, 2021
Task	<b>Proposed Completion Date</b>
Installation of Erosion and Sediment Controls	October 2020 (start) Initiated under Grading Plan
Slag (or Alternative Fill) Delivery and Placement	October 2020 (start) Initiated under Grading Plan
Site Preparation/Grading – Building Pad & Parking	October 2020 (start) Initiated under Grading Plan
Utility Installations	December 2020 (start)



Tradepoint Atlantic RADWP – Area B: Sub-Parcel B22-2 Sparrows Point Revision 1 – March 30, 2021

Construction of Building February 2021 (start)

Installation of Pavements February 2021 (start)

Submittal of Development Completion Report/ June 2021

Notice of Completion of Remedial Actions\*

Request for NFA from the MDE September 2021

Recordation of institutional controls in


the land records office of Baltimore Within 30 days of receiving the County approval of NFA from the MDE

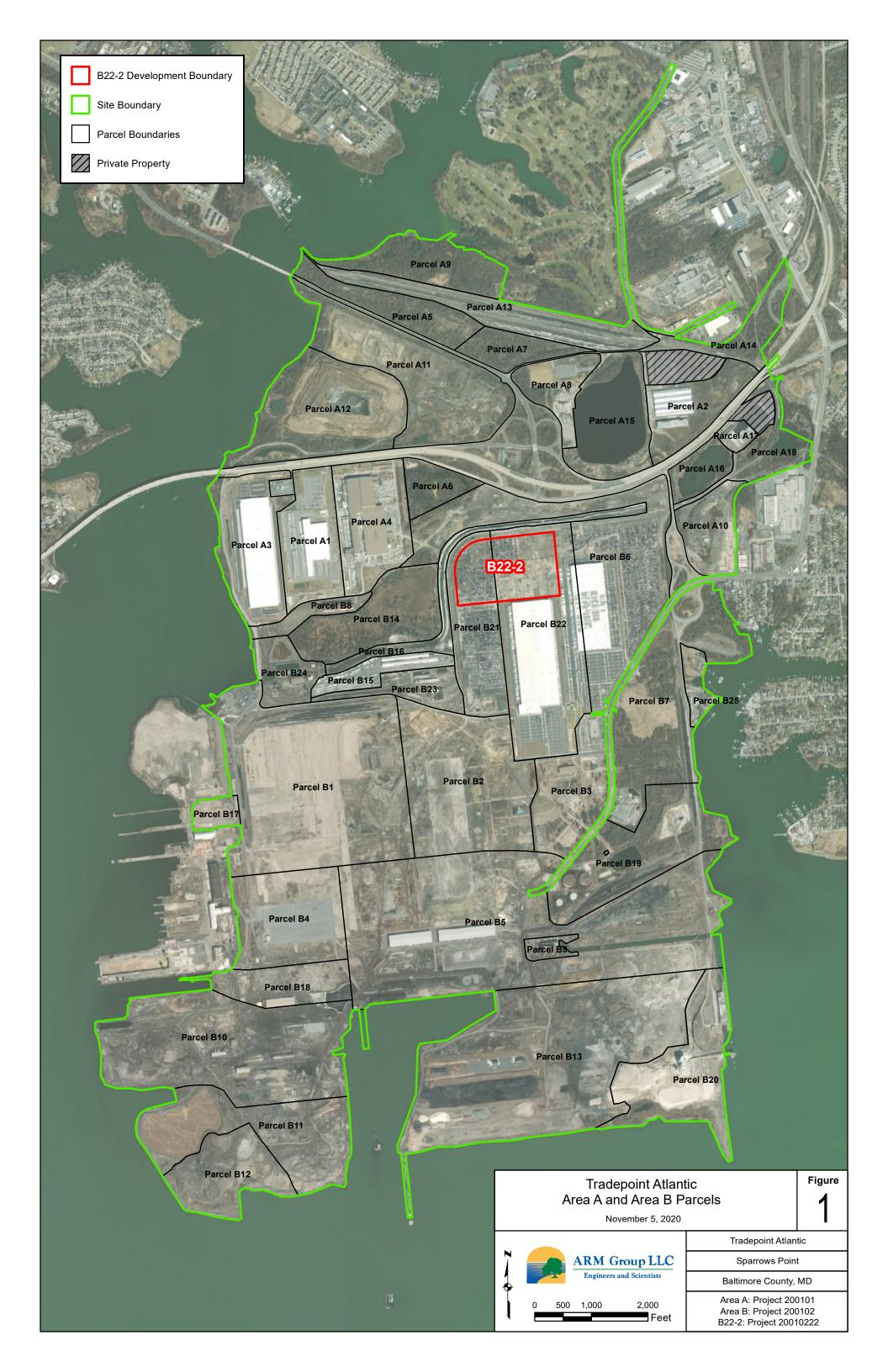
Submit proof of recordation with Upon receipt from Baltimore County

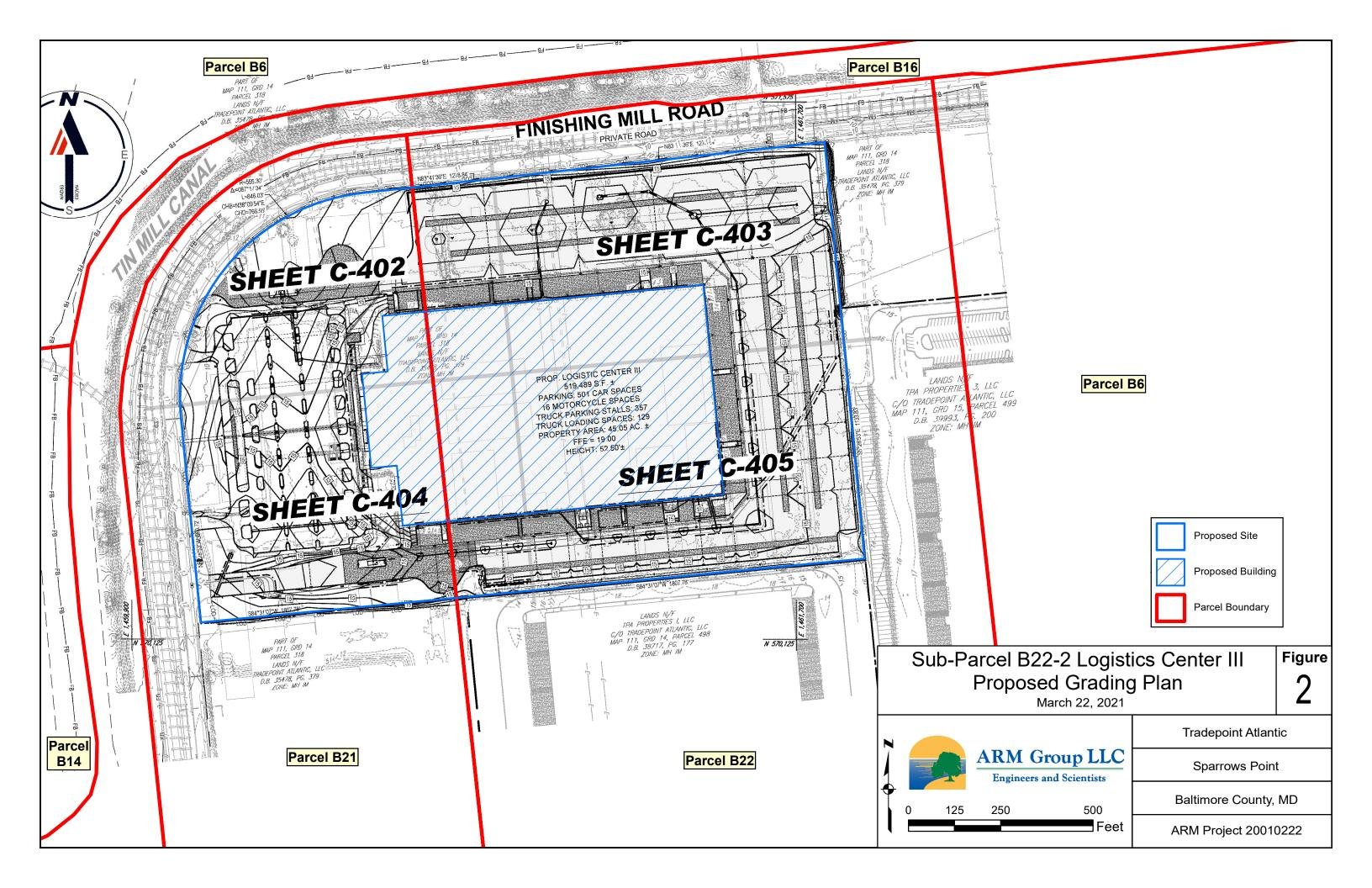
**Baltimore County** 

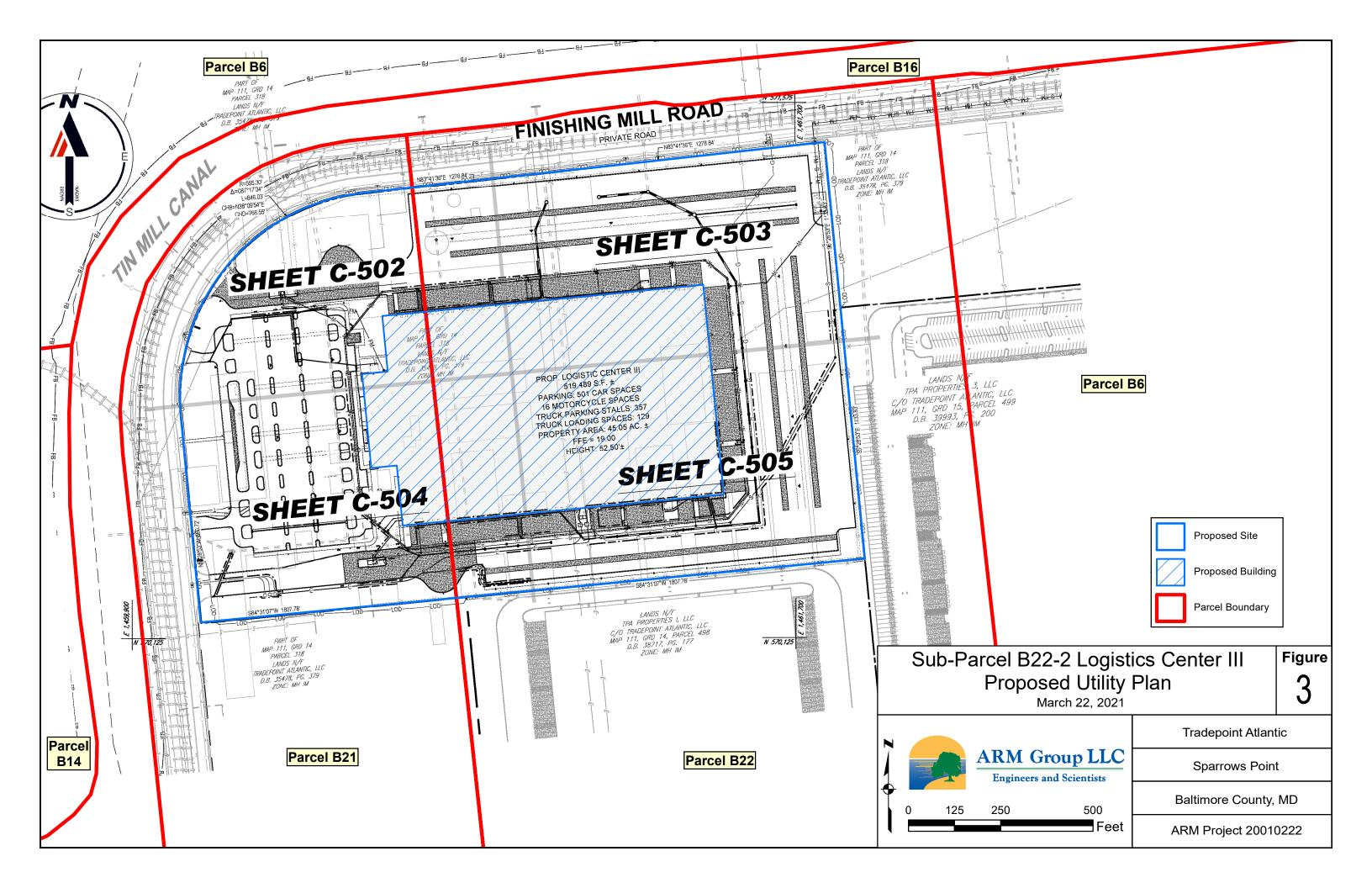
\*Notice of Completion of Remedial Actions will be prepared by a Professional Engineer registered in Maryland and submitted with the Development Completion Report to certify that the work is consistent with the requirements of this RADWP and the Site is suitable for occupancy and use.

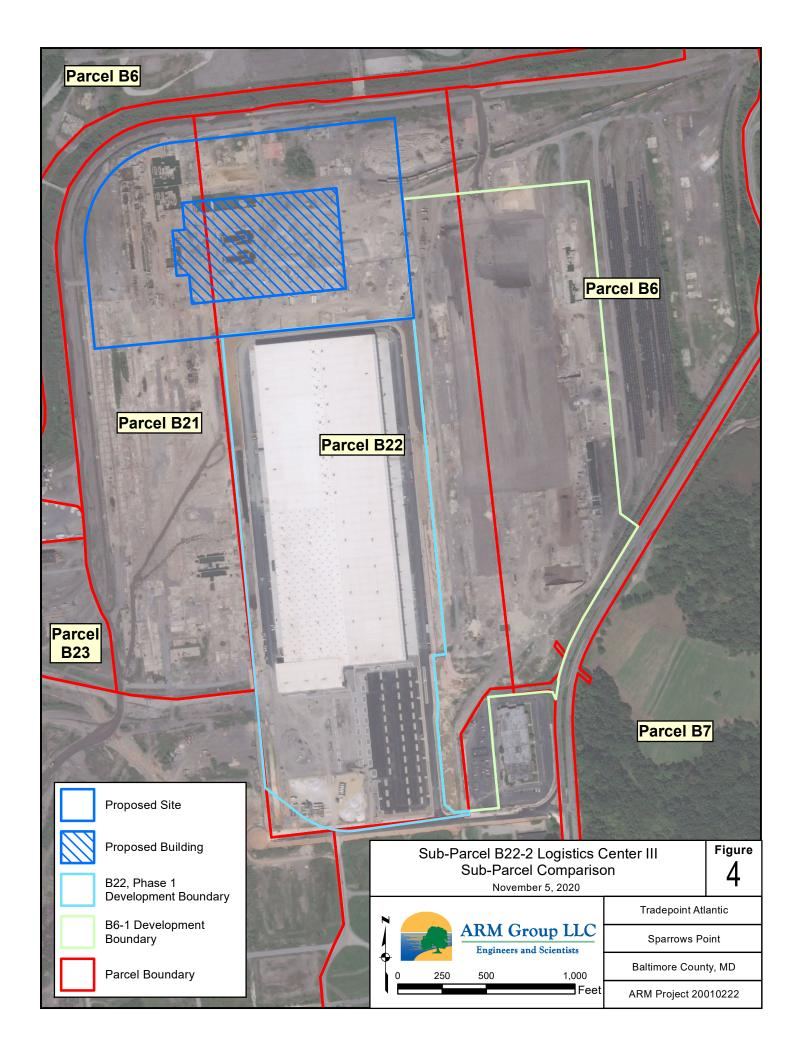


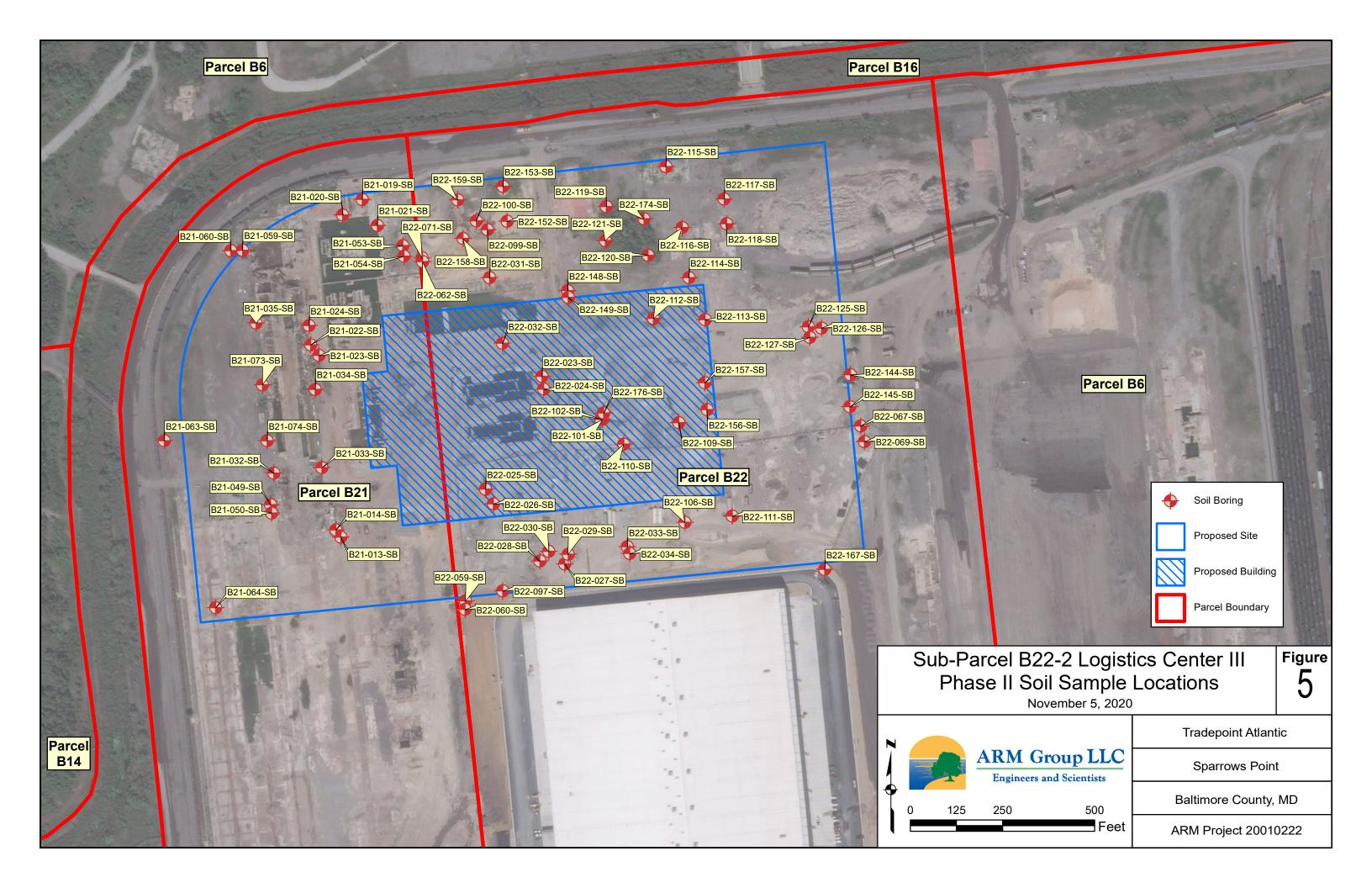










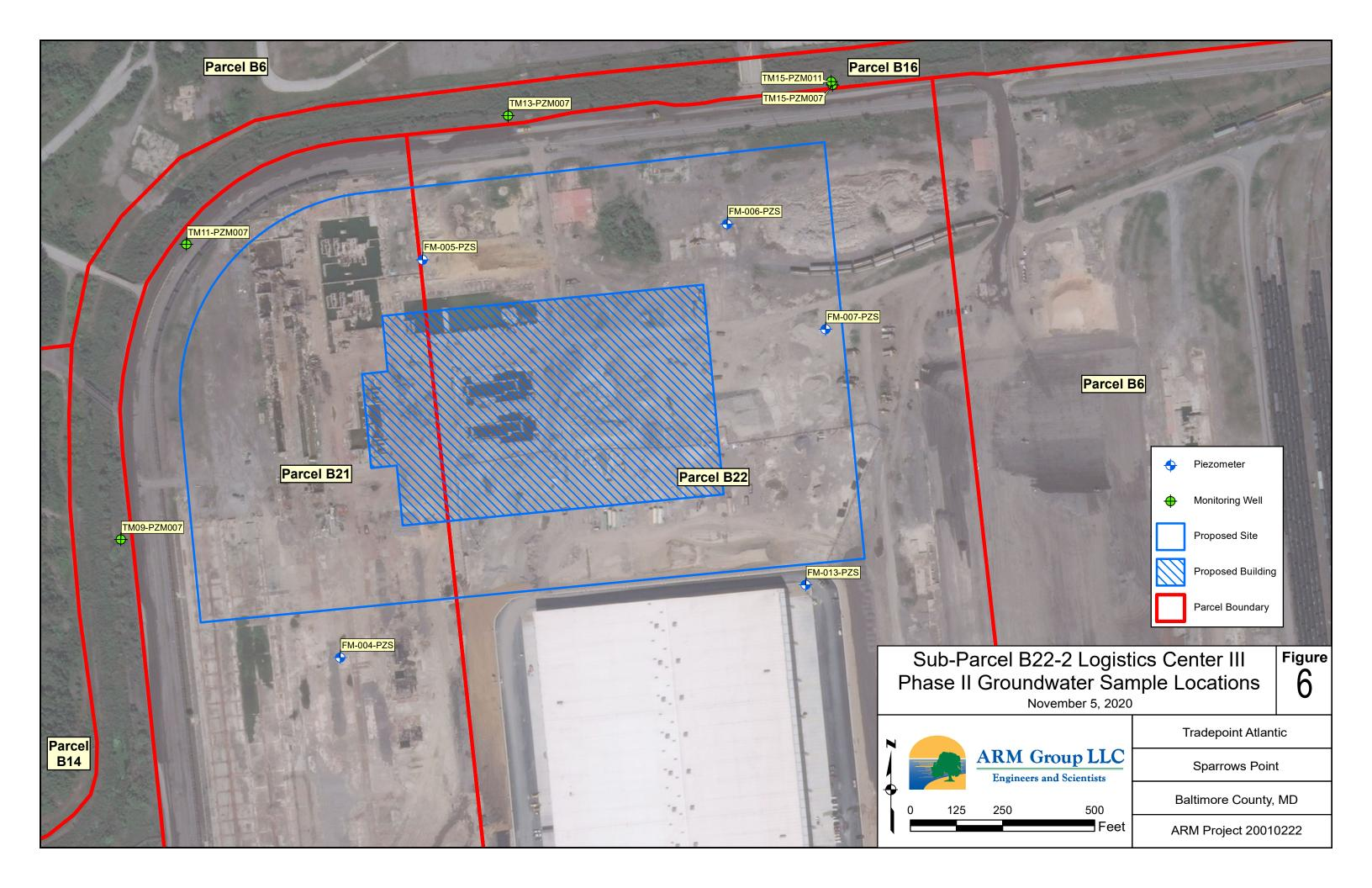


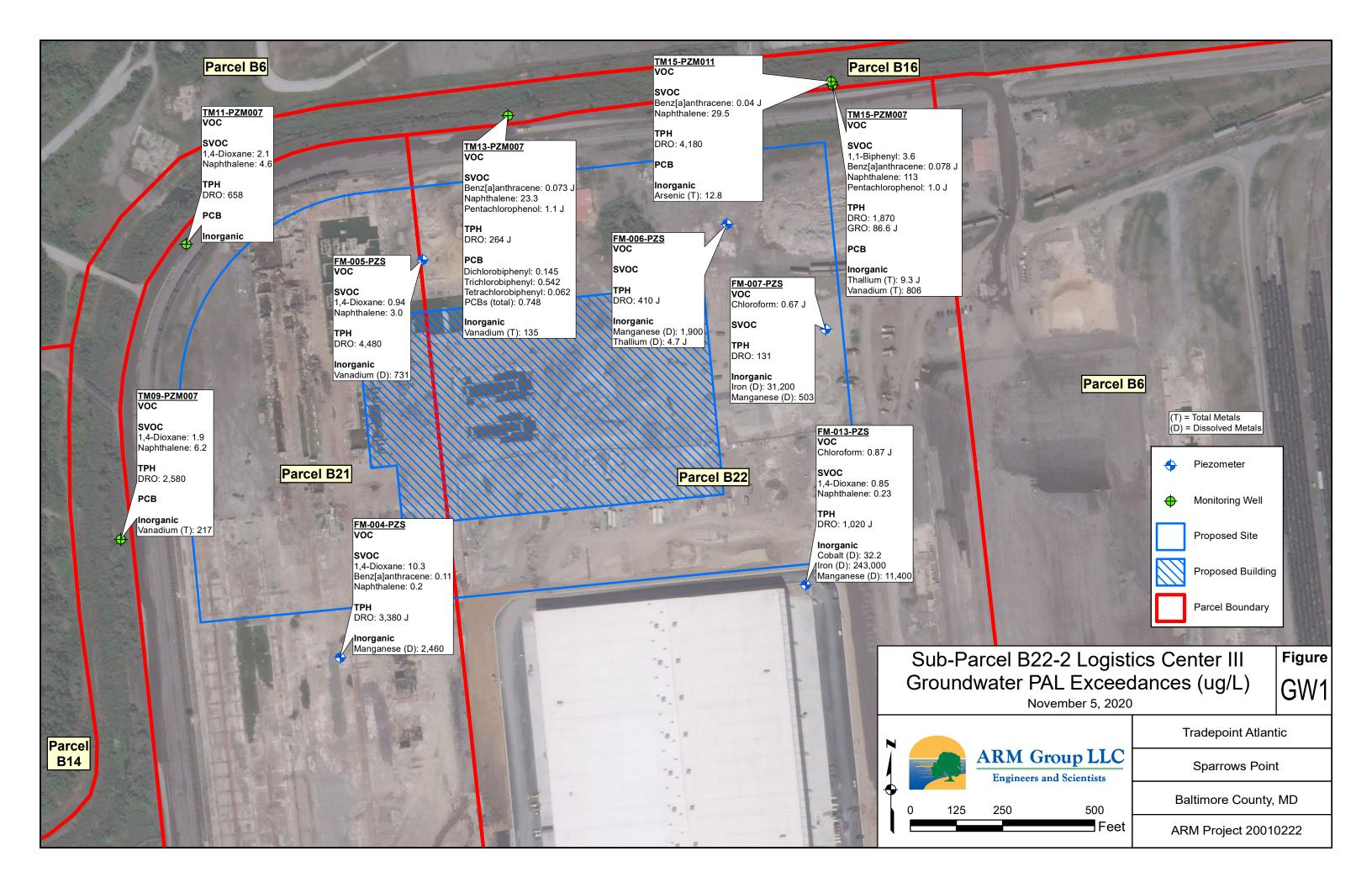


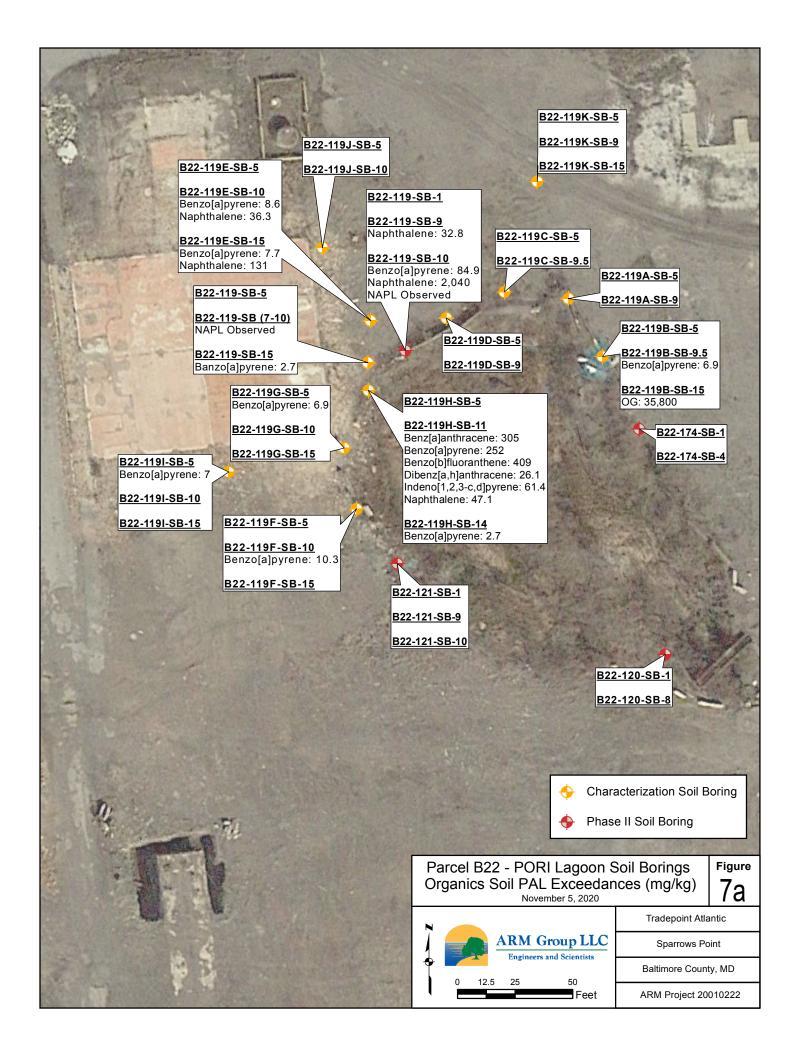








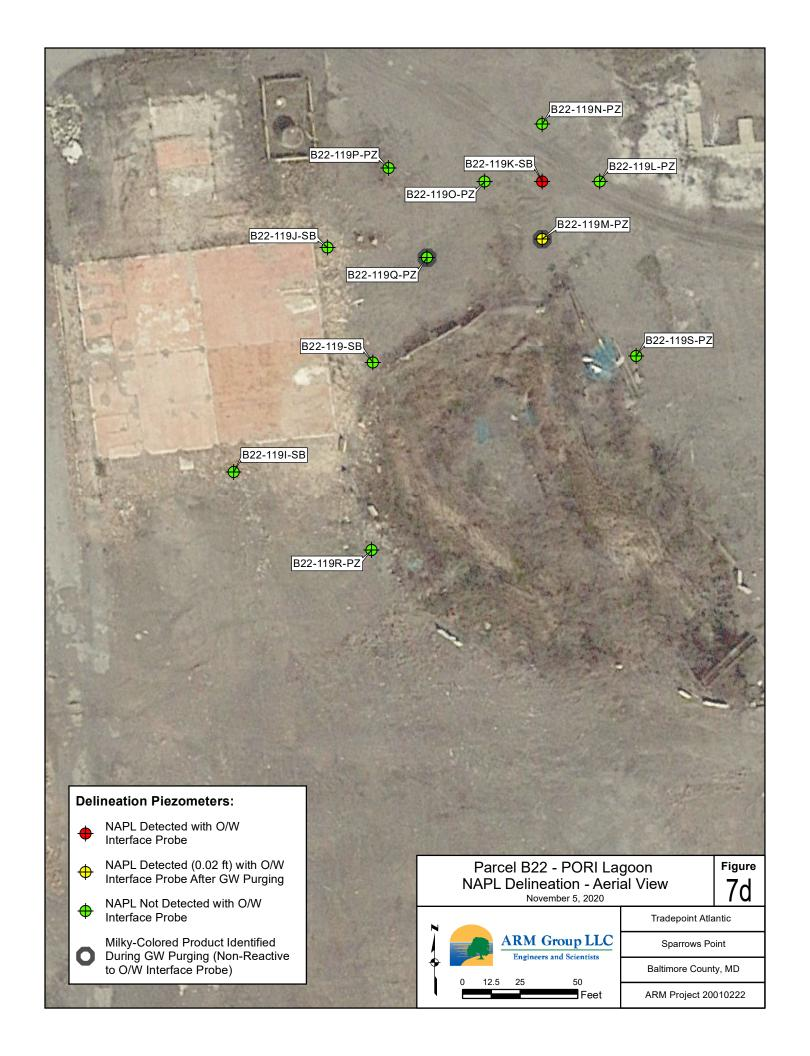


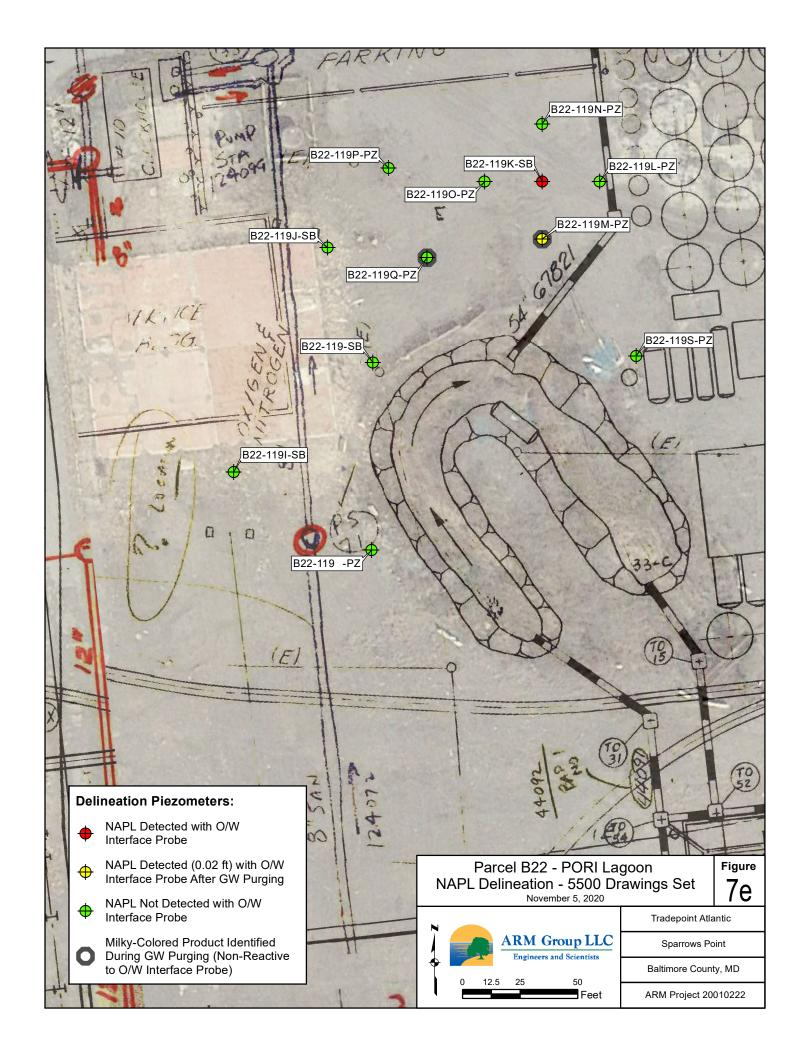


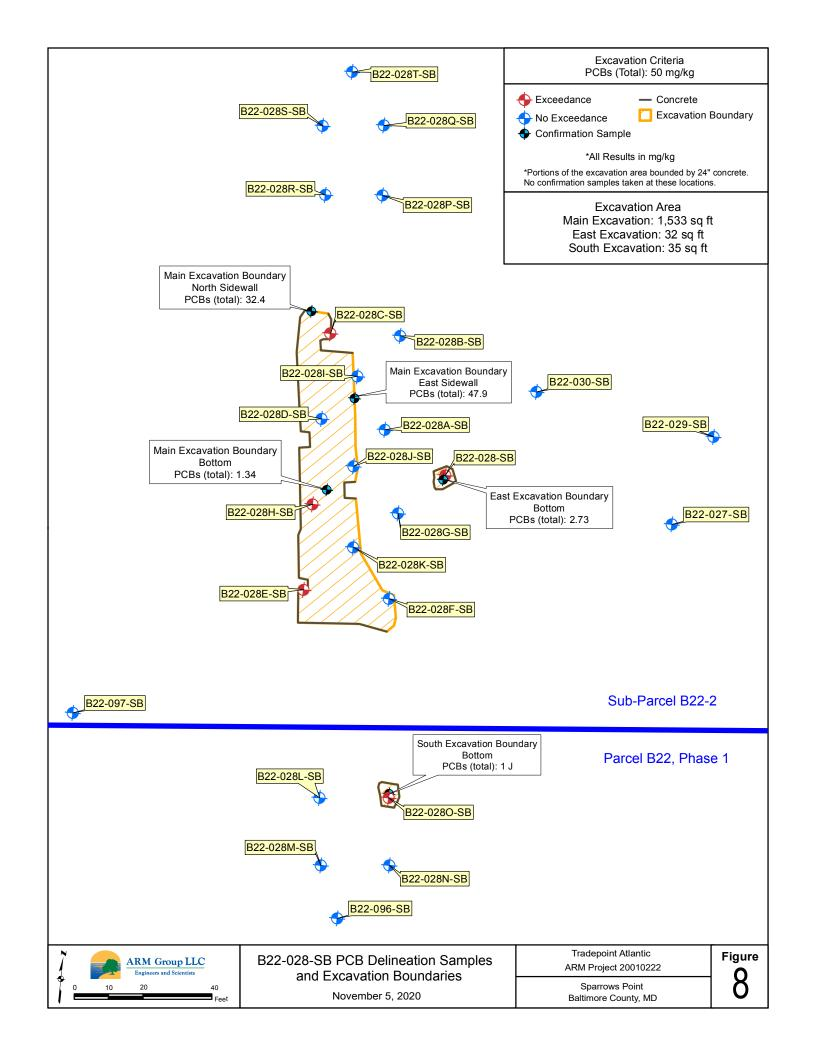


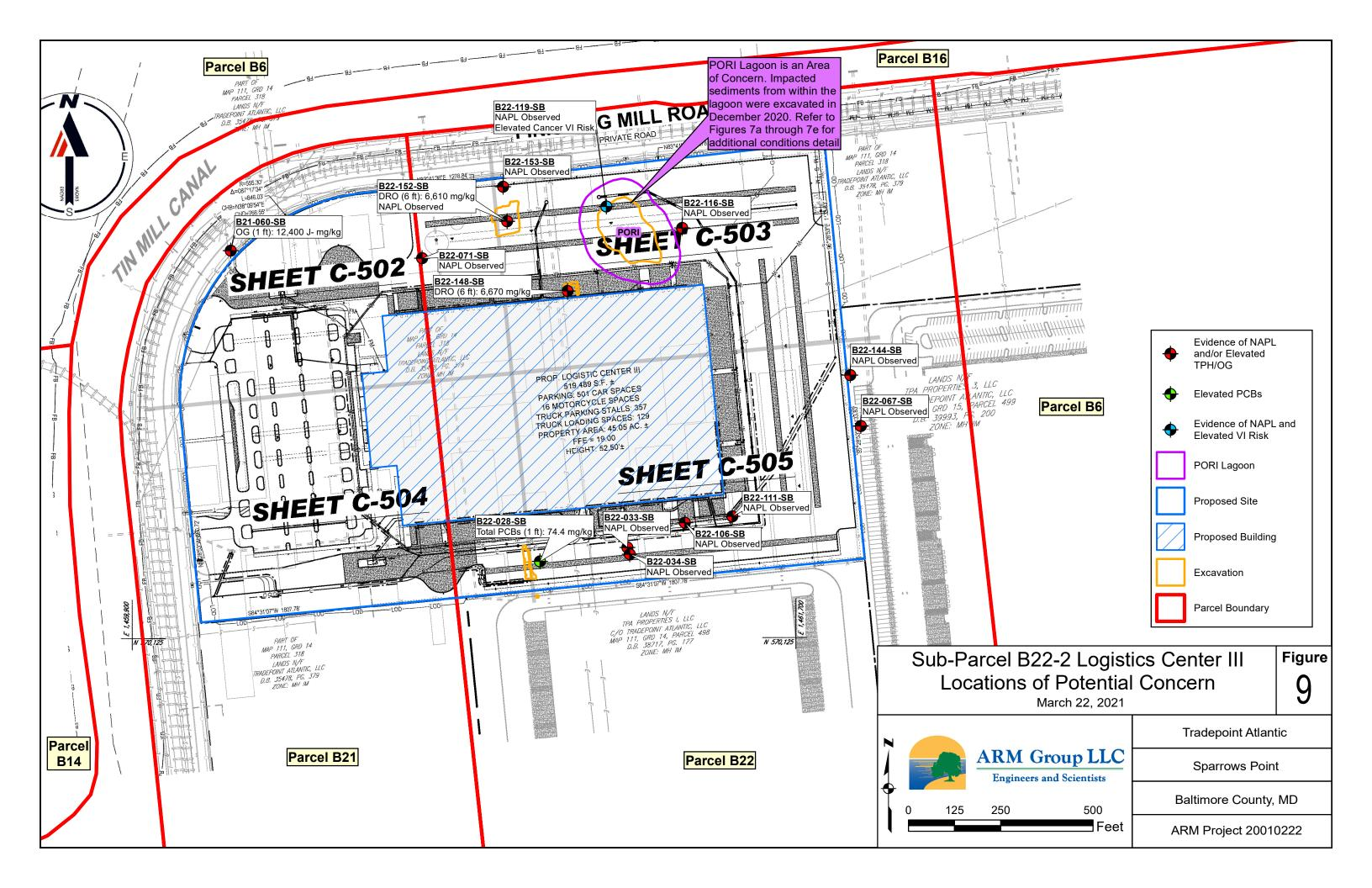


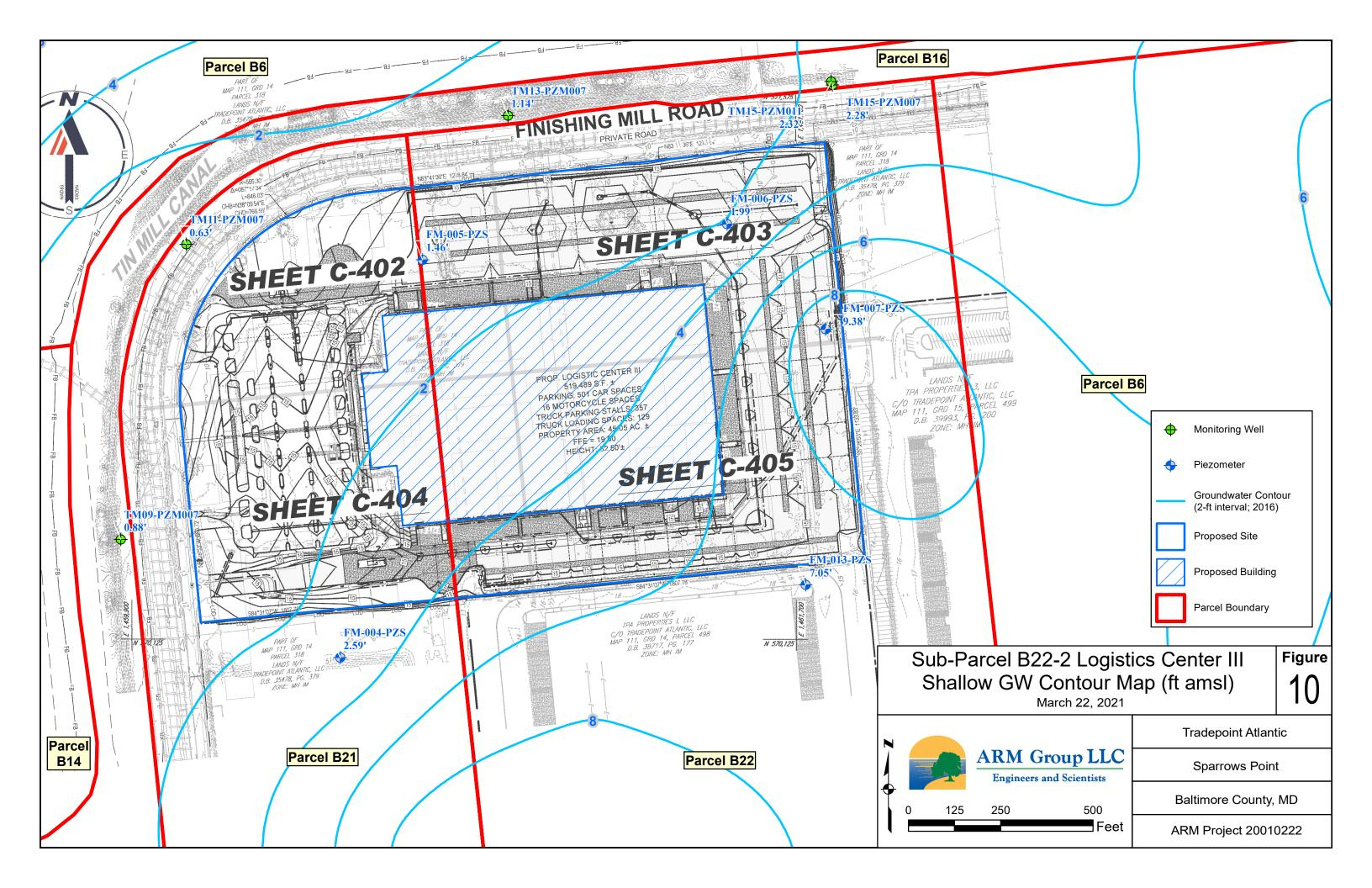












# **TABLES**

Parameter	Units	PAL	B21-013-SB-3.5	B21-013-SB-5	B21-014-SB-2*	B21-014-SB-8*	B21-019-SB-2*	B21-019-SB-7*	B21-020-SB-4*	B21-020-SB-5*	B21-021-SB-1*	B21-021-SB-5*	B21-022-SB-1.5*	B21-022-SB-9*	B21-023-SB-2*	B21-023-SB-5*	B21-024-SB-2*	B21-024-SB-5*	B21-032-SB-1		B21-033-SB-2.5*
Volatile Organic Compounds	Omts	TAL	9/5/2018	9/5/2018	7/23/2018	7/23/2018	7/24/2018	7/24/2018	9/6/2018	9/6/2018	7/24/2018	7/24/2018	7/23/2018	7/23/2018	7/23/2018	7/23/2018	7/23/2018	7/23/2018	7/25/2018	7/25/2018	9/6/2018
1.1.1-Trichloroethane	mg/kg	36,000	N/A	N/A	N/A	0.02	0.0047 U	0.0049 U	N/A	N/A	N/A	N/A	N/A	N/A	N/A	N/A	N/A	N/A	N/A	N/A	N/A
1,1,2-Trichloro-1,2,2-Trifluoroethane	mg/kg	170,000	N/A	N/A	N/A	0.046 U	0.047 U	0.049 U	N/A	N/A	N/A	N/A	N/A	N/A	N/A	N/A	N/A	N/A	N/A	N/A	N/A
1,1-Dichloroethane	mg/kg	16	N/A	N/A	N/A	0.0019 J	0.0047 U	0.0049 U	N/A	N/A	N/A	N/A	N/A	N/A	N/A	N/A	N/A	N/A	N/A	N/A	N/A
1,1-Dichloroethene 1,2,3-Trichlorobenzene	mg/kg mg/kg	1,000 930	N/A N/A	N/A N/A	N/A N/A	0.0046 U 0.0046 U	0.0047 U 0.0047 U	0.0049 U 0.0049 U	N/A N/A	N/A N/A	N/A N/A	N/A N/A	N/A N/A	N/A N/A	N/A N/A	N/A N/A	N/A N/A	N/A N/A	N/A N/A	N/A N/A	N/A N/A
1,2-Dichloroethane	mg/kg	2	N/A	N/A	N/A	0.0040 C	0.0047 U	0.0049 U	N/A	N/A	N/A	N/A	N/A	N/A	N/A	N/A	N/A	N/A	N/A	N/A	N/A
1,2-Dichloroethene (Total)	mg/kg	2,300	N/A	N/A	N/A	0.0092 U	0.0093 U	0.0098 U	N/A	N/A	N/A	N/A	N/A	N/A	N/A	N/A	N/A	N/A	N/A	N/A	N/A
2-Butanone (MEK)	mg/kg	190,000	N/A	N/A	N/A	0.0086 J	0.0093 U	0.0091 J	N/A	N/A	N/A	N/A	N/A	N/A	N/A	N/A	N/A	N/A	N/A	N/A	N/A
2-Hexanone 4-Methyl-2-pentanone (MIBK)	mg/kg mg/kg	1,300 56,000	N/A N/A	N/A N/A	N/A N/A	0.0092 U 0.0092 U	0.0093 U 0.0093 U	0.0098 U 0.0098 U	N/A N/A	N/A N/A	N/A N/A	N/A N/A	N/A N/A	N/A N/A	N/A N/A	N/A N/A	N/A N/A	N/A N/A	N/A N/A	N/A N/A	N/A N/A
Acetone	mg/kg	670,000	N/A	N/A	N/A	0.45 J	0.13	0.25	N/A	N/A	N/A	N/A	N/A	N/A	N/A	N/A	N/A	N/A	N/A	N/A	N/A
Benzene	mg/kg	5.1	N/A	N/A	N/A	0.0046 U	0.0047 U	0.0049 U	N/A	N/A	N/A	N/A	N/A	N/A	N/A	N/A	N/A	N/A	N/A	N/A	N/A
Carbon tetrachloride	mg/kg	2.9	N/A	N/A	N/A	0.0033 J	0.0047 U	0.0049 U	N/A	N/A	N/A	N/A	N/A	N/A	N/A	N/A	N/A	N/A	N/A	N/A	N/A
Chloroform cis-1,2-Dichloroethene	mg/kg mg/kg	2,300	N/A N/A	N/A N/A	N/A N/A	0.0046 U 0.0046 U	0.0047 U 0.0047 U	0.0049 U 0.0049 U	N/A N/A	N/A N/A	N/A N/A	N/A N/A	N/A N/A	N/A N/A	N/A N/A	N/A N/A	N/A N/A	N/A N/A	N/A N/A	N/A N/A	N/A N/A
Cyclohexane	mg/kg	27,000	N/A	N/A	N/A	0.0092 U	0.0093 U	0.0098 U	N/A	N/A	N/A	N/A	N/A	N/A	N/A	N/A	N/A	N/A	N/A	N/A	N/A
Ethylbenzene	mg/kg	25	N/A	N/A	N/A	0.0046 U	0.0047 U	0.0049 U	N/A	N/A	N/A	N/A	N/A	N/A	N/A	N/A	N/A	N/A	N/A	N/A	N/A
Isopropylbenzene	mg/kg	9,900	N/A	N/A	N/A	0.0046 U	0.0047 U	0.0049 U	N/A	N/A	N/A	N/A	N/A	N/A	N/A	N/A	N/A	N/A	N/A	N/A	N/A
Methyl Acetate Styrene	mg/kg mg/kg	1,200,000 35,000	N/A N/A	N/A N/A	N/A N/A	0.084 0.0046 U	0.0042 J 0.0047 U	0.049 U 0.0049 U	N/A N/A	N/A N/A	N/A N/A	N/A N/A	N/A N/A	N/A N/A	N/A N/A	N/A N/A	N/A N/A	N/A N/A	N/A N/A	N/A N/A	N/A N/A
Tetrachloroethene	mg/kg	100	N/A	N/A N/A	N/A N/A	0.0046 U	0.0047 U	0.0049 U	N/A N/A	N/A	N/A	N/A	N/A N/A	N/A	N/A	N/A	N/A	N/A N/A	N/A	N/A N/A	N/A
Toluene	mg/kg	47,000	N/A	N/A	N/A	0.0046 U	0.0047 U	0.0049 U	N/A	N/A	N/A	N/A	N/A	N/A	N/A	N/A	N/A	N/A	N/A	N/A	N/A
trans-1,2-Dichloroethene	mg/kg	23,000	N/A	N/A	N/A	0.0046 U	0.0047 U	0.0049 U	N/A	N/A	N/A	N/A	N/A	N/A	N/A	N/A	N/A	N/A	N/A	N/A	N/A
Trichloroethene Vinyl chloride	mg/kg mg/kg	1.7	N/A N/A	N/A N/A	N/A N/A	0.012 0.0046 U	0.0047 U 0.0047 U	0.0049 U 0.0049 U	N/A N/A	N/A N/A	N/A N/A	N/A N/A	N/A N/A	N/A N/A	N/A N/A	N/A N/A	N/A N/A	N/A N/A	N/A N/A	N/A N/A	N/A N/A
Xylenes	mg/kg	2,800	N/A	N/A N/A	N/A N/A	0.0046 U	0.0047 U	0.015 U	N/A	N/A	N/A	N/A	N/A	N/A	N/A	N/A	N/A	N/A	N/A	N/A N/A	N/A
Semi-Volatile Organic Compounds^		, , , , , ,																			
1,1-Biphenyl	mg/kg	200	0.42 J	0.69 U	0.069 U	0.72 U	0.071 U	0.072 U	0.021 J	0.032 J	0.074 U	0.074 U	0.69 U	0.069 U	0.071 U	0.072 U	0.042 J	0.015 J	0.75 U	0.79 U	0.015 J
1,2,4,5-Tetrachlorobenzene 2,4-Dimethylphenol	mg/kg mg/kg	350 16,000	0.81 U 0.81 U	0.69 U 0.69 U	0.069 U 0.069 U	0.72 U 0.72 U	0.071 U 0.071 U	0.072 U 0.072 U	0.07 U 0.07 U	0.067 U 0.067 U	0.074 U 0.074 U	0.074 U 0.074 U	0.69 U 0.69 U	0.069 U 0.069 U	0.071 U 0.071 U	0.072 U 0.072 U	0.075 U 0.075 U	0.067 U 0.067 U	0.75 U 0.75 U	0.79 U 0.79 U	0.07 U 0.07 U
2-Chloronaphthalene	mg/kg	60,000	0.81 U	0.69 U	0.069 U	0.72 U	0.071 U	0.072 U	0.07 U	0.067 U	0.074 U	0.074 U	0.69 U	0.069 U	0.071 U	0.072 U	0.075 U	0.067 U	0.75 U	0.79 U	0.07 U
2-Methylnaphthalene	mg/kg	3,000	0.1	0.017	0.0022 J	0.32	0.034	0.011	0.053	0.044	0.088	0.0058 J	0.089	0.0031 J	0.0016 J	0.0073 U	0.26	0.051	0.053	0.23	0.08
2-Methylphenol	mg/kg	41,000	0.81 U	0.69 U	0.069 U	0.72 U	0.071 U	0.072 U	0.07 U	0.067 U	0.074 U	0.074 U	0.69 U	0.069 U	0.071 U	0.072 U	0.075 U	0.067 U	0.75 U	0.79 U	0.07 U
3&4-Methylphenol(m&p Cresol)	mg/kg	41,000 5.1	1.6 U	1.4 U 0.69 U	0.14 U	1.4 U	0.14 U 0.071 U	0.14 U 0.072 U	0.14 U	0.13 U 0.067 U	0.15 U	0.15 U 0.074 U	1.4 U 0.69 U	0.14 U 0.069 U	0.14 U	0.14 U	0.15 U	0.13 U 0.067 U	1.5 U	1.6 U	0.14 U 0.07 U
3,3'-Dichlorobenzidine 4-Nitroaniline	mg/kg mg/kg	110	0.81 U 2 U	0.69 U	0.069 U 0.17 U	0.72 U 1.8 U	0.071 U 0.18 U	0.072 U 0.18 U	0.07 U 0.18 U	0.067 U 0.17 U	0.074 U 0.19 U	0.074 U 0.19 U	1.7 U	0.069 U 0.17 U	0.071 U 0.18 U	0.072 U 0.18 U	0.075 U 0.19 U	0.067 U 0.17 U	0.75 U 1.9 U	0.79 U 2 U	0.07 U 0.18 U
Acenaphthene	mg/kg	45,000	0.1 J	0.0035 J	0.0069 U	0.02	0.00091 J	0.0019 J	0.014	0.018	0.025	0.0074 U	0.22	0.0011 J	0.0071 U	0.0073 U	0.11	0.094	0.1	1.5	0.011
Acenaphthylene	mg/kg	45,000	0.11	0.062	0.0069 U	0.057	0.0072 U	0.0073 U	0.012	0.015	0.1	0.0074 U	0.11	0.0068 U	0.0071 U	0.0073 U	0.019	0.027	0.044	0.0079 U	0.037
Acetophenone Anthracene	mg/kg mg/kg	120,000 230,000	0.81 U 0.36	0.69 U <b>0.094</b>	0.069 U 0.0069 U	0.72 U <b>0.11</b>	0.071 U 0.0072 U	0.072 U 0.00096 J	0.025 J 0.028	0.021 J 0.026	0.074 U 0.26	0.074 U 0.0074 U	0.69 U <b>0.11</b>	0.069 U 0.0014 J	0.071 U 0.0071 U	0.072 U 0.0073 U	0.08 0.05	0.067 U 0.088	0.75 U <b>0.066</b>	0.79 U <b>0.26</b>	0.07 U 0.064
Benz[a]anthracene	mg/kg mg/kg	230,000	0.56 0.97 J	0.094 0.14 J	0.0069 U	0.71	0.0072 U	0.0073 U	0.028	0.026	0.58	0.0074 U	0.66	0.0014 3	0.0071 U	0.0073 U	0.05	0.088	0.84	2.4	0.064
Benzaldehyde	mg/kg	120,000	0.81 UJ	0.69 UJ	0.069 U	0.72 U	0.071 U	0.072 U	0.07 U	0.067 U	0.074 U	0.074 U	0.69 U	0.069 U	0.071 U	0.072 U	0.11	0.067 U	0.75 R	0.79 R	0.07 U
Benzo[a]pyrene	mg/kg	2.1	0.84 J	0.16 J	0.00059 J	0.66	0.0072 U	0.0073 U	0.21	0.2	0.46	0.0012 J	0.98	0.008	0.0071 U	0.0014 J	0.54	0.65	1.4	5.3	0.34
Benzo[b]fluoranthene Benzo[g,h,i]perylene	mg/kg mg/kg	21	0.31 J	0.31 J 0.15 J	0.0012 J 0.0069 U	1.7 0.31	0.0072 U 0.0072 U	0.0015 J 0.0073 U	0.6 0.12	0.54 0.11	1.1 0.077	0.003 J 0.0074 U	2.2 0.61	0.02 0.007	0.0071 U 0.0071 U	0.0024 J 0.0014 J	0.46	1.1 0.45	2.4 0.64	6.3 2.6	0.89
Benzo[k]fluoranthene	mg/kg	210	1.5 J	0.13 J	0.0069 U	1.3	0.0072 U	0.0073 U	0.12	0.11	0.93	0.0074 U	1.9	0.007	0.0071 U	0.0014 J 0.0073 U	0.48	0.45	0.55	2.1	0.72
bis(2-Ethylhexyl)phthalate	mg/kg	160	0.81 U	0.69 U	0.027 J	0.72 U	0.017 J	0.017 J	0.07 U	0.067 U	0.018 J	0.016 J	0.69 U	0.026 J	0.019 J	0.016 J	0.026 J	0.017 J	0.75 U	0.79 U	0.07 U
Carbazole	mg/kg	2.100	4.6	0.69 U	0.069 U	0.25 J	0.071 U	0.072 U	0.035 J	0.028 J	0.019 J	0.074 U	0.69 U	0.069 U	0.071 U	0.072 U	0.053 J	0.078	0.75 U	0.79 U	0.07 J
Chrysene Dibenz[a,h]anthracene	mg/kg mg/kg	2,100	0.74 J 0.14 J	0.13 J 0.037 J	0.00076 J 0.0069 U	0.73 0.16	0.00043 J 0.0072 U	0.0013 J 0.0073 U	0.25	0.22	0.47	0.0017 J 0.0074 U	0.74 0.23	0.012 0.0019 J	0.00043 J 0.0071 U	0.0013 J 0.0073 U	0.37 0.14	0.65 0.16	0.95 0.32	2.1 1.2	0.57 0.087
Diethylphthalate	mg/kg mg/kg	660,000	0.14 J 0.81 U	0.03 / J 0.69 U	0.069 U	0.16 0.72 U	0.0072 U	0.073 U	0.042 0.07 U	0.04 0.067 U	0.038 0.074 U	0.0074 U	0.69 U	0.069 U	0.0071 U	0.0073 U	0.14 0.075 U	0.16 0.067 U	0.32 0.75 U	0.79 U	0.087 0.07 U
Di-n-butylphthalate	mg/kg	82,000	0.81 U	0.69 U	0.069 U	0.72 U	0.071 U	0.072 U	0.07 U	0.067 U	0.074 U	0.074 U	0.69 U	0.069 U	0.071 U	0.072 U	0.075 U	0.067 U	0.75 U	0.79 U	0.07 U
Di-n-ocytlphthalate	mg/kg		0.81 U	0.69 U	0.069 U	0.72 U	0.071 U	0.072 U	0.07 U	0.067 U	0.074 U	0.074 U	0.69 U	0.069 U	0.071 U	0.072 U	0.075 U	0.067 U	0.75 U	0.79 U	0.07 U
Fluoranthene Fluorene	mg/kg mg/kg		1.4 0.1	0.15 0.0069 J	0.0016 J 0.0069 U	0.85 0.026	0.0026 J 0.0072 U	0.0067 J 0.0022 J	0.43 0.0049 J	0.32 0.0073	0.21	0.0026 J 0.0017 J	0.87 0.045	0.015 0.0068 U	0.0012 J 0.0071 U	0.002 J 0.0073 U	0.46 0.017	0.98 0.017	0.97 0.018	1.8 0.16	0.79 0.007 J
Indeno[1,2,3-c,d]pyrene	mg/kg		0.33 J	0.0009 J	0.0069 U	0.35	0.0072 U	0.0022 J 0.0073 U	0.14	0.0073	0.1	0.0017 J	0.61	0.0058 J	0.0071 U	0.0073 U	0.41	0.45	0.68	2.8	0.24
Naphthalene	mg/kg	8.6	0.2 J	0.016 J	0.0023 J	0.24	0.021 B	0.4	0.12	0.13	0.35	0.12	0.18	0.0053 J	0.0017 J	0.004 J	0.37	0.095	0.091 J	1.1 J	0.14
N-Nitrosodiphenylamine	mg/kg	470	0.81 U	0.69 U	0.069 U	0.72 U	0.071 U	0.072 U	0.07 U	0.067 U	0.074 U	0.074 U	0.69 U	0.069 U	0.071 U	0.072 U	0.075 U	0.067 U	0.75 U	0.79 U	0.07 U
Pentachlorophenol Phenanthrene	mg/kg mg/kg	4	2 UJ 1.3	1.7 UJ <b>0.12</b>	0.17 U 0.0012 J	1.8 U <b>0.71</b>	0.18 U 0.0056 J	0.18 U <b>0.016</b>	0.18 U <b>0.29</b>	0.17 U <b>0.26</b>	0.19 U 1.2	0.19 U 0.0034 J	1.7 U <b>0.61</b>	0.17 U 0.012	0.18 U 0.0013 J	0.18 U 0.0013 J	0.19 U <b>0.37</b>	0.17 U <b>0.49</b>	1.9 U <b>0.17</b>	2 U 0.92	0.18 U 0.33
Phenol		250,000	0.81 U	0.69 U	0.052 J	0.71 0.72 U	0.0030 J	0.072 U	0.022 J	0.067 U	0.074 U	0.0034 J 0.074 U	0.69 U	0.069 U	0.0013 J	0.0013 J 0.072 U	0.075 U	0.067 U	0.17 0.75 U	0.79 U	0.07 U
Pyrene		23,000	0.98	0.12	0.0013 J	0.66	0.0017 J	0.0039 J	0.26	0.23	0.89	0.0024 J	0.7	0.011	0.0071 U	0.0016 J	0.37	0.79	0.87	1.8	0.61
PCBs		0.07	0.05 **	1 377	0.01=**	377	0.01077	N7/:	0.01=**	NT/:	0.022	3777	0.00577	XX	0.010.11	377	0.002.77	377	0.01077		0.010.**
Aroclor 1242 Aroclor 1248	mg/kg mg/kg		0.02 U 0.02 U	N/A N/A	0.017 U <b>0.071</b>	N/A N/A	0.018 U 0.018 U	N/A N/A	0.017 U 0.082	N/A N/A	0.028 0.019 U	N/A N/A	0.086 U 0.086 U	N/A N/A	0.018 U 0.024	N/A N/A	0.093 U 0.15	N/A N/A	0.018 U 0.018 U	N/A N/A	0.018 U 0.018 U
Aroclor 1248 Aroclor 1254	mg/kg mg/kg	0.94	0.02 U	N/A N/A	0.071 0.017 U	N/A N/A	0.018 U	N/A N/A	0.082 0.017 U	N/A N/A	0.019 U	N/A	0.086 U	N/A N/A	0.024 0.018 U	N/A N/A	0.093 U	N/A N/A	0.018 U	N/A N/A	0.018 U
Aroclor 1260	mg/kg	0.99	0.02 UJ	N/A	0.017 U	N/A	0.018 U	N/A	0.049	N/A	0.019 U	N/A	0.047 J	N/A	0.018 U	N/A	0.049 J	N/A	3.8	N/A	0.018 U
Aroclor 1262	mg/kg		0.02 U	N/A	0.017 U	N/A	0.018 U	N/A	0.017 U	N/A	0.019 U	N/A	0.086 U	N/A	0.018 U	N/A	0.093 U	N/A	0.018 U	N/A	0.018 U
Aroclor 1268 PCBs (total)	mg/kg mg/kg	0.97	0.12 J 0.12 J	N/A N/A	0.017 U <b>0.071 J</b>	N/A N/A	0.018 U 0.16 U	N/A N/A	0.017 U	N/A N/A	0.019 U	N/A N/A	0.086 U 0.77 U	N/A	0.018 U	N/A N/A	0.093 U	N/A N/A	0.018 U 3.8	N/A N/A	0.018 U 0.16 U
TPH/Oil & Grease	mg/Kg	0.9/	U.12 J	N/A	0.0/1 J	N/A	0.16 U	IN/A	0.13 J	N/A	0.028 J	N/A	V.// U	N/A	0.024 J	IN/A	0.2 J	N/A	3.8	N/A	0.16 U
Diesel Range Organics	mg/kg	6,200	115 J	93 J	5.6 J	62.7	16.4	37.9	182	163	23.2	10.1	99.8	17	8.8	5.6 J	128	54.6	114	116 J	49.6
Gasoline Range Organics	mg/kg	6,200	13.6 U	16.5 U	11.5 U	12 U	10.5 U	10.4 U	9.1 U	10.2 U	9 U	8.6 U	10.6 U	8.2 U	10.3 U	12.4 U	8.9 U	14.1 U	10.1 U	9.8 U	10.3 U
Oil & Grease	mg/kg	6,200	2,430 J-	3,130 J-	122	263	147	252	504	582	491	147	287	105	135	143	211	177	295 J-	488 J-	356
Detections in bold					TT TEL: 1 .	was not detected i	4 1 70				12 - 24										

### Detections in bold

Values in red indicate an exceedance of the Project Action Limit (PAL)

N/A indicates that the parameter was not analyzed for this sample

\* indicates non-validated data

^ PAH compounds were analyzed via SIM

Not included in SLRA due to excavation

Parameter	Units	PAL	B21-033-SB-5* 9/6/2018	B21-034-SB-3* 9/6/2018	B21-034-SB-4* 9/6/2018	B21-035-SB-1 7/25/2018	B21-035-SB-5 7/25/2018	B21-049-SB-1* 7/24/2018	B21-049-SB-5* 7/24/2018	B21-050-SB-2* 7/24/2018	B21-050-SB-8* 7/24/2018	B21-053-SB-2* 9/6/2018	B21-054-SB-1* 7/24/2018	B21-054-SB-5* 7/24/2018	B21-059-SB-1* 9/6/2018	B21-060-SB-1 7/25/2018	B21-060-SB-4 7/25/2018	B21-063-SB-1 9/7/2018	B21-063-SB-5 9/7/2018	B21-064-SB-2.5 9/5/2018	B21-064-SB-5 9/5/2018	B21-073-SB-1 7/25/2018
Volatile Organic Compounds		II .	2/0/2010	7.0.2010	2/0/2010	772572010	112312010	//2 //2010	7/2 1/2010	7/2 1/2010	7/2 1/2010	7/0/2010	772 172010	772 172010	210/2010	112312010	772372010	21112010	21112010	7/5/2010	7/3/2010	772372010
1,1,1-Trichloroethane	mg/kg	36,000	N/A	N/A	N/A	N/A	N/A	N/A	0.0061 U	0.0052 U	0.0061 U	N/A	0.0052 U	N/A	N/A	N/A	0.0039 U	N/A	N/A	N/A	N/A	N/A
1,1,2-Trichloro-1,2,2-Trifluoroethane	mg/kg		N/A	N/A	N/A	N/A	N/A	N/A	0.061 U	0.052 U	0.061 U	N/A	0.052 U	N/A	N/A	N/A	0.039 UJ	N/A	N/A	N/A	N/A	N/A
1,1-Dichloroethane	mg/kg	16	N/A	N/A	N/A	N/A	N/A	N/A	0.0061 U 0.0061 U	0.0052 U 0.0052 U	0.0061 U 0.0061 U	N/A	0.0052 U 0.0052 U	N/A	N/A	N/A	0.0039 U 0.0039 U	N/A	N/A	N/A	N/A	N/A
1,2,3-Trichlorobenzene	mg/kg mg/kg	930	N/A N/A	N/A N/A	N/A N/A	N/A N/A	N/A N/A	N/A N/A	0.0061 U	0.0052 U	0.0061 U	N/A N/A	0.0052 U	N/A N/A	N/A N/A	N/A N/A	0.0039 U	N/A N/A	N/A N/A	N/A N/A	N/A N/A	N/A N/A
1,2-Dichloroethane	mg/kg	2	N/A	N/A	N/A	N/A	N/A	N/A	0.0061 U	0.0052 U	0.0061 U	N/A	0.0052 U	N/A	N/A	N/A	0.0039 U	N/A	N/A	N/A	N/A	N/A
1,2-Dichloroethene (Total)	mg/kg	2,300	N/A	N/A	N/A	N/A	N/A	N/A	0.012 U	0.01 U	0.012 U	N/A	0.01 U	N/A	N/A	N/A	0.0078 U	N/A	N/A	N/A	N/A	N/A
2-Butanone (MEK)	mg/kg	190,000	N/A	N/A	N/A	N/A	N/A	N/A	0.012 U	0.013	0.012 U	N/A	0.0083 J	N/A	N/A	N/A	0.0078 U	N/A	N/A	N/A	N/A	N/A
2-Hexanone	mg/kg	1,300	N/A	N/A	N/A	N/A	N/A	N/A	0.012 U	0.01 U	0.012 U 0.012 U	N/A	0.01 U	N/A	N/A	N/A	0.0078 U	N/A	N/A	N/A	N/A	N/A
4-Methyl-2-pentanone (MIBK) Acetone	mg/kg mg/kg	56,000 670,000	N/A N/A	N/A N/A	N/A N/A	N/A N/A	N/A N/A	N/A N/A	0.012 U 0.25	0.01 U 0.39	0.012 0	N/A N/A	0.01 U <b>0.27</b>	N/A N/A	N/A N/A	N/A N/A	0.0078 U 0.15	N/A N/A	N/A N/A	N/A N/A	N/A N/A	N/A N/A
Benzene	mg/kg	5.1	N/A	N/A	N/A	N/A	N/A	N/A	0.0061 U	0.0052 U	0.0061 U	N/A	0.0052 U	N/A	N/A	N/A	0.0039 U	N/A	N/A	N/A	N/A	N/A
Carbon tetrachloride	mg/kg	2.9	N/A	N/A	N/A	N/A	N/A	N/A	0.0061 U	0.0052 U	0.0061 U	N/A	0.0052 U	N/A	N/A	N/A	0.0039 U	N/A	N/A	N/A	N/A	N/A
Chloroform	mg/kg	1.4	N/A	N/A	N/A	N/A	N/A	N/A	0.0061 U	0.0052 U	0.0061 U	N/A	0.0052 U	N/A	N/A	N/A	0.0039 U	N/A	N/A	N/A	N/A	N/A
cis-1,2-Dichloroethene	mg/kg	/	N/A	N/A	N/A	N/A	N/A	N/A	0.0061 U	0.0052 U	0.0061 U	N/A	0.0052 U	N/A	N/A	N/A	0.0039 U	N/A	N/A	N/A	N/A	N/A
Cyclohexane Ethylbenzene	mg/kg mg/kg	27,000	N/A N/A	N/A N/A	N/A N/A	N/A N/A	N/A N/A	N/A N/A	0.012 U 0.0061 U	0.01 U 0.0052 U	0.012 U 0.0061 U	N/A N/A	0.01 U 0.0052 U	N/A N/A	N/A N/A	N/A N/A	0.0078 UJ 0.0039 U	N/A N/A	N/A N/A	N/A N/A	N/A N/A	N/A N/A
Isopropylbenzene	mg/kg		N/A	N/A	N/A	N/A	N/A	N/A	0.0061 U	0.0052 U	0.0061 U	N/A	0.0052 U	N/A	N/A	N/A	0.0039 U	N/A	N/A	N/A	N/A	N/A
Methyl Acetate	mg/kg	1,200,000	N/A	N/A	N/A	N/A	N/A	N/A	0.061 U	0.052 U	0.13	N/A	0.07	N/A	N/A	N/A	0.039 U	N/A	N/A	N/A	N/A	N/A
Styrene	mg/kg	35,000	N/A	N/A	N/A	N/A	N/A	N/A	0.0061 U	0.0052 U	0.0061 U	N/A	0.0052 U	N/A	N/A	N/A	0.0039 U	N/A	N/A	N/A	N/A	N/A
Tetrachloroethene	mg/kg	100	N/A	N/A	N/A	N/A	N/A	N/A	0.0061 U	0.0052 U	0.0061 U	N/A	0.0052 U	N/A	N/A	N/A	0.0039 U	N/A	N/A	N/A	N/A	N/A
Toluene trans-1,2-Dichloroethene	mg/kg mg/kg	47,000 23,000	N/A N/A	N/A N/A	N/A N/A	N/A N/A	N/A N/A	N/A N/A	0.0061 U 0.0061 U	0.0052 U 0.0052 U	0.0061 U 0.0061 U	N/A N/A	0.0052 U 0.0052 U	N/A N/A	N/A N/A	N/A N/A	0.0039 U 0.0039 U	N/A N/A	N/A N/A	N/A N/A	N/A N/A	N/A N/A
Trichloroethene	mg/kg mg/kg	6	N/A N/A	N/A N/A	N/A N/A	N/A N/A	N/A	N/A	0.0061 U	0.0032 U	0.0061 U	N/A N/A	0.0052 U	N/A N/A	N/A N/A	N/A N/A	0.0039 U	N/A N/A	N/A	N/A N/A	N/A N/A	N/A N/A
Vinyl chloride	mg/kg	1.7	N/A	N/A	N/A	N/A	N/A	N/A	0.0061 U	0.0052 U	0.0061 U	N/A	0.0052 U	N/A	N/A	N/A	0.0039 U	N/A	N/A	N/A	N/A	N/A
Xylenes	mg/kg	2,800	N/A	N/A	N/A	N/A	N/A	N/A	0.018 U	0.016 U	0.018 U	N/A	0.016 U	N/A	N/A	N/A	0.012 U	N/A	N/A	N/A	N/A	N/A
Semi-Volatile Organic Compounds^																						
1,1-Biphenyl	mg/kg	<del> </del>	0.7 U 0.7 U	0.71 U 0.71 U	0.71 U 0.71 U	0.073 U	0.077 U 0.077 U	0.071 U 0.071 U	0.025 J	1.3 0.72 U	0.08 U	0.69 U	0.083 U	0.073 U 0.073 U	0.071 U 0.071 U	0.69 U 0.69 U	0.72 U 0.72 U	0.072 U 0.072 U	0.069 U	0.71 U 0.71 U	0.72 U 0.72 U	0.071 U 0.071 U
1,2,4,5-Tetrachlorobenzene 2,4-Dimethylphenol	mg/kg mg/kg	350 16,000	0.7 U	0.71 U	0.71 U	0.073 U 0.073 U	0.077 U	0.071 U 0.071 U	0.08 U 0.08 U	0.72 U	0.08 U 0.08 U	0.69 U 0.69 U	0.083 U 0.083 U	0.073 U	0.071 U	0.69 U	0.72 U	0.072 U 0.072 U	0.069 U 0.069 U	0.71 U	0.72 U	0.071 U
2-Chloronaphthalene	mg/kg	60,000	0.7 U	0.71 U	0.71 U	0.073 U	0.077 U	0.071 U	0.08 U	0.72 U	0.08 U	0.69 U	0.083 U	0.073 U	0.071 U	0.69 U	0.72 U	0.072 U	0.069 U	0.71 U	0.72 U	0.071 U
2-Methylnaphthalene	mg/kg	3,000	0.22	0.47	0.84	0.0043 J	0.0078 U	0.022	0.17	0.32	0.023	0.071 U	0.055	0.0057 J	0.015	0.013	0.018	0.0068 J	0.0069 U	0.26	0.13	0.042
2-Methylphenol	mg/kg	41,000	0.7 U	0.71 U	0.71 U	0.073 U	0.077 U	0.071 U	0.08 U	0.72 U	0.08 U	0.69 U	0.083 U	0.073 U	0.071 U	0.69 U	0.72 U	0.072 U	0.069 U	0.71 U	0.72 U	0.071 U
3&4-Methylphenol(m&p Cresol)	mg/kg		1.4 U	1.4 U	1.4 U	0.15 U	0.15 U	0.14 U	0.16 U	1.4 U	0.16 U	1.4 U	0.17 U	0.15 U	0.14 U	1.4 U	1.4 U	0.14 U	0.14 U	1.4 U	1.4 U	0.14 U
3,3'-Dichlorobenzidine 4-Nitroaniline	mg/kg mg/kg	5.1	0.7 U 1.7 U	0.71 U 1.8 U	0.71 U 1.8 U	0.073 U 0.18 U	0.077 U 0.19 U	0.071 U 0.18 U	0.019 J 0.2 U	0.72 U 1.8 U	0.08 U 0.2 U	0.69 U 1.7 U	0.083 U 0.21 U	0.073 U 0.18 U	0.071 U 0.18 U	0.69 U 1.7 U	0.72 U 1.8 U	0.072 U 0.18 U	0.069 U 0.17 U	0.71 U 1.8 U	0.72 U 1.8 U	0.071 U 0.18 U
Acenaphthene	mg/kg	45,000	0.43	0.094	0.061	0.18 U	0.0078 U	0.11	0.026	0.35	0.015	0.071 U	0.056	0.0074 U	0.18 U	0.0022 J	0.036	0.0072 U	0.17 U	0.05 J	0.018 J	0.18 0
Acenaphthylene	mg/kg	45,000	0.025	0.14	2.3	0.0011 J	0.0078 U	0.0046 J	0.15	0.24	0.035	0.0051 J	0.049	0.0023 J	0.0033 J	0.01	0.0069 J	0.0044 J	0.00096 J	0.075	0.16	0.023
Acetophenone	mg/kg	120,000	0.7 U	0.71 U	0.71 U	0.073 U	0.077 U	0.071 U	0.08 U	0.72 U	0.08 U	0.69 U	0.083 U	0.073 U	0.071 U	0.69 U	0.72 U	0.072 U	0.069 U	0.71 U	0.72 U	0.071 U
Anthracene	mg/kg	230,000	0.11	1.1	4.4	0.0014 J	0.0078 U	0.021	0.21	1.8	0.092	0.071 U	0.16	0.002 J	0.0062 J	0.0083	0.027	0.0092	0.0011 J	0.24	0.23	0.083
Benz[a]anthracene Benzaldehyde	mg/kg mg/kg	120,000	0.88 0.7 U	<b>3.9</b> 0.71 U	<b>9.7</b> 0.71 U	0.012 0.073 R	0.0078 U 0.077 R	<b>0.19</b> 0.071 U	0.83 0.026 J	<b>4.5</b> 0.72 U	0.31 0.08 U	0.071 U 0.69 U	0.5 0.022 J	0.01 0.073 U	<b>0.019</b> 0.071 U	0.032 0.69 R	<b>0.29 J</b> 0.72 R	0.02 0.072 UJ	0.0031 J 0.069 UJ	1.1 0.71 UJ	<b>1.2 J</b> 0.72 UJ	0.49 0.071 R
Benzo[a]pyrene	mg/kg	2.1	1.6	2.9	8	0.027	0.0006 J	0.4	0.86	2.9	0.31	0.0077 J	0.49	0.013	0.016	0.068 J	0.35 J	0.026	0.0036 J	1.2	1 J	0.8
Benzo[b]fluoranthene	mg/kg	21	2.2	6.4	13	0.034	0.0078 U	0.47	1.7	6.9	0.6	0.063 J	0.71	0.025	0.039	0.2 J	0.68 J	0.07	0.0085	2.4 J	3 J	1
Benzo[g,h,i]perylene	mg/kg	-	0.64	0.86	3	0.026	0.0078 U	0.17	0.25	0.82	0.12	0.012 J	0.31	0.0059 J	0.0056 J	0.056 J	0.12 J	0.0096	0.0069 U	0.4	0.44 J	0.43
Benzo[k]fluoranthene	mg/kg	210 160	<b>0.68</b> 0.7 U	5.2 0.71 U	<b>3.8</b> 0.71 U	0.011 0.068 B	0.0078 U 0.077 U	0.17 0.025 J	1.5 0.019 J	6 0.18 J	0.52 0.019 J	<b>0.051 J</b> 0.69 U	0.19 0.018 J	<b>0.022</b> 0.073 U	0.032 0.071 U	<b>0.16 J</b> 0.69 U	<b>0.23 J</b> 0.72 U	<b>0.056</b> 0.072 U	0.0069 J 0.069 U	<b>0.78 J</b> 0.71 U	<b>2.4 J</b> 0.72 U	0.31 0.055 B
bis(2-Ethylhexyl)phthalate Carbazole	mg/kg mg/kg	100	0.7 U	0.71 U	0.71 U 0.71 U	0.068 B 0.073 U	0.077 U	0.025 J 0.071 U	0.019 J	0.18 J 10.4	0.019 J	0.69 U	0.018 J 0.024 J	0.073 U	0.071 U	0.69 U	0.72 U	0.072 U 0.072 U	0.069 U	0.71 U	0.72 U	0.055 B 0.03 J
Chrysene	mg/kg	2,100	0.89	4.3	9.4	0.014	0.0005 J	0.18	0.78	4.1	0.3	0.071 U	0.48	0.013	0.02	0.08	0.35 J	0.027	0.0037 J	1	1.1 J	0.43
Dibenz[a,h]anthracene	mg/kg	2.1	0.46	0.44	1.2	0.0066 J	0.0078 U	0.07	0.098	0.54	0.051	0.071 U	0.094	0.0074 U	0.002 J	0.019 J	0.048 J	0.0034 J	0.0069 U	0.21	0.18 J	0.17
Diethylphthalate	mg/kg	660,000	0.7 U	0.71 U	0.71 U	0.073 U	0.077 U	0.071 U	0.08 U	0.72 U	0.08 U	0.69 U	0.083 U	0.073 U	0.071 U	0.69 U	0.72 U	0.072 U	0.069 U	0.71 U	0.72 U	0.071 U
Di-n-butylphthalate Di-n-ocytlphthalate	mg/kg mg/kg	82,000 8,200	0.7 U 0.7 U	0.71 U 0.71 U	0.71 U 0.71 U	0.073 U 0.073 U	0.077 U 0.077 U	0.071 U 0.071 U	0.08 U 0.08 U	0.72 U 0.72 U	0.08 U 0.08 U	0.69 U 0.69 U	0.083 U 0.083 U	0.073 U 0.073 U	2.6 0.071 U	0.69 U 0.69 U	0.72 U 0.72 U	0.072 U 0.072 U	0.069 U 0.069 U	0.71 U 0.71 U	0.72 U 0.72 U	0.017 B 0.071 U
Fluoranthene		30,000	0.70	6.5	31.7	0.073 U	0.077 U	0.071 U <b>0.16</b>	1.7	8.8	0.08 U	0.69 0	0.083 U	0.073 U 0.014	0.071 0	0.69 U 0.047	0.72 U 0.32 J	0.072 U	0.069 U 0.0033 J	1.8	2.1	0.071 U
Fluorene	mg/kg		0.051	0.032	0.13	0.0075 U	0.0078 U	0.015	0.072	0.31	0.019	0.071 U	0.051	0.0011 J	0.002 J	0.0014 J	0.0047 J	0.00069 J	0.0069 U	0.035	0.029	0.03
Indeno[1,2,3-c,d]pyrene	mg/kg		0.82	1	3.4	0.02	0.0078 U	0.19	0.26	1.1	0.13	0.071 U	0.28	0.0051 J	0.0062 J	0.04 J	0.12 J	0.01	0.0069 U	0.4	0.44 J	0.43
Naphthalene	mg/kg	<del> </del>	0.27	0.48	1	0.005 B	0.0017 B	0.081	0.56	0.3	0.075	0.071 U	0.07	0.012 B	0.018	0.016 J	0.024 J	0.0093	0.0069 U	0.12 J	0.19 J	0.088 J
N-Nitrosodiphenylamine Pentachlorophenol	mg/kg	<del> </del>	0.7 U 1.7 U	0.71 U 1.8 U	0.71 U 1.8 U	0.073 U 0.18 U	0.077 U 0.19 U	0.071 U 0.18 U	0.08 U 0.2 U	0.21 J 1.8 U	0.08 U 0.2 U	<b>0.27 J</b> 1.7 U	0.083 U 0.21 U	0.073 U 0.18 U	0.071 U 0.18 U	0.69 U 1.7 U	0.72 U 1.8 U	0.072 U 0.18 UJ	0.069 U 0.17 UJ	0.71 U 1.8 UJ	0.72 U 1.8 UJ	0.071 U 0.18 U
Pentachiorophenoi Phenanthrene	mg/kg mg/kg		0.53	4.7	8.2	0.18 U 0.0073 J	0.19 U 0.0021 J	0.18 U	0.2 0	7.9	0.2 0	0.49	0.21 U 0.61	0.18 U	0.18 U	0.022	0.077	0.18 UJ 0.018	0.17 UJ 0.0012 J	0.98	0.65	0.18 U
Phenol		250,000	0.7 U	0.71 U	0.71 U	0.073 U	0.077 U	0.071 U	0.08 U	0.72 U	0.08 U	0.69 U	0.083 U	0.073 U	0.071 U	0.69 U	0.72 U	0.072 U	0.069 U	0.71 U	0.72 U	0.071 U
Pyrene		23,000	0.85	5.1	26.2	0.014	0.0013 J	0.16	2	6.2	0.47	0.11	0.91	0.012	0.023	0.05	0.34 J	0.026	0.0034 J	1.5	1.4	0.59
			_				_															
PCBs	mg/kg		N/A	0.018 U	N/A	0.019 U	N/A	N/A	0.02 U	0.018 U	N/A	0.018 U	0.021 U	N/A	0.018 U	0.17 U	N/A	0.018 U	N/A	0.18 U	N/A	0.018 U
Aroclor 1242			N/A	0.057 0.018 U	N/A N/A	0.019 U 0.019 U	N/A N/A	N/A N/A	0.02 U 0.02 U	0.018 U 0.018 U	N/A N/A	0.018 U 0.018 U	0.021 U 0.021 U	N/A N/A	0.018 U 0.018 U	0.17 U 0.17 U	N/A N/A	0.018 U 0.018 U	N/A N/A	0.18 U 0.18 U	N/A N/A	0.018 U 0.051
Aroclor 1242 Aroclor 1248	mg/kg		N/A		11/71		N/A	N/A	0.02 U	0.018 U	N/A N/A	0.018 U	0.021 U	N/A N/A	0.018 U	0.17 U	N/A	0.018 UJ	N/A	0.18 UJ	N/A	0.051 0.018 U
Aroclor 1242	mg/kg mg/kg	0.97	N/A N/A	0.018 U	N/A	0.028	13/73															
Aroclor 1242 Aroclor 1248 Aroclor 1254	mg/kg	0.97			N/A N/A	0.028 0.019 U	N/A	N/A	0.02 U	0.018 U	N/A	0.018 U	0.021 U	N/A	0.018 U	0.17 U	N/A	0.018 U	N/A	0.18 U	N/A	0.018 U
Aroclor 1242 Aroclor 1248 Aroclor 1254 Aroclor 1260 Aroclor 1262 Aroclor 1268	mg/kg mg/kg mg/kg mg/kg mg/kg	0.97 0.99	N/A N/A N/A	0.018 U 0.018 U 0.018 U	N/A N/A	0.019 U 0.019 U	N/A N/A	N/A N/A	0.02 U	0.018 U	N/A	0.018 U	0.021 U	N/A	0.018 U	0.17 U	N/A	0.011 J	N/A	0.18 UJ	N/A	0.018 U
Aroclor 1242 Aroclor 1248 Aroclor 1254 Aroclor 1260 Aroclor 1262 Aroclor 1268 PCBs (total)	mg/kg mg/kg mg/kg mg/kg	0.97 0.99	N/A N/A	0.018 U 0.018 U	N/A	0.019 U	N/A	N/A														
Aroclor 1242 Aroclor 1248 Aroclor 1254 Aroclor 1260 Aroclor 1262 Aroclor 1268 PCBs (total) TPH/Oil & Grease	mg/kg mg/kg mg/kg mg/kg mg/kg mg/kg	0.97 0.99 0.97	N/A N/A N/A N/A	0.018 U 0.018 U 0.018 U 0.057 J	N/A N/A N/A	0.019 U 0.019 U 0.028 J	N/A N/A N/A	N/A N/A N/A	0.02 U 0.18 U	0.018 U 0.16 U	N/A N/A	0.018 U 0.16 U	0.021 U 0.19 U	N/A N/A	0.018 U 0.16 U	0.17 U 1.6 U	N/A N/A	<b>0.011 J</b> 0.16 U	N/A N/A	0.18 UJ 1.6 U	N/A N/A	0.018 U 0.051 J
Aroclor 1242 Aroclor 1248 Aroclor 1254 Aroclor 1260 Aroclor 1262 Aroclor 1268 PCBs (total) TPH/Oil & Grease Diesel Range Organics	mg/kg mg/kg mg/kg mg/kg mg/kg mg/kg	0.97 0.99 0.97	N/A N/A N/A N/A	0.018 U 0.018 U 0.018 U 0.057 J	N/A N/A N/A	0.019 U 0.019 U 0.028 J	N/A N/A N/A	N/A N/A N/A 26.2	0.02 U 0.18 U 29.9	0.018 U 0.16 U	N/A N/A 27.3	0.018 U 0.16 U 2,030	0.021 U 0.19 U 37.1	N/A N/A 322	0.018 U 0.16 U 87.3	0.17 U 1.6 U	N/A N/A	0.011 J 0.16 U	N/A N/A 2.6 B	0.18 UJ 1.6 U 761 J	N/A N/A	0.018 U 0.051 J 95.5
Aroclor 1242 Aroclor 1248 Aroclor 1254 Aroclor 1260 Aroclor 1262 Aroclor 1268 PCBs (total) TPH/Oil & Grease	mg/kg mg/kg mg/kg mg/kg mg/kg mg/kg mg/kg	0.97 0.99 0.97	N/A N/A N/A N/A	0.018 U 0.018 U 0.018 U 0.057 J	N/A N/A N/A	0.019 U 0.019 U 0.028 J	N/A N/A N/A	N/A N/A N/A	0.02 U 0.18 U	0.018 U 0.16 U	N/A N/A	0.018 U 0.16 U	0.021 U 0.19 U	N/A N/A	0.018 U 0.16 U	0.17 U 1.6 U	N/A N/A	<b>0.011 J</b> 0.16 U	N/A N/A	0.18 UJ 1.6 U	N/A N/A	0.018 U 0.051 J

### Detections in bold

Values in red indicate an exceedance of the Project Action Limit (PAL)

N/A indicates that the parameter was not analyzed for this sample

\* indicates non-validated data

^ PAH compounds were analyzed via SIM

Not included in SLRA due to excavation

U: This analyte was not detected in the sample. The numeric value represents the sample quantitation/detection limit.

									nmary of Organics										
Parameter	Units	PAL	B21-073-SB-5	B21-073-SB-10*		B21-074-SB-9	B22-023-SB-1*	B22-023-SB-9*	B22-023-SB-10*	B22-024-SB-1*	B22-024-SB-4*	B22-025-SB-4*	B22-026-SB-1*	B22-026-SB-9*	B22-027-SB-1*	B22-027-SB-5*	B22-028-SB-1*	B22-029-SB-1*	B22-029-SB-6*
	Cints	TAL	7/25/2018	7/25/2018	7/25/2018	7/25/2018	5/23/2016	5/23/2016	5/23/2016	5/23/2016	5/23/2016	5/23/2016	5/23/2016	5/23/2016	5/24/2016	5/24/2016	5/24/2016	5/24/2016	5/24/2016
Volatile Organic Compounds																			
1,1,1-Trichloroethane	mg/kg	36,000	N/A	N/A	N/A	0.0047 U	0.0049 U	0.0054 U	N/A	0.087	0.0063 U	0.0078 U	0.0056 U	0.0061 U	0.0064 U	0.0058 U	0.0066 U	0.0068 U	0.006 U
1,1,2-Trichloro-1,2,2-Trifluoroethane	mg/kg	170,000	N/A	N/A	N/A	0.047 UJ	0.049 U	0.054 U	N/A	0.05 U	0.063 U	0.078 U	0.056 U	0.061 U	0.064 U	0.058 U	0.066 U	0.068 U	0.06 U
1,1-Dichloroethane 1,1-Dichloroethene	mg/kg	1,000	N/A N/A	N/A N/A	N/A N/A	0.0047 U 0.0047 U	0.0049 U 0.0049 U	0.0054 U 0.0054 U	N/A N/A	0.005 U 0.005 U	0.0063 U 0.0063 U	0.0078 U 0.0078 U	0.0056 U 0.0056 U	0.0061 U 0.0061 U	0.0064 U 0.0064 U	0.0058 U 0.0058 U	0.0066 U 0.0066 U	0.0068 U 0.0068 U	0.006 U 0.006 U
1,2,3-Trichlorobenzene	mg/kg mg/kg	930	N/A	N/A	N/A	0.0047 U	0.0049 U	0.0054 U	N/A	0.005 U	0.0063 U	0.0078 U	0.0056 U	0.0061 U	0.0064 U	0.0058 U	0.0066 U	0.0068 U	0.006 U
1,2-Dichloroethane	mg/kg	2	N/A	N/A	N/A	0.0047 U	0.0049 U	0.0054 U	N/A	0.005 U	0.0063 U	0.0078 U	0.0056 U	0.0061 U	0.0064 U	0.0058 U	0.0066 U	0.0068 U	0.006 U
1,2-Dichloroethene (Total)	mg/kg	2,300	N/A	N/A	N/A	0.0094 U	0.0098 U	0.011 U	N/A	0.01 U	0.013 U	0.016 U	0.011 U	0.012 U	0.013 U	0.012 U	0.013 U	0.014 U	0.012 U
2-Butanone (MEK)	mg/kg	190,000	N/A	N/A	N/A	0.0094 U	0.0098 U	0.011 U	N/A	0.01 U	0.013 U	0.016 U	0.011 U	0.0038 J	0.013 U	0.012 U	0.013 U	0.014 U	0.012 U
2-Hexanone	mg/kg	1,300	N/A	N/A	N/A	0.0094 U	0.0098 U	0.011 U	N/A	0.01 U	0.013 U	0.016 U	0.011 U	0.012 U	0.013 U	0.012 U	0.013 U	0.014 U	0.012 U
4-Methyl-2-pentanone (MIBK)	mg/kg	56,000	N/A	N/A	N/A	0.0094 U	0.0098 U	0.011 U	N/A	0.01 U	0.013 U	0.016 U	0.011 U	0.012 U	0.013 U	0.012 U	0.013 U	0.014 U	0.012 U
Acetone	mg/kg	670,000	N/A	N/A	N/A	0.012	0.0098 U	0.0087 J	N/A	0.01 U	0.013 U	0.016 U	0.011 U	0.012 U	0.013 U	0.012 U	0.013 U	0.014 U	0.012 U
Benzene	mg/kg	5.1	N/A	N/A	N/A	0.0047 U	0.002 J	0.0052 J	N/A	0.005 U	0.0063 U	0.0078 U	0.0056 U	0.0061 U	0.0022 J	0.0058 U	0.0066 U	0.0068 U	0.006 U
Carbon tetrachloride Chloroform	mg/kg	2.9	N/A	N/A N/A	N/A	0.0047 U 0.0047 U	0.0049 U 0.0049 U	0.0054 U 0.0054 U	N/A N/A	0.005 U 0.005 U	0.0063 U 0.0063 U	0.0078 U 0.0078 U	0.0056 U 0.0056 U	0.0061 U 0.0061 U	0.0064 U 0.0064 U	0.0058 U 0.0058 U	0.0066 U 0.0066 U	0.0068 U 0.0068 U	0.006 U 0.006 U
cis-1,2-Dichloroethene	mg/kg mg/kg	2,300	N/A N/A	N/A N/A	N/A N/A	0.0047 U	0.0049 U	0.0054 U	N/A N/A	0.005 U	0.0063 U	0.0078 U	0.0056 U	0.0061 U	0.0064 U	0.0058 U	0.0066 U	0.0068 U	0.006 U
Cyclohexane	mg/kg	27,000	N/A	N/A	N/A	0.0047 U	0.0049 U	0.0034 C	N/A	0.003 U	0.013 U	0.0078 U	0.0030 C	0.012 U	0.0004 U	0.012 U	0.013 U	0.0008 U	0.000 U
Ethylbenzene	mg/kg	25	N/A	N/A	N/A	0.0047 U	0.0049 U	0.0053 J	N/A	0.005 U	0.0063 U	0.0078 U	0.0056 U	0.0061 U	0.0064 U	0.0058 U	0.0066 U	0.0068 U	0.006 U
Isopropylbenzene	mg/kg	9,900	N/A	N/A	N/A	0.0047 U	0.0049 U	0.0054 U	N/A	0.005 U	0.0063 U	0.0078 U	0.0056 U	0.0061 U	0.0064 U	0.0058 U	0.0066 U	0.0068 U	0.006 U
Methyl Acetate	mg/kg	1,200,000	N/A	N/A	N/A	0.047 U	0.049 U	0.054 U	N/A	0.05 U	0.063 U	0.078 U	0.056 U	0.061 U	0.064 U	0.058 U	0.066 U	0.068 U	0.06 U
Styrene	mg/kg	35,000	N/A	N/A	N/A	0.0047 U	0.0049 U	0.0054 U	N/A	0.005 U	0.0063 U	0.0078 U	0.0056 U	0.0061 U	0.0064 U	0.0058 U	0.0066 U	0.0068 U	0.006 U
Tetrachloroethene	mg/kg	100	N/A	N/A	N/A	0.0047 U	0.0049 U	0.0054 U	N/A	0.005 U	0.0063 U	0.0078 U	0.0056 U	0.0061 U	0.0064 U	0.0058 U	0.0066 U	0.0068 U	0.006 U
Toluene	mg/kg	47,000	N/A	N/A	N/A	0.0047 U	0.0049 U	0.0089	N/A	0.0016 J	0.0026 J	0.0078 U	0.0056 U	0.0025 J	0.0064 U	0.0058 U	0.0066 U	0.0068 U	0.006 U
trans-1,2-Dichloroethene	mg/kg	23,000	N/A	N/A	N/A	0.0047 U	0.0049 U	0.0054 U	N/A	0.005 U	0.0063 U	0.0078 U	0.0056 U	0.0061 U	0.0064 U	0.0058 U	0.0066 U	0.0068 U	0.006 U
Trichloroethene	mg/kg	6	N/A	N/A	N/A	0.0047 U	0.0049 U	0.0054 U	N/A	0.005 U	0.0063 U	0.0078 U	0.0056 U	0.0061 U	0.0064 U	0.0058 U	0.0066 U	0.0068 U	0.006 U
Vinyl chloride Xylenes	mg/kg mg/kg	2,800	N/A N/A	N/A N/A	N/A N/A	0.0047 U 0.014 U	0.0049 U 0.015 U	0.0054 U 0.0056 J	N/A N/A	0.005 U 0.015 U	0.0063 U 0.019 U	0.0078 U 0.023 U	0.0056 U 0.017 U	0.0061 U 0.018 U	0.0064 U 0.019 U	0.0058 U 0.017 U	0.0066 U 0.02 U	0.0068 U 0.02 U	0.006 U 0.018 U
Semi-Volatile Organic Compounds^	mg/Kg	2,000	IN/A	IN/A	IN/A	0.014 U	0.013 U	0.000 J	IN/A	0.015 U	0.019 U	0.023 U	0.01/0	0.018 U	0.019 U	0.017 U	0.02 U	0.02 U	0.010 U
1,1-Biphenyl	mg/kg	200	0.72 U	N/A	0.72 U	0.78 U	0.078 U	0.047 J	N/A	0.021 J	0.036 J	0.022 J	0.031 J	0.074 U	0.079 U	0.072 U	0.077 U	0.073 U	0.074 U
1,2,4,5-Tetrachlorobenzene	mg/kg	350	0.72 U	N/A	0.72 U	0.78 U	0.078 U	0.072 U	N/A	0.077 U	0.077 U	0.07 U	0.076 U	0.074 U	0.079 U	0.072 U	0.077 U	0.073 U	0.074 U
2,4-Dimethylphenol	mg/kg	16,000	0.72 U	N/A	0.72 U	0.78 U	0.078 U	0.072 U	N/A	0.077 U	0.077 U	0.024 J	0.076 U	0.074 U	0.079 U	0.072 U	0.077 U	0.073 U	0.074 U
2-Chloronaphthalene	mg/kg	60,000	0.72 U	N/A	0.72 U	0.78 U	0.078 U	0.072 U	N/A	0.077 U	0.077 U	0.07 U	0.076 U	0.06 J	0.079 U	0.072 U	0.077 U	0.073 U	0.074 U
2-Methylnaphthalene	mg/kg	3,000	0.21	N/A	0.91	0.31	0.061 J	0.046 J	N/A	0.049	0.052 J	0.024	0.26	0.02	0.0064 J	0.012	0.078 U	0.0074 U	0.04
2-Methylphenol	mg/kg	41,000	0.72 U	N/A	0.72 U	0.78 U	0.078 U	0.072 U	N/A	0.077 U	0.077 U	0.07 U	0.076 U	0.074 U	0.079 U	0.072 U	0.077 U	0.073 U	0.074 U
3&4-Methylphenol(m&p Cresol)	mg/kg	41,000	1.4 U	N/A	1.4 U	1.6 U	0.16 U	0.14 U	N/A	0.15 U	0.15 U	0.14 U	0.15 U	0.15 U	0.16 U	0.14 U	0.15 U	0.15 U	0.15 U
3,3'-Dichlorobenzidine	mg/kg	5.1	0.72 U	N/A	0.72 U	0.78 U	0.078 U	0.072 U	N/A	0.077 U	0.077 U	0.07 U	0.076 U	0.074 U	0.079 U	0.072 U	0.077 U	0.073 U	0.074 U
4-Nitroaniline Acenaphthene	mg/kg mg/kg	110 45,000	1.8 U <b>0.58</b>	N/A N/A	1.8 U <b>0.13</b>	2 U 1.4	0.2 U 0.0075 J	0.18 U <b>0.45</b>	N/A N/A	0.19 U 0.0077 J	0.19 U <b>0.15</b>	0.17 U 0.011	0.19 U 0.012	0.19 U 0.0016 J	0.2 U 0.008 U	0.18 U 0.012	0.19 U 0.078 U	0.18 U 0.0074 U	0.19 U <b>0.042</b>
Acenaphthylene	mg/kg	45,000	0.19	N/A	3.6	0.058	0.0075 3	0.45	N/A	0.00773	0.15	0.011	0.012	0.0016 3	0.008 U	0.012 0.0018 J	0.078 U	0.0074 U	0.042
Acetophenone	mg/kg	120,000	0.72 U	N/A	0.72 U	0.78 U	0.078 U	0.072 U	N/A	0.077 U	0.077 U	0.013 0.07 U	0.03 J	0.074 U	0.079 U	0.072 U	0.03 J	0.074 U	0.033 0.074 U
Anthracene	mg/kg	230,000	0.36	N/A	0.25	0.47	0.13	2	N/A	0.068	0.92	0.028	0.22	0.017	0.0012 J	0.083	0.032 J	0.0016 J	0.37
Benz[a]anthracene	mg/kg	21	1.3	N/A	0.29	2.5	0.51	4.9	0.8	0.38	2.6	0.079	1.1	0.039	0.0044 J	0.13	0.074 J	0.011	2.2
Benzaldehyde	mg/kg	120,000	0.72 R	N/A	0.72 R	0.78 R	0.49	0.072 U	N/A	0.11	0.035 J	0.07 U	0.058 J	0.019 J	0.079 U	0.072 U	0.064 J	0.073 U	0.074 U
Benzo[a]pyrene	mg/kg	2.1	2.4	0.96	0.63	4.8	0.43	3.5	0.57	0.27	1.7	0.085	0.88	0.03	0.003 J	0.11	0.089	0.0099	1.2
Benzo[b]fluoranthene	mg/kg	21	3.1	N/A	1.4	5.7	1	5.6	1.3	0.68	3.6	0.25	1.5	0.073	0.008	0.28	0.35	0.029	3.2
Benzo[g,h,i]perylene	mg/kg	210	0.99	N/A	0.37	1.4	0.27	1.8	N/A	0.14	0.89	0.047	0.36	0.016	0.0016 J	0.048	0.073 J	0.0046 J	0.35
Benzo[k]fluoranthene	mg/kg	210	1.2 0.72 U	N/A N/A	<b>0.5</b> 0.72 U	2.2 0.78 U	0.87	1.9 0.072 U	N/A N/A	0.59 0.15	3.1 0.049 J	0.21 0.015 J	<b>0.49</b> 0.076 U	0.063 0.074 U	0.007 J 0.079 U	<b>0.24</b> 0.072 U	0.31 0.82	0.026 0.073 U	3.2 0.074 U
bis(2-Ethylhexyl)phthalate	mg/kg	160	0.72 U	N/A N/A	0.72 U	0.78 U	0.14 0.045 J	0.072 0	N/A N/A	0.15 0.061 J	0.049 J 0.19	0.015 J 0.07 U	0.076 U	0.074 U	0.079 U	0.072 U 0.032 J	0.82 0.018 J	0.073 U	0.074 U
Carbazole Chrysene	mg/kg mg/kg	2,100	1.2	N/A N/A	0.72 U	2.2	0.045 J 0.47	4.4	N/A N/A	0.061 J	2.1	0.07 0	0.036 J	0.074 U	0.079 U 0.0046 J	0.032 J 0.14	0.018 J	0.073 U	0.05 J 1.4
Dibenz[a,h]anthracene	mg/kg		0.56	N/A	0.17	1	0.11	0.84	0.16	0.068	0.41	0.021	0.16	0.047 0.0061 J	0.0040 J	0.016	0.022 J	0.013	0.2
Diethylphthalate	mg/kg	660,000	0.72 U	N/A	0.72 U	0.78 U	0.078 U	0.072 U	N/A	0.077 U	0.077 U	0.07 U	0.076 U	0.074 U	0.079 U	0.072 U	0.077 U	0.073 U	0.074 U
Di-n-butylphthalate	mg/kg		0.72 U	N/A	0.72 U	0.78 U	0.078 U	0.072 U	N/A	0.077 U	0.077 U	0.07 U	0.076 U	0.074 U	0.079 U	0.072 U	0.095	0.073 U	0.074 U
Di-n-ocytlphthalate	mg/kg		0.72 U	N/A	0.72 U	0.78 U	0.031 J	0.072 U	N/A	0.05 J	0.077 U	0.07 U	0.076 U	0.074 U	0.079 U	0.072 U	0.077 U	0.073 U	0.074 U
Fluoranthene	mg/kg		1.9	N/A	0.29	2.7	0.86	9.8	N/A	0.69	4.4	0.085	1.4	0.083	0.0069 J	0.37	0.29	0.019	3
Fluorene	mg/kg	30,000	0.18	N/A	0.23	0.18	0.019 J	0.49	N/A	0.013	0.25	0.0055 J	0.008	0.0039 J	0.008 U	0.002 J	0.078 U	0.0074 U	0.083
Indeno[1,2,3-c,d]pyrene	mg/kg	21	1.2	N/A	0.41	2.4	0.25	1.8	N/A	0.15	0.91	0.048	0.42	0.013	0.0012 J	0.05	0.046 J	0.0051 J	0.41
Naphthalene N-Nitrosodiphenylamine	mg/kg mg/kg	8.6 470	<b>0.53 J</b> 0.72 U	N/A N/A	<b>6.6 J</b> 0.72 U	1.3 J 0.78 U	0.1 0.078 U	0.043 J 0.072 U	N/A N/A	<b>0.16</b> 0.077 U	<b>0.1</b> 0.077 U	0.043 0.07 U	0.24 0.076 U	0.076 0.074 U	0.0039 J 0.079 U	0.0075 0.072 U	0.078 U 0.077 U	0.0074 U 0.073 U	0.067 0.074 U
Pentachlorophenol	mg/kg mg/kg	4/0	1.8 U	N/A N/A	1.8 U	2 U	0.078 U	0.072 U	N/A N/A	0.077 U	0.077 U	0.07 U	0.076 U	0.074 U	0.079 U	0.072 U	0.077 U	0.073 U	0.074 U
Phenanthrene	mg/kg		1.4	N/A	0.7	2.2	0.42	8.5	N/A	0.19 0	2.9	0.069	0.19 0	0.19 0	0.0059 J	0.32	0.13	0.008	1.1
Phenol	mg/kg	250,000	0.72 U	N/A	0.72 U	0.78 U	0.078 U	0.072 U	N/A	0.077 U	0.077 U	0.07 U	0.076 U	0.074 U	0.079 U	0.072 U	0.025 J	0.073 U	0.074 U
Pyrene	mg/kg		1.8	N/A	0.22	2.7	0.75	7.2	N/A	0.52	3.2	0.072	1.1	0.072	0.0052 J	0.26	0.5	0.012	2.4
PCBs																			
Aroclor 1242	mg/kg		N/A	N/A	0.018 U	N/A	0.0569 U	N/A	N/A	0.0667 U	N/A	N/A	0.0572 U	N/A	0.0647 U	N/A	1.82 U	0.0565 U	N/A
Aroclor 1248	mg/kg		N/A	N/A	0.018 U	N/A	0.0569 U	N/A	N/A	0.0938	N/A	N/A	0.0572 U	N/A	0.0647 U	N/A	1.82 U	0.0565 U	N/A
Aroclor 1254	mg/kg		N/A	N/A	0.018 U	N/A	0.0424 J	N/A	N/A	0.0839	N/A	N/A	0.0572 U	N/A	0.0647 U	N/A	1.82 U	0.0565 U	N/A
Arcelor 1260	mg/kg	0.99	N/A	N/A	0.018 U	N/A	0.0569 U	N/A	N/A	0.0667 U	N/A	N/A	0.0572 U	N/A	0.0647 U	N/A	1.82 U	0.0565 U	N/A
Aroclor 1262 Aroclor 1268	mg/kg mg/kg	-	N/A N/A	N/A N/A	0.018 U 0.018 U	N/A N/A	0.0569 U 0.0569 U	N/A N/A	N/A N/A	<b>0.115</b> 0.0667 U	N/A N/A	N/A N/A	0.0572 U <b>0.432</b>	N/A N/A	0.0647 U 0.0647 U	N/A N/A	1.82 U <b>74.4</b>	0.0565 U 0.14	N/A N/A
PCBs (total)	mg/kg mg/kg	0.97	N/A N/A	N/A N/A	0.018 U	N/A N/A	0.0369 U	N/A N/A	N/A N/A	0.06670	N/A N/A	N/A N/A	0.432	N/A N/A	0.0647 U	N/A N/A	74.4	0.14	N/A N/A
TPH/Oil & Grease	mg/Kg	u 0.77	14/74	13/23	0.100	10/1	0.04240	IV/A	14/71	0.2727	11/13	11/21	0.752	17/73	0.00470	11/21	/ 1.1	V.17	11/74
Diesel Range Organics	mg/kg	6,200	389	N/A	238	148	138	133	N/A	71	110	134	30.6	26.1	6.4 J	14.6	560	16	44.8
Gasoline Range Organics	mg/kg		10.2 U	N/A	9.5 U	10.9 U	10.4 U	20.4	N/A	10.1 U	11.5 U	9.9 U	12.1 U	12.9 U	12.2 U	11.4 U	15.1 U	12.3 U	12.8 U
Oil & Grease	mg/kg		1,040 J-	N/A	601 J-	603 J-	N/A	N/A	N/A	N/A	N/A	N/A	N/A	N/A	N/A	N/A	N/A	N/A	N/A
Detections in bold				XX mil. 1					quantitation/detection										

### Detections in bold

Values in red indicate an exceedance of the Project Action Limit (PAL)

N/A indicates that the parameter was not analyzed for this sample

\* indicates non-validated data

^ PAH compounds were analyzed via SIM

Not included in SLRA due to excavation

U: This analyte was not detected in the sample. The numeric value represents the sample quantitation/detection limit.

		r	•		•	1	1							1	1	•			
Parameter	Units	PAL	B22-030-SB-1*	B22-030-SB-5*	B22-030-SB-10*	B22-031-SB-1*	B22-031-SB-4*	B22-031-SB-10*	B22-032-SB-1*		B22-032-SB-10*		B22-034-SB-1*	B22-059-SB-1*	B22-059-SB-4*	B22-060-SB-1*	B22-060-SB-4*	B22-062-SB-1*	B22-062-SB-4*
Volatile Organic Compounds			5/24/2016	5/24/2016	5/24/2016	5/19/2016	5/19/2016	5/19/2016	5/23/2016	5/23/2016	5/23/2016	5/24/2016	5/25/2016	5/23/2016	5/23/2016	5/23/2016	5/23/2016	5/18/2016	5/18/2016
1.1.1-Trichloroethane	mg/kg	36,000	0.0079 U	0.0082 U	N/A	0.0056 U	0.0051 U	N/A	0.0054 U	0.0045 U	N/A	0.0048 U	0.0025 U	0.0082 U	0.0074 U	0.0062 U	0.0051 U	0.0049 U	0.0062 U
1,1,2-Trichloro-1,2,2-Trifluoroethane	mg/kg	170,000	0.079 U	0.082 U	N/A	0.056 U	0.051 U	N/A	0.054 U	0.045 U	N/A	0.048 U	0.025 U	0.082 U	0.074 U	0.062 U	0.051 U	0.049 U	0.062 U
1,1-Dichloroethane	mg/kg	16	0.0079 U	0.0082 U	N/A	0.0056 U	0.0051 U	N/A	0.0054 U	0.0045 U	N/A	0.0048 U	0.0025 U	0.0082 U	0.0074 U	0.0062 U	0.0051 U	0.0049 U	0.0062 U
1,1-Dichloroethene	mg/kg	1,000	0.0079 U	0.0082 U	N/A	0.0056 U	0.0051 U	N/A	0.0054 U	0.0045 U	N/A	0.0048 U	0.0025 U	0.0082 U	0.0074 U	0.0062 U	0.0051 U	0.0049 U	0.0062 U
1,2,3-Trichlorobenzene	mg/kg	930	0.0079 U	0.0082 U	N/A	0.0056 U	0.0051 U	N/A	0.0054 U	0.0045 U	N/A	0.0048 U	0.0025 U	0.0082 U	0.0074 U	0.0015 J	0.0051 U	0.0049 U	0.0062 U
1,2-Dichloroethane	mg/kg	2	0.0079 U	0.0082 U	N/A	0.0056 U	0.0051 U	N/A	0.0054 U	0.0045 U	N/A	0.0048 U	0.0025 U	0.0082 U	0.0074 U	0.0062 U	0.0051 U	0.0049 U	0.0062 U
1,2-Dichloroethene (Total)	mg/kg	2,300	0.016 U	0.016 U	N/A	0.011 U	0.01 U	N/A	0.011 U	0.009 U	N/A	0.0096 U	0.005 U	0.016 U	0.015 U	0.012 U	0.01 U	0.0098 U	0.012 U
2-Butanone (MEK) 2-Hexanone	mg/kg mg/kg	1,300	0.016 U 0.016 U	0.016 U 0.016 U	N/A N/A	0.011 U 0.011 U	0.01 U 0.01 U	N/A N/A	0.011 U 0.011 U	0.0026 J 0.009 U	N/A N/A	0.0096 U 0.0096 U	0.005 U 0.005 U	0.016 U 0.016 U	0.015 U 0.015 U	0.012 U 0.012 U	0.01 U 0.01 U	0.0098 U 0.0098 U	0.012 U 0.012 U
4-Methyl-2-pentanone (MIBK)	mg/kg	56,000	0.016 U	0.016 U	N/A	0.011 U	0.01 U	N/A	0.011 U	0.009 U	N/A	0.0096 U	0.005 U	0.016 U	0.015 U	0.012 U	0.01 U	0.0098 U	0.012 U
Acetone	mg/kg	670,000	0.016 U	0.016 U	N/A	0.0096 J	0.01	N/A	0.011 U	0.009 U	N/A	0.0096 U	0.005 U	0.016 U	0.015 U	0.012 U	0.01 U	0.0098 U	0.012 U
Benzene	mg/kg	5.1	0.0035 J	0.0082 U	N/A	0.0056 U	0.0051 U	N/A	0.0054 U	0.0045 U	N/A	0.0048 U	0.0025 U	0.0082 U	0.0074 U	0.0062 U	0.0051 U	0.0049 U	0.0062 U
Carbon tetrachloride	mg/kg	2.9	0.0079 U	0.0082 U	N/A	0.0056 U	0.0051 U	N/A	0.0054 U	0.0045 U	N/A	0.0048 U	0.0025 U	0.0082 U	0.0074 U	0.0062 U	0.0051 U	0.0049 U	0.0062 U
Chloroform	mg/kg	1.4	0.0079 U	0.0082 U	N/A	0.0056 U	0.0051 U	N/A	0.0054 U	0.0045 U	N/A	0.0048 U	0.0025 U	0.0082 U	0.0074 U	0.0062 U	0.0051 U	0.0049 U	0.0062 U
cis-1,2-Dichloroethene	mg/kg	2,300	0.0079 U	0.0082 U	N/A	0.0056 U	0.0051 U	N/A	0.0054 U	0.0045 U	N/A	0.0048 U	0.0025 U	0.0082 U	0.0074 U	0.0062 U	0.0051 U	0.0049 U	0.0062 U
Cyclohexane Ethylbenzene	mg/kg mg/kg	27,000 25	0.016 U 0.0079 U	0.016 U 0.0082 U	N/A N/A	0.011 U 0.0056 U	0.01 U 0.0051 U	N/A N/A	0.011 U 0.0054 U	0.009 U 0.0022 J	N/A N/A	0.0096 U 0.0048 U	0.005 U 0.0025 U	0.016 U 0.0082 U	0.015 U 0.0074 U	0.012 U 0.0047 J	0.01 U 0.0051 U	0.0098 U 0.0049 U	0.012 U 0.0062 U
Isopropylbenzene	mg/kg	9,900	0.0079 U	0.0082 U	N/A	0.0056 U	0.0051 U	N/A	0.0054 U	0.0022 J	N/A	0.0048 U	0.0025 U	0.0082 U	0.0074 U	0.00473	0.0051 U	0.0049 U	0.0062 U
Methyl Acetate	mg/kg	1,200,000	0.079 U	0.082 U	N/A	0.056 U	0.0031 U	N/A	0.054 U	0.045 U	N/A	0.048 U	0.025 U	0.082 U	0.0074 U	0.062 U	0.051 U	0.049 U	0.062 U
Styrene	mg/kg	35,000	0.0079 U	0.0082 U	N/A	0.0056 U	0.0051 U	N/A	0.0054 U	0.0045 U	N/A	0.0048 U	0.0025 U	0.0082 U	0.0074 U	0.0062 U	0.0051 U	0.0049 U	0.0062 U
Tetrachloroethene	mg/kg	100	0.0079 U	0.0082 U	N/A	0.0056 U	0.0051 U	N/A	0.0054 U	0.0045 U	N/A	0.0048 U	0.0025 U	0.0082 U	0.0074 U	0.0062 U	0.0051 U	0.0049 U	0.0062 U
Toluene	mg/kg	47,000	0.0079 U	0.0082 U	N/A	0.0056 U	0.0051 U	N/A	0.0054 U	0.0038 J	N/A	0.0048 U	0.0025 U	0.0082 U	0.0074 U	0.0028 J	0.0051 U	0.0049 U	0.0062 U
trans-1,2-Dichloroethene	mg/kg	23,000	0.0079 U	0.0082 U	N/A	0.0056 U	0.0051 U	N/A	0.0054 U	0.0045 U	N/A	0.0048 U	0.0025 U	0.0082 U	0.0074 U	0.0062 U	0.0051 U	0.0049 U	0.0062 U
Trichloroethene Vinyl chloride	mg/kg mg/kg	1.7	0.0079 U 0.0079 U	0.0082 U 0.0082 U	N/A N/A	0.0056 U 0.0056 U	0.0051 U 0.0051 U	N/A N/A	0.0054 U 0.0054 U	0.0045 U 0.0045 U	N/A N/A	0.0048 U 0.0048 U	0.0025 U 0.0025 U	0.0082 U 0.0082 U	0.0074 U 0.0074 U	0.0062 U 0.0062 U	0.0051 U 0.0051 U	0.0049 U 0.0049 U	0.0062 U 0.0062 U
Xylenes	mg/kg mg/kg	2,800	0.0079 U	0.0082 U	N/A N/A	0.0036 U	0.0031 U	N/A N/A	0.0034 U	0.0043 U	N/A N/A	0.0048 U	0.0023 U 0.0075 U	0.0082 U	0.0074 U 0.022 U	0.0062 0	0.0031 U	0.015 U	0.0062 U
Semi-Volatile Organic Compounds^	mg/Kg	2,000	0.024 U	0.023 0	IN/PA	0.017 0	0.015 U	19/74	0.010 U	0.01 <del>4</del> U	1V/A	0.014 0	0.0073 0	0.023 U	0.022 U	0.023	V.015 U	0.013 0	0.019 U
1,1-Biphenyl	mg/kg	200	0.073 U	0.074 U	N/A	0.07 U	0.016 J	N/A	0.069 U	0.072 U	N/A	0.074 U	0.073 U	0.076 U	0.077 U	0.096	0.071 U	0.072 U	0.076 U
1,2,4,5-Tetrachlorobenzene	mg/kg	350	0.073 U	0.023 J	N/A	0.07 U	0.071 U	N/A	0.069 U	0.072 U	N/A	0.074 U	0.073 U	0.076 U	0.077 U	0.073 U	0.071 U	0.072 U	0.076 U
2,4-Dimethylphenol	mg/kg	16,000	0.073 U	0.074 U	N/A	0.07 U	0.071 U	N/A	0.069 U	0.072 U	N/A	0.074 U	0.073 U	0.076 U	0.077 U	0.073 U	0.071 U	0.072 U	0.076 U
2-Chloronaphthalene	mg/kg	60,000	0.073 U	0.074 U	N/A	0.07 U	0.071 U	N/A	0.069 U	0.072 U	N/A	0.074 U	0.073 U	0.076 U	0.077 U	0.073 U	0.071 U	0.072 U	0.076 U
2-Methylnaphthalene	mg/kg	3,000	0.12	0.11	N/A	0.059	0.15	N/A	0.023	0.012	N/A	0.0086	0.0062 J	0.077 U	0.032	0.41	0.046	0.092	0.065 J
2-Methylphenol	mg/kg	41,000	0.073 U 0.15 U	0.074 U 0.15 U	N/A N/A	0.07 U 0.14 U	0.071 U 0.14 U	N/A	0.069 U 0.14 U	0.072 U 0.14 U	N/A	0.074 U 0.15 U	0.073 U 0.15 U	0.076 U 0.15 U	0.077 U 0.15 U	0.073 U	0.071 U 0.14 U	0.072 U	0.076 U 0.15 U
3&4-Methylphenol(m&p Cresol) 3,3'-Dichlorobenzidine	mg/kg mg/kg	41,000 5.1	0.13 U	0.13 U 0.074 U	N/A N/A	0.14 U	0.14 U	N/A N/A	0.14 U 0.069 U	0.14 U	N/A N/A	0.13 U	0.13 U	0.13 U	0.13 U 0.077 U	0.15 U 0.073 U	0.14 U	0.14 U 0.072 U	0.13 U
4-Nitroaniline	mg/kg	110	0.18 U	0.19 U	N/A	0.18 U	0.18 U	N/A	0.17 U	0.18 U	N/A	0.19 U	0.18 U	0.19 U	0.19 U	0.18 U	0.18 U	0.18 U	0.19 U
Acenaphthene	mg/kg	45,000	0.0031 J	0.0036 J	N/A	0.013	0.011	N/A	0.001 J	0.0025 J	N/A	0.003 J	0.0013 J	0.0057 J	0.018	0.08	0.012	0.01 J	0.03 J
Acenaphthylene	mg/kg	45,000	0.044	0.055	N/A	0.039	0.15	N/A	0.0063 J	0.014	N/A	0.0059 J	0.0014 J	0.015 J	0.023	0.037	0.034	0.026 J	0.023 J
Acetophenone	mg/kg	120,000	0.073 U	0.074 U	N/A	0.07 U	0.071 U	N/A	0.069 U	0.072 U	N/A	0.074 U	0.073 U	0.076 U	0.077 U	0.073 U	0.071 U	0.072 U	0.076 U
Anthracene	mg/kg	230,000	0.046	0.074	N/A	0.042	0.18	N/A	0.016	0.031	N/A	0.015	0.009	0.038 J	0.077	0.096	0.057	0.041 J	0.19
Benz[a]anthracene Benzaldehyde	mg/kg mg/kg	120,000	<b>0.25</b> 0.073 U	0.61 0.021 J	N/A N/A	<b>0.25</b> 0.07 U	<b>0.59</b> 0.071 U	N/A N/A	0.049 0.069 U	<b>0.19</b> 0.072 U	N/A N/A	0.073 0.074 U	0.044 0.073 U	0.12 0.076 U	<b>0.4</b> 0.077 U	0.39 0.073 U	<b>0.26</b> 0.071 U	<b>0.29</b> 0.072 U	1.2 0.076 U
Benzo[a]pyrene	mg/kg	2.1	0.073 0	0.021 3	0.0084 U	0.22	0.49	0.52	0.044	0.072 0	0.023	0.074 0	0.075 0	0.14	0.42	0.073 0	0.071 0	0.072 0	1.1
Benzo[b]fluoranthene	mg/kg	21	0.57	1.3	N/A	0.64	1.3	N/A	0.13	0.36	N/A	0.24	0.12	0.32	0.76	0.72	0.59	0.58	2.5
Benzo[g,h,i]perylene	mg/kg		0.11	0.24	N/A	0.16	0.24	N/A	0.037	0.097	N/A	0.067	0.052	0.078	0.25	0.11	0.088	0.21	0.49
Benzo[k]fluoranthene	mg/kg	210	0.5	1.2	N/A	0.53	1	N/A	0.11	0.32	N/A	0.21	0.11	0.28	0.74	0.62	0.51	0.56	2.4
bis(2-Ethylhexyl)phthalate	mg/kg	160	0.019 J	0.074 U	N/A	0.07 U	0.019 J	N/A	0.069 U	0.072 U	N/A	0.022 J	0.073 U	0.076 U	0.016 J	0.073 U	0.014 J	0.044 J	0.016 J
Carbazole	mg/kg	2.100	0.073 U	0.037 J	N/A	0.019 J	0.038 J	N/A	0.069 U	0.072 U	N/A	0.074 U	0.073 U	0.076 U	0.077 U	0.035 J	0.071 U	0.072 U	0.074 J
Chrysene Dibenz[a,h]anthracene	mg/kg mg/kg	2,100	0.3 0.047	0.58 0.096	N/A N/A	0.38	0.6 0.12	N/A N/A	0.078 0.013	0.18 0.037	N/A N/A	0.1 0.02	0.05 0.011	0.13 0.024 J	0.48 0.061	0.36 0.045	0.24	0.3 0.054 J	1.2 0.15
Diethylphthalate	mg/kg	660,000	0.073 U	0.074 U	N/A	0.009 0.07 U	0.071 U	N/A	0.069 U	0.072 U	N/A	0.074 U	0.073 U	0.076 U	0.077 U	0.043 0.073 U	0.031 0.071 U	0.072 U	0.076 U
Di-n-butylphthalate	mg/kg	82,000	0.073 U	0.074 U	N/A	0.07 U	0.071 U	N/A	0.069 U	0.072 U	N/A	0.074 U	0.073 U	0.076 U	0.077 U	0.073 U	0.071 U	0.072 U	0.076 U
Di-n-ocytlphthalate	mg/kg	8,200	0.073 U	0.074 U	N/A	0.07 U	0.071 U	N/A	0.069 U	0.072 U	N/A	0.023 J	0.073 U	0.076 U	0.077 U	0.073 U	0.071 U	0.072 U	0.076 U
Fluoranthene	mg/kg	30,000	0.41	0.78	N/A	0.6	1	N/A	0.12	0.36	N/A	0.14	0.06	0.16	0.66	1.1	0.46	0.44	2
Fluorene	mg/kg	30,000	0.0051 J	0.0046 J	N/A	0.0089	0.023	N/A	0.0018 J	0.0054 J	N/A	0.0026 J	0.0011 J	0.077 U	0.013	0.043	0.0083	0.008 J	0.018 J
Indeno[1,2,3-c,d]pyrene Naphthalene	mg/kg	21 8.6	0.11 0.14	0.26 0.11	N/A N/A	0.17 0.08	0.27 0.14	N/A N/A	0.032 0.11	0.092 0.021	N/A N/A	0.058 0.016	0.04	0.074 J 0.028 J	0.23 0.029	0.11 0.076	0.097 0.022	0.19 0.12	0.52 0.11
N-Nitrosodiphenylamine	mg/kg mg/kg	470	0.073 U	0.11 0.074 U	N/A N/A	0.08 0.07 U	0.14 0.071 U	N/A N/A	0.11 0.069 U	0.021 0.072 U	N/A N/A	0.016 0.074 U	0.073 U	0.028 J 0.076 U	0.029 0.077 U	0.078 U	0.022 0.071 U	0.12 0.072 U	0.11 0.076 U
Pentachlorophenol	mg/kg	4	0.075 U	0.19 U	N/A	0.18 U	0.071 C	N/A	0.17 U	0.072 U	N/A	0.19 U	0.18 U	0.19 U	0.19 U	0.18 U	0.18 U	0.072 U	0.19 U
Phenanthrene	mg/kg		0.22	0.28	N/A	0.14	0.39	N/A	0.074	0.11	N/A	0.055	0.029	0.11	0.47	1.3	0.31	0.17	0.67
Phenol	mg/kg	250,000	0.073 U	0.074 U	N/A	0.07 U	0.071 U	N/A	0.069 U	0.072 U	N/A	0.074 U	0.073 U	0.076 U	0.077 U	0.073 U	0.071 U	0.072 U	0.076 U
Pyrene	mg/kg	23,000	0.3	0.63	N/A	0.49	0.92	N/A	0.089	0.3	N/A	0.12	0.057	0.16	0.71	0.89	0.37	0.4	2
PCBs		0.05	0.0551.77	5777	N7/4	0.000577	37/4	N7/4	0.555.77	N7/4	T 87/4	0.0500.77	0.0525.**	0.054577	N7/1	0.0050.77	27/1	0.0525 **	37/4
Arcelor 1242	mg/kg	0.97	0.0571 U 0.0571 U	N/A	N/A	0.0605 U 0.042 J	N/A	N/A	0.567 U	N/A N/A	N/A	0.0598 U 0.0598 U	0.0533 U 0.0533 U	0.0547 U 0.0547 U	N/A	0.0958 U 0.0901 J	N/A	0.0522 U 0.0522 U	N/A
Aroclor 1248 Aroclor 1254	mg/kg mg/kg	0.94	0.0571 U 0.0571 U	N/A N/A	N/A N/A	0.042 J 0.0703	N/A N/A	N/A N/A	14.9 0.567 U	N/A N/A	N/A N/A	0.0598 U 0.0598 U	0.0533 U 0.0533 U	0.0547 U 0.0547 U	N/A N/A	0.0901 J 0.0958 U	N/A N/A	0.0522 U 0.0287 J	N/A N/A
Aroclor 1260	mg/kg	0.97	0.0571 U	N/A	N/A	0.0605 U	N/A	N/A	0.567 U	N/A	N/A	0.0598 U	0.0533 U	0.0547 U	N/A	0.0958 U	N/A	0.0522 U	N/A
Aroclor 1262	mg/kg	5.77	0.0571 U	N/A	N/A	0.0605 U	N/A	N/A	0.567 U	N/A	N/A	0.0598 U	0.0533 U	0.0547 U	N/A	0.0958 U	N/A	0.0499 J	N/A
Aroclor 1268	mg/kg		0.111	N/A	N/A	0.0605 U	N/A	N/A	0.567 U	N/A	N/A	0.0598 U	0.0533 U	0.0844	N/A	0.0958 U	N/A	0.0522 U	N/A
PCBs (total)	mg/kg	0.97	0.111	N/A	N/A	0.1123	N/A	N/A	14.9	N/A	N/A	0.0598 U	0.0533 U	0.0844	N/A	0.0901 J	N/A	0.0786	N/A
TPH/Oil & Grease																			
Diesel Range Organics	mg/kg	6,200	32.9	38.3	N/A	153	135	N/A	28.3	58.5	N/A	41.5	18.5	40.7	84.5	149	38.6	50.9	47.5
Gasoline Range Organics	mg/kg	6,200	13.2 U	19.9 U	N/A	10.5 U	12.4 U	N/A	10.4 U	10.4 U	N/A	10.1 U	9.3 U	17 U	18 U	37 N/A	9.9 U	9.7 U	12.7 U
Oil & Grease	mg/kg	6,200	N/A	N/A	N/A	N/A	N/A	N/A	N/A	N/A	N/A	N/A	N/A	N/A	N/A	N/A	N/A	N/A	N/A
Detections in bold				II: This analy	te was not detected i	n the comple. The	anna ani a vialina nama	acante the comple au	mtitation/datastics	a limait									

### Detections in bold

Values in red indicate an exceedance of the Project Action Limit (PAL)

N/A indicates that the parameter was not analyzed for this sample

\* indicates non-validated data

^ PAH compounds were analyzed via SIM

Not included in SLRA due to excavation

Parameter	Units	PAL	B22-067-SB-1*	B22-067-SB-7*	B22-069-SB-1*	B22-069-SB-4*	B22-071-SB-1*	B22-071-SB-4*	B22-097-SB-1*	B22-097-SB-9*	B22-099-SB-1*	B22-099-SB-7*	B22-099-SB-9.5*	B22-100-SB-1*	B22-100-SB-6*	B22-100-SB-10	B22-101-SB-1*	B22-101-SB-5*	B22-102-SB-1*
	Units	FAL	5/20/2016	5/20/2016	5/25/2016	5/25/2016	5/18/2016	5/18/2016	5/24/2016	5/24/2016	5/19/2016	5/19/2016	5/19/2016	5/18/2016	5/18/2016	5/18/2016	5/20/2016	5/20/2016	5/20/2016
Volatile Organic Compounds 1.1.1-Trichloroethane	mg/kg	36,000	0.0071 U	0.0045 U	0.27 U	0.0052 U	0.003 U	0.0037 U	0.0068 U	0.0069 U	0.0052 U	0.0055 U	N/A	0.0052 U	0.006 U	N/A	0.0052 U	0.0049 U	0.0056 U
1,1,2-Trichloro-1,2,2-Trifluoroethane	mg/kg	170,000	0.0071 U	0.045 U	2.7 U	0.0032 U	0.003 U	0.0037 U	0.068 U	0.069 U	0.0032 U	0.0055 U	N/A N/A	0.0032 U	0.006 U	N/A N/A	0.0032 U	0.0049 U	0.056 U
1,1-Dichloroethane	mg/kg	16	0.0071 U	0.0045 U	0.27 U	0.0052 U	0.003 U	0.0037 U	0.0068 U	0.0069 U	0.0052 U	0.0055 U	N/A	0.0052 U	0.006 U	N/A	0.0052 U	0.0049 U	0.0056 U
1,1-Dichloroethene	mg/kg	1,000	0.0071 U	0.0045 U	0.27 U	0.0052 U	0.003 U	0.0037 U	0.0068 U	0.0069 U	0.0052 U	0.0055 U	N/A	0.0052 U	0.006 U	N/A	0.0052 U	0.0049 U	0.0056 U
1,2,3-Trichlorobenzene	mg/kg	930	0.0071 U	0.0045 U	0.27 U	0.0052 U	0.003 U	0.0037 U	0.0068 U	0.0069 U	0.0052 U	0.0055 U	N/A	0.0052 U	0.006 U	N/A	0.0052 U	0.0049 U	0.0056 U
1,2-Dichloroethane 1,2-Dichloroethene (Total)	mg/kg mg/kg	2,300	0.0071 U 0.014 U	0.0045 U 0.0091 U	0.27 U 0.53 U	0.0052 U 0.01 U	0.003 U 0.006 U	0.0037 U 0.0075 U	0.0068 U 0.014 U	0.0069 U 0.014 U	0.0052 U 0.01 U	0.0055 U 0.011 U	N/A N/A	0.0052 U 0.01 U	0.006 U 0.012 U	N/A N/A	0.0052 U 0.01 U	0.0049 U 0.0097 U	0.0056 U 0.011 U
2-Butanone (MEK)	mg/kg	190,000	0.014 U	0.0091 U	0.53 U	0.01 U	0.006 U	0.0075 U	0.014 U	0.014 U	0.01 U	0.011 U	N/A N/A	0.01 U	0.012 U	N/A N/A	0.01 U	0.0097 U	0.011 U
2-Hexanone	mg/kg	1,300	0.014 U	0.0091 U	0.53 U	0.01 U	0.006 U	0.0075 U	0.014 U	0.014 U	0.01 U	0.011 U	N/A	0.01 U	0.012 U	N/A	0.01 U	0.0097 U	0.011 U
4-Methyl-2-pentanone (MIBK)	mg/kg	56,000	0.014 U	0.0091 U	0.53 U	0.01 U	0.006 U	0.0075 U	0.014 U	0.014 U	0.01 U	0.011 U	N/A	0.01 U	0.012 U	N/A	0.01 U	0.0097 U	0.011 U
Acetone	mg/kg	670,000	0.014 U	0.018	0.53 U	0.01 U	0.0037 J	0.0054 J	0.014 U	0.014 U	0.0079 J	0.0083 J	N/A	0.01 U	0.012 U	N/A	0.01 U	0.0097 U	0.011 U
Benzene Carbon tetrachloride	mg/kg mg/kg	5.1	0.0071 U 0.0071 U	0.0045 U 0.0045 U	0.27 U 0.27 U	0.0052 U 0.0052 U	0.003 U 0.003 U	0.0037 U 0.0037 U	0.0068 U 0.0068 U	0.0069 U 0.0069 U	0.0052 U 0.0052 U	0.0055 U 0.0055 U	N/A N/A	0.0052 U 0.0052 U	0.006 U 0.006 U	N/A N/A	0.0052 U 0.0052 U	0.0049 U 0.0049 U	0.0056 U 0.0056 U
Chloroform	mg/kg	1.4	0.0071 U	0.0045 U	0.27 U	0.0052 U	0.003 U	0.0037 U	0.0068 U	0.0069 U	0.0052 U	0.0055 U	N/A N/A	0.0032 U	0.006 U	N/A	0.0032 U	0.0049 U	0.0056 U
cis-1,2-Dichloroethene	mg/kg	2,300	0.0071 U	0.0045 U	0.27 U	0.0052 U	0.003 U	0.0037 U	0.0068 U	0.0069 U	0.0052 U	0.0055 U	N/A	0.0052 U	0.006 U	N/A	0.0052 U	0.0049 U	0.0056 U
Cyclohexane	mg/kg	27,000	0.014 U	0.0091 U	0.53 U	0.01 U	0.006 U	0.0075 U	0.014 U	0.014 U	0.01 U	0.011 U	N/A	0.01 U	0.012 U	N/A	0.01 U	0.0097 U	0.011 U
Ethylbenzene	mg/kg	25	0.0071 U	0.0045 U	0.27 U	0.0052 U	0.003 U	0.0037 U	0.0068 U	0.0069 U	0.0052 U	0.0055 U	N/A	0.0052 U	0.006 U	N/A	0.0052 U	0.0049 U	0.0056 U
Isopropylbenzene Methyl Acetate	mg/kg mg/kg	9,900	0.0071 U 0.071 U	0.005 0.045 U	0.27 U 0.12 J	0.0052 U 0.052 U	0.003 U 0.03 U	0.0037 U 0.037 U	0.0068 U 0.068 U	0.0069 U 0.069 U	0.0052 U 0.052 U	0.0055 U 0.055 U	N/A N/A	0.0052 U 0.052 U	0.006 U 0.06 U	N/A N/A	0.0052 U 0.052 U	0.0049 U 0.049 U	0.0056 U 0.056 U
Styrene	mg/kg mg/kg	35,000	0.071 U 0.0071 U	0.045 U	0.12 J 0.27 U	0.052 U 0.0052 U	0.03 U	0.037 U	0.068 U	0.069 U	0.052 U	0.055 U	N/A N/A	0.052 U	0.06 U	N/A N/A	0.052 U	0.049 U	0.056 U
Tetrachloroethene	mg/kg	100	0.0071 U	0.0045 U	0.27 U	0.0052 U	0.003 U	0.0037 U	0.0068 U	0.0069 U	0.014	0.0055 U	N/A	0.0052 U	0.006 U	N/A	0.0052 U	0.0049 U	0.0056 U
Toluene	mg/kg	47,000	0.0071 U	0.0045 U	0.27 U	0.0052 U	0.003 U	0.0037 U	0.0068 U	0.0069 U	0.0052 U	0.0055 U	N/A	0.0052 U	0.006 U	N/A	0.0052 U	0.0049 U	0.0056 U
trans-1,2-Dichloroethene	mg/kg	23,000	0.0071 U	0.0045 U	0.27 U	0.0052 U	0.003 U	0.0037 U	0.0068 U	0.0069 U	0.0052 U	0.0055 U	N/A	0.0052 U	0.006 U	N/A	0.0052 U	0.0049 U	0.0056 U
Trichloroethene Vinyl chloride	mg/kg	6	0.0071 U	0.0045 U	0.27 U	0.0052 U	0.003 U	0.0037 U 0.0037 U	0.0068 U 0.0068 U	0.0069 U 0.0069 U	0.0052 U	0.0055 U	N/A	0.0052 U	0.006 U	N/A	0.0052 U	0.0049 U 0.0049 U	0.0056 U
Vinyl chloride Xylenes	mg/kg mg/kg	2,800	0.0071 U 0.021 U	0.0045 U 0.014 U	0.27 U 0.8 U	0.0052 U 0.016 U	0.003 U 0.009 U	0.003 / U 0.011 U	0.0068 U 0.02 U	0.0069 U 0.021 U	0.0052 U 0.016 U	0.0055 U 0.017 U	N/A N/A	0.0052 U 0.016 U	0.006 U 0.018 U	N/A N/A	0.0052 U 0.016 U	0.0049 U 0.015 U	0.0056 U 0.017 U
Semi-Volatile Organic Compounds^	IIIg/Kg	2,000	0.0210	0.017 0	0.00	0.010 0	0.007 0	0.011 0	0.02 0	0.021 0	0.010 0	0.017 0	11/13	0.010 0	0.010 0	19/24	0.010 0	0.013 0	0.0170
1,1-Biphenyl	mg/kg	200	0.069 U	0.059 J	0.072 U	0.083 U	0.049 J	0.017 J	0.062 J	0.049 J	0.016 J	0.071 U	N/A	0.063 J	0.028 J	N/A	0.075 U	0.082 U	0.073 U
1,2,4,5-Tetrachlorobenzene	mg/kg	350	0.069 U	0.075 U	0.072 U	0.083 U	0.075 U	0.076 U	0.1	0.072 U	0.071 U	0.071 U	N/A	0.074 U	0.072 U	N/A	0.075 U	0.082 U	0.073 U
2,4-Dimethylphenol	mg/kg	16,000	0.069 U	0.37	0.072 U	0.083 U	0.075 U	0.076 U	0.071 U	0.072 U	0.071 U	0.071 U	N/A	0.074 U	0.014 J	N/A	0.075 U	0.082 U	0.073 U
2-Chloronaphthalene 2-Methylnaphthalene	mg/kg mg/kg	3,000	0.069 U 0.0067 U	0.075 U <b>0.057</b>	0.072 U 0.026 J	0.083 U 0.0084 U	0.075 U <b>0.42</b>	0.076 U <b>0.13</b>	0.051 J 19.2	0.072 U <b>0.65</b>	0.071 U 0.084	0.071 U 0.024	N/A N/A	0.074 U <b>0.16</b>	0.072 U <b>0.1</b>	N/A N/A	0.075 U 0.076 U	0.082 U 0.0082 U	0.073 U 0.075 U
2-Methylphenol	mg/kg	41,000	0.069 U	0.075 U	0.020 J 0.072 U	0.0084 U	0.075 U	0.076 U	0.071 U	0.03 0.072 U	0.071 U	0.024 0.071 U	N/A N/A	0.074 U	0.072 U	N/A N/A	0.076 U	0.0082 U	0.073 U
3&4-Methylphenol(m&p Cresol)	mg/kg	41,000	0.14 U	0.15 U	0.14 U	0.17 U	0.15 U	0.15 U	0.14 U	0.14 U	0.14 U	0.14 U	N/A	0.028 J	0.14 U	N/A	0.15 U	0.16 U	0.15 U
3,3'-Dichlorobenzidine	mg/kg	5.1	0.069 U	0.075 U	0.072 U	0.083 U	0.075 U	0.076 U	0.071 U	0.072 U	0.071 U	0.071 U	N/A	0.074 U	0.072 U	N/A	0.075 U	0.082 U	0.073 U
4-Nitroaniline	mg/kg	110	0.17 U	0.19 U	0.18 U	0.21 U	0.19 U	0.19 U	0.18 U	0.18 U	0.18 U	0.18 U	N/A	0.19 U	0.18 U	N/A	0.19 U	0.21 U	0.18 U
Acenaphthene Acenaphthylene	mg/kg mg/kg	45,000 45,000	0.00049 J 0.00095 J	0.036 0.026	0.073 U 0.073 U	0.0084 U 0.0084 U	0.046 J 0.093	0.035 0.034	0.25	0.0084 J 0.24	0.02 J 0.41	0.011	N/A N/A	0.029 J 0.062 J	0.11 0.04 J	N/A N/A	0.076 U 0.029 J	0.0082 U 0.0082 U	0.075 U 0.043 J
Acetophenone	mg/kg	120,000	0.069 U	0.88	0.073 U	0.0084 U	0.022 J	0.034 0.076 U	0.071 U	0.093	0.071 U	0.02 0.071 U	N/A	0.074 U	0.072 U	N/A	0.029 J 0.075 U	0.082 U	0.043 3
Anthracene	mg/kg	230,000	0.0012 B	0.022	0.0063 J	0.0084 U	0.2	0.23	0.081	0.058 J	0.36	0.077	N/A	0.23	0.41	N/A	0.022 J	0.0082 U	0.074 J
Benz[a]anthracene	mg/kg	21	0.0052 B	0.019	0.073 U	0.0084 U	0.9	0.88	0.4	0.14	1.5	0.81	N/A	0.5	0.82	N/A	0.056 J	0.0016 J	0.99
Benzaldehyde	mg/kg	120,000	0.069 U 0.0054 J	0.075 U <b>0.011</b>	0.072 U	0.083 U	0.042 J	0.076 U	0.047 J 0.2	0.12 0.097	0.023 J	0.071 U	N/A	0.074 U 0.35	0.072 U	N/A 0.47	0.037 J 0.051 J	0.082 U	0.45
Benzo[a]pyrene Benzo[b]fluoranthene	mg/kg mg/kg	2.1	0.0054 J	0.011 0.0077 U	0.073 U 0.033 J	0.0084 U 0.0084 U	0.94 2.2	1.4 1.9	0.76	0.097	1.6 4.3	0.98 2.1	0.1 N/A	0.77	0.66 1.3	N/A	0.051 J	0.0082 U 0.0022 J	0.76 2.1
Benzo[g,h,i]perylene	mg/kg	21	0.003 J	0.012	0.073 U	0.0084 U	0.23	0.65	0.14	0.11	0.67	0.83	N/A	0.22	0.43	N/A	0.03 J	0.0082 U	0.19
Benzo[k]fluoranthene	mg/kg	210	0.015	0.0077 U	0.014 J	0.0084 U	2.1	1.6	0.66	0.17	3.6	2.1	N/A	0.73	1.2	N/A	0.13	0.0018 J	1.8
bis(2-Ethylhexyl)phthalate	mg/kg	160	0.069 U	0.075 U	0.072 U	0.083 U	0.075 U	0.076 U	0.071 U	0.072 U	0.071 U	0.071 U	N/A	0.026 J	0.026 J	N/A	0.031 J	0.082 U	0.44
Christian	mg/kg	2 100	0.069 U	0.075 U	0.072 U 0.073 U	0.083 U 0.0084 U	0.26	0.12	0.055 J	0.025 J	0.072	0.034 J	N/A	0.051 J	0.16	N/A	0.075 U	0.082 U 0.00088 J	0.095
Chrysene Dibenz[a,h]anthracene	mg/kg mg/kg	2,100	0.0084 B 0.0067 U	0.12 0.0043 J	0.073 U 0.073 U	0.0084 U 0.0084 U	0.93 0.091	0.92	0.55 0.076	0.13 0.021 J	1.6 0.33	0.88	N/A N/A	0.56 0.057 J	0.74	N/A N/A	0.045 J 0.076 U	0.00088 J 0.0082 U	0.97 0.086
Diethylphthalate	mg/kg	660,000	0.069 U	0.075 U	0.073 U	0.083 U	0.075 U	0.076 U	0.071 U	0.072 U	0.15	0.071 U	N/A	0.074 U	0.072 U	N/A	0.075 U	0.082 U	0.073 U
Di-n-butylphthalate		82,000	0.069 U	0.075 U	0.048 B	0.083 U	0.075 U	0.076 U	0.071 U	0.072 U	0.071 U	0.071 U	N/A	0.074 U	0.072 U	N/A	0.075 U	0.082 U	0.021 J
Di-n-ocytlphthalate	mg/kg	8,200	0.069 U	0.075 U	0.072 U	0.083 U	0.075 U	0.076 U	0.071 U	0.072 U	0.071 U	0.071 U	N/A	0.074 U	0.072 U	N/A	0.075 U	0.082 U	0.073 U
Fluoranthene Fluorene	mg/kg mg/kg	30,000	0.0095 B 0.00073 J	0.054 0.041	0.073 U 0.073 U	0.0084 U 0.0084 U	1.5 0.043 J	1.4 0.022	0.93 0.15	0.26 0.014 J	1.5 0.036 J	0.0058 J	N/A N/A	1.2 0.15	1.8 0.18	N/A N/A	<b>0.046 J</b> 0.076 U	0.0015 J 0.0082 U	1.2 0.075 U
Indeno[1,2,3-c,d]pyrene	mg/kg mg/kg	21	0.00073 J 0.0027 J	0.041	0.073 U	0.0084 U	0.043 J 0.27	0.022	0.15	0.014 J 0.066 J	0.036 J 0.71	0.0058 J 0.75	N/A N/A	0.15	0.18	N/A N/A	0.076 U	0.0082 U	0.075 U
Naphthalene	mg/kg	8.6	0.0019 J	0.31	0.073 U	0.0034 J	0.65	0.14	2.9	0.8	0.094	0.029	N/A	0.39	0.17	N/A	0.076 U	0.0082 U	0.075 U
N-Nitrosodiphenylamine	mg/kg	470	0.069 U	0.075 U	0.072 U	0.083 U	0.075 U	0.076 U	0.071 U	0.072 U	0.071 U	0.071 U	N/A	0.074 U	0.072 U	N/A	0.075 U	0.082 U	0.073 U
Pentachlorophenol	mg/kg	4	0.17 U	0.19 U	0.18 U	0.21 U	0.19 U	0.19 U	0.18 U	0.18 U	0.18 U	0.18 U	N/A	0.19 U	0.18 U	N/A	0.19 U	0.21 U	0.18 U
Phenanthrene Phonal	mg/kg	250,000	0.0046 B	0.047	0.015 J	0.0084 U	0.79	0.9	0.94 0.049 J	0.44	0.38	0.28	N/A	0.66	0.072 I	N/A	0.028 J	0.002 J	0.14
Phenol Pyrene	mg/kg	250,000	0.069 U 0.0081 B	0.21	0.072 U 0.073 U	0.083 U 0.0084 U	0.075 U 1.3	0.076 U 1.5	0.049 J 0.64	0.072 U <b>0.26</b>	0.025 J 1.5	0.071 U 1.1	N/A N/A	0.023 J 0.93	0.072 U 1.5	N/A N/A	0.024 J 0.053 J	0.082 U 0.0015 J	0.024 J 1.2
PCBs	IIIg/Kg	23,000	0.0001 B	0.00/	0.075 0	0.0007 0	1.0	1.0	U-0-0-7	0.20	1.0	1.1	11/71	0.73	1.0	19/73	J 9.035 J	0.0013 0	1,2
Aroclor 1242	mg/kg	0.97	0.054 U	N/A	0.0554 U	N/A	0.0552 U	N/A	0.054 U	N/A	0.0524 U	N/A	N/A	0.0561 U	N/A	N/A	0.0549 U	N/A	0.0598 U
Aroclor 1248	mg/kg	0.94	0.0464 J	N/A	0.0382 J	N/A	0.0552 U	N/A	0.054 U	N/A	0.0524 U	N/A	N/A	0.0561 U	N/A	N/A	0.16	N/A	0.0598 U
Aroclor 1254	mg/kg	0.97	0.0476 J	N/A	0.0554 U	N/A	0.0552 U	N/A	0.054 U	N/A	0.0524 U	N/A	N/A	0.0294 J	N/A	N/A	0.216	N/A	0.132
Arcelor 1260	mg/kg	0.99	0.054 U	N/A N/A	0.0554 U 0.0554 U	N/A	0.0272 J	N/A	0.054 U 0.054 U	N/A N/A	0.0524 U	N/A	N/A N/A	0.0561 U 0.0658	N/A N/A	N/A	0.0549 U	N/A	0.0598 U 0.187
Aroclor 1262 Aroclor 1268	mg/kg mg/kg		0.235 0.054 U	N/A N/A	0.0554 U 0.0554 U	N/A N/A	0.0552 U 0.0552 U	N/A N/A	0.054 U 0.0603	N/A N/A	0.167 0.0524 U	N/A N/A	N/A N/A	0.0658 0.0561 U	N/A N/A	N/A N/A	<b>0.22</b> 0.0549 U	N/A N/A	0.187 0.0598 U
PCBs (total)	mg/kg	0.97	0.329	N/A	0.0334 U	N/A	0.0332 U	N/A	0.0603	N/A	0.167	N/A	N/A	0.0952	N/A	N/A	0.596	N/A	0.319
TPH/Oil & Grease																			
Diesel Range Organics	mg/kg		61.7	575	266	5.5 J	70.7	77.4	38.5	70	122	89	N/A	268	366	N/A	136	3.4 J	274
Gasoline Range Organics	mg/kg		15.1 U	150	10.9 U	9.7 U	7.8 U	9.6 U	13.9 U	7.8 J	10.2 U	10 U	N/A	11.8 U	10.1 U	N/A	13.3 U	9.6 U	10.8 U
Oil & Grease	mg/kg	6,200	N/A	N/A	N/A	N/A	N/A	N/A	N/A	N/A	N/A	N/A	N/A	N/A	N/A	N/A	N/A	N/A	N/A
Detections in bold						n the sample. The													

### Detections in bold

Values in red indicate an exceedance of the Project Action Limit (PAL)

N/A indicates that the parameter was not analyzed for this sample

\* indicates non-validated data

^ PAH compounds were analyzed via SIM

Not included in SLRA due to excavation

U: This analyte was not detected in the sample. The numeric value represents the sample quantitation/detection limit.

	1	П	B22-102-SB-5*	B22-106-SB-1*	B22-106-SB-8.5*	B22-109-SB-1*	B22-109-SB-4.5*	B22-110-SB-1*	B22-110-SB-4*	B22-111-SB-1*	B22-111-SB-8*	B22-112-SB-1*	B22-112-SB-4*	B22-112-SB-10*	B22-113-SB-1*	B22-113-SB-4*	B22-114-SB-1*	B22-114-SB-8*	B22-115-SB-1
Parameter	Units	PAL	5/20/2016	5/25/2016	5/25/2016	5/20/2016	5/20/2016	5/20/2016	5/20/2016	5/25/2016	5/25/2016	5/20/2016	5/20/2016	5/20/2016	5/20/2016	5/20/2016	5/19/2016	5/19/2016	5/19/2016
Volatile Organic Compounds																			
1,1,1-Trichloroethane	mg/kg	36,000	0.0049 U	0.0066 U	0.0045 U	0.023	0.0063	0.0072 U	0.0065 U	0.006 U	0.0048 U	0.0054 U	0.0052 U	N/A	0.0048 U	0.008 U	0.0046 U	0.0051 U	0.0051 U
1,1,2-Trichloro-1,2,2-Trifluoroethane	mg/kg	170,000	0.049 U	0.066 U	0.045 U	0.053 U	0.06 U	0.072 U	0.065 U	0.06 U	0.048 U	0.054 U	0.052 U	N/A	0.048 U	0.0091 J	0.046 U	0.051 U	0.051 U
1,1-Dichloroethane 1,1-Dichloroethene	mg/kg	16	0.32	0.0066 U 0.0066 U	0.0045 U 0.0045 U	0.1 0.0053 U	0.018 0.006 U	0.0072 U 0.0072 U	0.0065 U 0.0065 U	0.006 U 0.006 U	0.0048 U 0.0048 U	0.0054 U 0.0054 U	0.0052 U 0.0052 U	N/A	0.0048 U 0.0048 U	0.008 U 0.008 U	0.0046 U 0.0046 U	0.0051 U 0.0051 U	0.0051 U 0.0051 U
1,2,3-Trichlorobenzene	mg/kg mg/kg	930	0.018 0.0049 U	0.0066 U	0.0045 U	0.0053 U	0.006 U	0.0072 U	0.0065 U	0.006 U	0.0048 U	0.0054 U	0.0032 U	N/A N/A	0.0048 U	0.008 U	0.0046 U	0.0051 U	0.0051 U
1.2-Dichloroethane	mg/kg	2	0.0049 U	0.0066 U	0.0045 U	0.0053 U	0.006 U	0.0072 U	0.0065 U	0.006 U	0.0048 U	0.0054 U	0.0052 U	N/A	0.0048 U	0.008 U	0.0046 U	0.0051 U	0.0051 U
1,2-Dichloroethene (Total)	mg/kg	2,300	0.0097 U	0.013 U	0.0091 U	0.011 U	0.012 U	0.014 U	0.013 U	0.012 U	0.0096 U	0.011 U	0.0093 J	N/A	0.0096 U	0.016 U	0.0091 U	0.01 U	0.01 U
2-Butanone (MEK)	mg/kg	190,000	0.0097 U	0.013 U	0.0091 U	0.011 U	0.012 U	0.1	0.006 J	0.012 U	0.0096 U	0.011 U	0.01 U	N/A	0.0096 U	0.016 U	0.003 J	0.01 U	0.01 U
2-Hexanone	mg/kg	1,300	0.0097 U	0.013 U	0.0091 U	0.011 U	0.012 U	0.019	0.013 U	0.012 U	0.0096 U	0.011 U	0.01 U	N/A	0.0096 U	0.016 U	0.0091 U	0.01 U	0.01 U
4-Methyl-2-pentanone (MIBK)	mg/kg	56,000	0.0097 U	0.013 U	0.0091 U	0.011 U	0.012 U	0.0069 J	0.013 U	0.012 U	0.0096 U	0.011 U	0.01 U	N/A	0.0096 U	0.016 U	0.0091 U	0.01 U	0.01 U
Acetone	mg/kg	670,000	0.0097 U	0.013 U	0.0091 U	0.011 U	0.012 U	0.37	0.0079 J	0.012 U	0.0096 U	0.011 U	0.01 U	N/A	0.0096 U	0.016 U	0.026	0.01 U	0.01 U
Benzene Carbon tetrachloride	mg/kg mg/kg	5.1	0.0049 U 0.0049 U	0.0066 U 0.0066 U	0.0045 U 0.0045 U	0.0053 U 0.0053 U	0.006 U 0.006 U	0.0046 J 0.0072 U	0.0019 J 0.0065 U	0.006 U 0.006 U	0.0048 U 0.0048 U	0.0054 U 0.0054 U	0.0052 U 0.0052 U	N/A N/A	0.0048 U 0.0048 U	0.008 U 0.008 U	0.0046 U 0.0046 U	0.0051 U 0.0051 U	0.0051 U 0.0051 U
Chloroform	mg/kg	1.4	0.0049 U	0.0066 U	0.0045 U	0.0053 U	0.006 U	0.0072 U	0.0065 U	0.006 U	0.0048 U	0.0054 U	0.0052 U	N/A	0.0048 U	0.008 U	0.0046 U	0.0051 U	0.0051 U
cis-1,2-Dichloroethene	mg/kg	2,300	0.0049 U	0.0066 U	0.0045 U	0.0053 U	0.006 U	0.0072 U	0.0065 U	0.006 U	0.0048 U	0.0054 U	0.0071	N/A	0.0048 U	0.008 U	0.0046 U	0.0051 U	0.0051 U
Cyclohexane	mg/kg	27,000	0.0097 U	0.013 U	0.0091 U	0.011 U	0.012 U	0.014 U	0.013 U	0.012 U	0.0096 U	0.011 U	0.01 U	N/A	0.0096 U	0.016 U	0.0091 U	0.01 U	0.01 U
Ethylbenzene	mg/kg	25	0.0049 U	0.0066 U	0.0045 U	0.0053 U	0.006 U	0.0069 J	0.0065 U	0.006 U	0.0048 U	0.0054 U	0.0052 U	N/A	0.0048 U	0.008 U	0.0046 U	0.0051 U	0.0051 U
Isopropylbenzene	mg/kg	9,900	0.0049 U	0.0066 U	0.0045 U	0.0053 U	0.006 U	0.0072 U	0.0065 U	0.006 U	0.0048 U	0.0054 U	0.0052 U	N/A	0.0048 U	0.008 U	0.0046 U	0.0051 U	0.0051 U
Methyl Acetate	mg/kg	1,200,000	0.049 U	0.066 U	0.045 U	0.053 U	0.06 U	0.0085 J	0.065 U	0.06 U	0.048 U	0.054 U	0.052 U	N/A	0.048 U	0.08 U	0.046 U	0.051 U	0.051 U
Styrene Tetrachloroethene	mg/kg mg/kg	35,000 100	0.0049 U 0.0049 U	0.0066 U 0.0066 U	0.0045 U 0.0045 U	0.0053 U 0.0053 U	0.006 U 0.006 U	0.065 0.0072 U	0.0065 U 0.0065 U	0.006 U 0.006 U	0.0048 U 0.0048 U	0.0054 U 0.0054 U	0.0052 U 0.0052 U	N/A N/A	0.0048 U 0.0048 U	0.008 U 0.008 U	0.0046 U 0.0046 U	0.0051 U 0.0051 U	0.0051 U 0.0051 U
Toluene	mg/kg	47,000	0.0049 U	0.0066 U	0.0045 U	0.0053 U	0.006 U	0.0072 U	0.0065 U	0.006 U	0.0048 U	0.0054 U	0.0032 U	N/A N/A	0.0048 U	0.008 U	0.0046 U	0.0051 U	0.0051 U
trans-1,2-Dichloroethene	mg/kg	23,000	0.0049 U	0.0066 U	0.0045 U	0.0053 U	0.006 U	0.0072 U	0.0065 U	0.006 U	0.0048 U	0.0054 U	0.0052 U	N/A	0.0048 U	0.008 U	0.0046 U	0.0051 U	0.0051 U
Trichloroethene	mg/kg	6	0.0049 U	0.0066 U	0.0045 U	0.037	0.0073	0.02	0.0065 U	0.006 U	0.0048 U	0.016	4.3	N/A	0.0048 U	0.008 U	0.0046 U	0.0051 U	0.0051 U
Vinyl chloride	mg/kg	1.7	0.0049 U	0.0066 U	0.0045 U	0.0053 U	0.006 U	0.0072 U	0.0065 U	0.006 U	0.0048 U	0.0054 U	0.0052 U	N/A	0.0048 U	0.008 U	0.0046 U	0.0051 U	0.0051 U
Xylenes	mg/kg	2,800	0.015 U	0.02 U	0.014 U	0.016 U	0.018 U	0.022 U	0.02 U	0.018 U	0.014 U	0.016 U	0.016 U	N/A	0.014 U	0.024 U	0.014 U	0.015 U	0.015 U
Semi-Volatile Organic Compounds^	- 0	200	0.0011	0.070 11	0.001.11	0.001.11	0.00611	0.07411	0.05 1	0.075 11	0.002.11	0.075 11	0.015 1	27/4	0.07611	0.044.1	0.072.11	0.00411	0.00411
1,1-Biphenyl 1,2,4,5-Tetrachlorobenzene	mg/kg mg/kg	200 350	0.08 U 0.08 U	0.078 U 0.078 U	0.081 U 0.081 U	0.081 U 0.081 U	0.086 U 0.086 U	0.074 U 0.074 U	0.05 J 0.077 U	0.075 U 0.075 U	0.082 U 0.082 U	0.075 U 0.075 U	0.015 J 0.072 U	N/A N/A	0.076 U 0.076 U	0.044 J 0.072 U	0.072 U 0.072 U	0.084 U 0.084 U	0.084 U 0.084 U
2.4-Dimethylphenol	mg/kg	16,000	0.08 U	0.078 U	0.081 U	0.081 U	0.086 U	0.074 U	0.077 U	0.075 U	0.082 U	0.075 U	0.072 U	N/A	0.076 U	0.072 U	0.072 U	0.084 U	0.084 R
2-Chloronaphthalene	mg/kg	60,000	0.08 U	0.078 U	0.081 U	0.081 U	0.086 U	0.074 U	0.077 U	0.075 U	0.082 U	0.075 U	0.072 U	N/A	0.076 U	0.072 U	0.072 U	0.084 U	0.084 U
2-Methylnaphthalene	mg/kg	3,000	0.082 U	0.004 J	0.008 U	0.082 U	0.0086 U	0.02 J	0.12	0.0062 J	0.0082 U	0.021 J	0.073 U	N/A	0.011	0.2	0.022	0.055	0.013
2-Methylphenol	mg/kg	41,000	0.08 U	0.078 U	0.081 U	0.081 U	0.086 U	0.074 U	0.077 U	0.075 U	0.082 U	0.075 U	0.072 U	N/A	0.076 U	0.072 U	0.072 U	0.084 U	0.084 R
3&4-Methylphenol(m&p Cresol)	mg/kg	41,000	0.16 U	0.16 U	0.16 U	0.16 U	0.17 U	0.15 U	1.5	0.15 U	0.16 U	0.15 U	0.14 U	N/A	0.15 U	0.14 U	0.14 U	0.17 U	0.17 R
3,3'-Dichlorobenzidine	mg/kg	5.1	0.08 U	0.078 U	0.081 U	0.081 U	0.086 U	0.074 U	0.077 U	0.075 U	0.082 U	0.075 U	0.072 U	N/A	0.076 U	0.072 U	0.072 U	0.084 U	0.084 UJ 0.21 U
4-Nitroaniline	mg/kg	110 45,000	0.2 U	0.2 U	0.2 U	0.2 U	0.21 U	0.19 U	0.19 U	0.19 U	0.21 U	0.69	0.18 U	N/A N/A	0.19 U	0.18 U	0.18 U	0.21 U	
Acenaphthene	mg/kg	45,000	0.082 U	0.0023 J	0.008 U	0.0091 J	0.0086 U	0.0093 J	0.014 J	0.0017 J	0.00083 J	0.011 J	0.0085 J	N/A	0.0039 J	0.016 J	0.0046 J	0.052	0.0028 J
Acenaphthene Acenaphthylene	mg/kg mg/kg	45,000 45,000	0.082 U 0.0087 J	0.0023 J 0.0012 J	0.008 U 0.008 U	0.0091 J 0.02 J	0.0086 U 0.0086 U	0.0093 J 0.034 J	0.014 J 0.11	0.0017 J 0.0031 J	0.00083 J 0.0082 U	0.011 J 0.05 J	0.0085 J 0.05 J	N/A N/A	0.0039 J 0.0013 J	0.016 J 0.017 J	0.0046 J 0.0098	0.052 0.023	0.0028 J 0.009
Acenaphthene Acenaphthylene Acetophenone Anthracene Benz[a]anthracene	mg/kg mg/kg mg/kg	45,000 45,000 120,000 230,000 21	0.082 U 0.0087 J 0.08 U 0.012 J 0.065 J	0.0023 J 0.0012 J 0.078 U 0.01 0.033	0.008 U 0.008 U 0.081 U 0.008 U 0.0019 J	0.0091 J 0.02 J 0.081 U 0.06 J 0.2	0.0086 U 0.0086 U 0.086 U 0.0022 J 0.0093	0.0093 J 0.034 J 1.9 0.056 J 0.12	0.014 J 0.11 0.077 U 0.17 0.53	0.0017 J 0.0031 J 0.075 U 0.013 0.051	0.00083 J 0.0082 U 0.082 U 0.0062 J 0.0038 J	0.011 J 0.05 J 0.075 U 0.08 B 0.4	0.0085 J 0.05 J 0.072 U 0.14 0.61	N/A N/A N/A N/A N/A	0.0039 J 0.0013 J 0.076 U 0.01 0.018 B	0.016 J 0.017 J 0.072 U 0.097 0.57	0.0046 J 0.0098 0.072 U 0.023 0.048	0.052 0.023 0.084 U 0.072 0.14	0.0028 J 0.009 0.084 U 0.0053 J 0.022
Acenaphthene Acenaphthylene Acetophenone Anthracene Benz[a]anthracene Benzaldehyde	mg/kg mg/kg mg/kg mg/kg mg/kg mg/kg	45,000 45,000 120,000 230,000 21 120,000	0.082 U 0.0087 J 0.08 U 0.012 J 0.065 J 0.08 U	0.0023 J 0.0012 J 0.078 U 0.01 0.033 0.078 U	0.008 U 0.008 U 0.081 U 0.008 U <b>0.0019 J</b> 0.081 U	0.0091 J 0.02 J 0.081 U 0.06 J 0.2 0.081 U	0.0086 U 0.0086 U 0.086 U 0.0022 J 0.0093 0.086 U	0.0093 J 0.034 J 1.9 0.056 J 0.12 0.35	0.014 J 0.11 0.077 U 0.17 0.53 0.12	0.0017 J 0.0031 J 0.075 U 0.013 0.051 0.075 U	0.00083 J 0.0082 U 0.082 U 0.0062 J 0.0038 J 0.082 U	0.011 J 0.05 J 0.075 U 0.08 B 0.4 0.075 U	0.0085 J 0.05 J 0.072 U 0.14 0.61 0.072 U	N/A N/A N/A N/A N/A N/A	0.0039 J 0.0013 J 0.076 U 0.01 0.018 B 0.022 J	0.016 J 0.017 J 0.072 U 0.097 0.57 0.063 J	0.0046 J 0.0098 0.072 U 0.023 0.048 0.072 U	0.052 0.023 0.084 U 0.072 0.14 0.084 U	0.0028 J 0.009 0.084 U 0.0053 J 0.022 0.084 R
Acenaphthene Acenaphthylene Acetophenone Anthracene Benz[a]anthracene Benzaldehyde Benzo[a]pyrene	mg/kg mg/kg mg/kg mg/kg mg/kg mg/kg mg/kg	45,000 45,000 120,000 230,000 21 120,000 2.1	0.082 U 0.0087 J 0.08 U 0.012 J 0.065 J 0.08 U 0.051 J	0.0023 J 0.0012 J 0.078 U 0.01 0.033 0.078 U 0.029	0.008 U 0.008 U 0.081 U 0.008 U 0.0019 J 0.081 U 0.008 U	0.0091 J 0.02 J 0.081 U 0.06 J 0.2 0.081 U 0.18	0.0086 U 0.0086 U 0.086 U 0.0022 J 0.0093 0.086 U 0.0061 J	0.0093 J 0.034 J 1.9 0.056 J 0.12 0.35 0.17	0.014 J 0.11 0.077 U 0.17 0.53 0.12 0.54	0.0017 J 0.0031 J 0.075 U 0.013 0.051 0.075 U 0.038	0.00083 J 0.0082 U 0.082 U 0.0062 J 0.0038 J 0.082 U 0.0023 J	0.011 J 0.05 J 0.075 U 0.08 B 0.4	0.0085 J 0.05 J 0.072 U 0.14 0.61 0.072 U 0.56	N/A N/A N/A N/A N/A N/A 0.068 J	0.0039 J 0.0013 J 0.076 U 0.01 0.018 B 0.022 J 0.014	0.016 J 0.017 J 0.072 U 0.097 0.57 0.063 J 0.66	0.0046 J 0.0098 0.072 U 0.023 0.048 0.072 U 0.035	0.052 0.023 0.084 U 0.072 0.14 0.084 U 0.15	0.0028 J 0.009 0.084 U 0.0053 J 0.022 0.084 R 0.026
Acenaphthene Acenaphthylene Acetophenone Anthracene Benz[a]anthracene Benzaldehyde Benzo[a]pyrene Benzo[b]fluoranthene	mg/kg mg/kg mg/kg mg/kg mg/kg mg/kg mg/kg	45,000 45,000 120,000 230,000 21 120,000	0.082 U 0.0087 J 0.08 U 0.012 J 0.065 J 0.08 U 0.051 J 0.13	0.0023 J 0.0012 J 0.078 U 0.01 0.033 0.078 U 0.029 0.057	0.008 U 0.008 U 0.081 U 0.008 U 0.0019 J 0.081 U 0.008 U 0.008 U	0.0091 J 0.02 J 0.081 U 0.06 J 0.2 0.081 U 0.18	0.0086 U 0.0086 U 0.086 U 0.0022 J 0.0093 0.086 U 0.0061 J 0.018	0.0093 J 0.034 J 1.9 0.056 J 0.12 0.35 0.17	0.014 J 0.11 0.077 U 0.17 0.53 0.12 0.54	0.0017 J 0.0031 J 0.075 U 0.013 0.051 0.075 U 0.038 0.12	0.00083 J 0.0082 U 0.082 U 0.0062 J 0.0038 J 0.082 U 0.0023 J 0.006 J	0.011 J 0.05 J 0.075 U 0.08 B 0.4 0.075 U 0.4	0.0085 J 0.05 J 0.072 U 0.14 0.61 0.072 U 0.56 1.4	N/A N/A N/A N/A N/A N/A N/A 0.068 J N/A	0.0039 J 0.0013 J 0.076 U 0.01 0.018 B 0.022 J 0.014 0.034	0.016 J 0.017 J 0.072 U 0.097 0.57 0.063 J 0.66 1.5	0.0046 J 0.0098 0.072 U 0.023 0.048 0.072 U 0.035 0.09	0.052 0.023 0.084 U 0.072 0.14 0.084 U 0.15	0.0028 J 0.009 0.084 U 0.0053 J 0.022 0.084 R 0.026 0.044
Acenaphthene Acenaphthylene Acetophenone Anthracene Benz[a]anthracene Benzaldehyde Benzo[a]pyrene Benzo[b]fluoranthene Benzo[g,h,i]perylene	mg/kg mg/kg mg/kg mg/kg mg/kg mg/kg mg/kg mg/kg	45,000 45,000 120,000 230,000 21 120,000 2.1	0.082 U 0.0087 J 0.08 U 0.012 J 0.065 J 0.08 U 0.051 J	0.0023 J 0.0012 J 0.078 U 0.01 0.033 0.078 U 0.029	0.008 U 0.008 U 0.081 U 0.008 U 0.0019 J 0.081 U 0.008 U	0.0091 J 0.02 J 0.081 U 0.06 J 0.2 0.081 U 0.18	0.0086 U 0.0086 U 0.086 U 0.0022 J 0.0093 0.086 U 0.0061 J	0.0093 J 0.034 J 1.9 0.056 J 0.12 0.35 0.17	0.014 J 0.11 0.077 U 0.17 0.53 0.12 0.54 1.2 0.19	0.0017 J 0.0031 J 0.075 U 0.013 0.051 0.075 U 0.038	0.00083 J 0.0082 U 0.082 U 0.0062 J 0.0038 J 0.082 U 0.0023 J	0.011 J 0.05 J 0.075 U 0.08 B 0.4 0.075 U	0.0085 J 0.05 J 0.072 U 0.14 0.61 0.072 U 0.56	N/A N/A N/A N/A N/A N/A 0.068 J	0.0039 J 0.0013 J 0.076 U 0.01 0.018 B 0.022 J 0.014	0.016 J 0.017 J 0.072 U 0.097 0.57 0.063 J 0.66 1.5 0.21	0.0046 J 0.0098 0.072 U 0.023 0.048 0.072 U 0.035	0.052 0.023 0.084 U 0.072 0.14 0.084 U 0.15	0.0028 J 0.009 0.084 U 0.0053 J 0.022 0.084 R 0.026
Acenaphthene Acenaphthylene Acetophenone Anthracene Benz[a]anthracene Benzaldehyde Benzo[a]pyrene Benzo[b]fluoranthene	mg/kg mg/kg mg/kg mg/kg mg/kg mg/kg mg/kg	45,000 45,000 120,000 230,000 21 120,000 2.1 21	0.082 U 0.0087 J 0.08 U 0.012 J 0.065 J 0.08 U 0.051 J 0.13 0.017 J	0.0023 J 0.0012 J 0.078 U 0.01 0.033 0.078 U 0.029 0.057 0.018	0.008 U 0.008 U 0.081 U 0.008 U 0.0019 J 0.081 U 0.008 U 0.008 U 0.008 U	0.0091 J 0.02 J 0.081 U 0.06 J 0.2 0.081 U 0.18 0.4 0.077 J	0.0086 U 0.0086 U 0.086 U 0.0022 J 0.0093 0.086 U 0.0061 J 0.018	0.0093 J 0.034 J 1.9 0.056 J 0.12 0.35 0.17 0.51	0.014 J 0.11 0.077 U 0.17 0.53 0.12 0.54	0.0017 J 0.0031 J 0.075 U 0.013 0.051 0.075 U 0.038 0.12	0.00083 J 0.0082 U 0.082 U 0.0062 J 0.0038 J 0.082 U 0.0023 J 0.006 J 0.0082 U	0.011 J 0.05 J 0.075 U 0.08 B 0.4 0.075 U 0.4 1	0.0085 J 0.05 J 0.072 U 0.14 0.61 0.072 U 0.56 1.4 0.14	N/A N/A N/A N/A N/A N/A 0.068 J N/A N/A	0.0039 J 0.0013 J 0.076 U 0.01 0.018 B 0.022 J 0.014 0.034 0.0044 J	0.016 J 0.017 J 0.072 U 0.097 0.57 0.063 J 0.66 1.5	0.0046 J 0.0098 0.072 U 0.023 0.048 0.072 U 0.035 0.09 0.015	0.052 0.023 0.084 U 0.072 0.14 0.084 U 0.15 0.37 0.055	0.0028 J 0.009 0.084 U 0.0053 J 0.022 0.084 R 0.026 0.044 0.026
Acenaphthene Acenaphthylene Acetophenone Anthracene Benz[a]anthracene Benza[a]pyrene Benzo[a]pyrene Benzo[b]fluoranthene Benzo[g,h,i]perylene Benzo[k]fluoranthene	mg/kg	45,000 45,000 120,000 230,000 21 120,000 2.1 21 210 160	0.082 U 0.0087 J 0.08 U 0.012 J 0.065 J 0.08 U 0.051 J 0.13 0.017 J 0.11 0.08 U 0.08 U	0.0023 J 0.0012 J 0.078 U 0.01 0.033 0.078 U 0.029 0.057 0.018 0.049 0.078 U	0.008 U 0.008 U 0.081 U 0.008 U 0.008 U 0.008 U 0.008 U 0.008 U 0.008 U 0.008 U 0.008 U 0.008 U	0.0091 J 0.02 J 0.081 U 0.06 J 0.2 0.081 U 0.18 0.4 0.077 J 0.33	0.0086 U 0.0086 U 0.0086 U 0.0085 U 0.0022 J 0.0093 0.086 U 0.0061 J 0.018 0.0023 J 0.015 0.036 U 0.036 U	0.0093 J 0.034 J 1.9 0.056 J 0.12 0.35 0.17 0.51 0.1 0.43 1.6 0.02 J	0.014 J 0.11 0.077 U 0.17 0.53 0.12 0.54 1.2 0.19 0.98	0.0017 J 0.0031 J 0.075 U 0.013 0.075 U 0.038 0.12 0.038 0.12 0.038 0.1 0.018 J 0.075 U	0.00083 J 0.0082 U 0.082 U 0.0062 J 0.0038 J 0.0082 U 0.0023 J 0.0082 U 0.0082 U 0.0082 U 0.0082 U	0.011 J 0.05 J 0.075 U 0.08 B 0.4 0.075 U 0.4 1 0.11 0.87 0.075 U	0.0085 J 0.05 J 0.072 U 0.14 0.61 0.072 U 0.56 1.4 0.14 1.3 0.015 J 0.091	N/A	0.0039 J 0.0013 J 0.076 U 0.01 0.018 B 0.022 J 0.014 0.034 0.0044 J 0.03 1.4	0.016 J 0.017 J 0.072 U 0.097 0.57 0.063 J 0.66 1.5 0.21 1.3 0.072 U 0.051 J	0.0046 J 0.0098 0.072 U 0.023 0.048 0.072 U 0.035 0.09 0.015 0.075 0.051 J 0.072 U	0.052 0.023 0.084 U 0.072 0.14 0.084 U 0.15 0.37 0.055 0.3 0.084 U 0.084 U	0.0028 J 0.009 0.084 U 0.0053 J 0.022 0.084 R 0.026 0.044 0.026 0.02 0.017 B 0.084 U
Acenaphthene Acenaphthylene Acetophenone Anthracene Benz[a]anthracene Benzo[a]pyrene Benzo[b]fluoranthene Benzo[k,i]perylene Benzo[k]fluoranthene bis(2-Ethylhexyl)phthalate Carbazole Chrysene	mg/kg	45,000 45,000 120,000 230,000 21 120,000 2.1 21 210 210 210 210 210	0.082 U 0.0087 J 0.08 U 0.012 J 0.065 J 0.08 U 0.051 J 0.13 0.017 J 0.11 0.08 U 0.08 U	0.0023 J 0.0012 J 0.078 U 0.01 0.033 0.078 U 0.029 0.057 0.018 0.049 0.078 U 0.078 U	0.008 U 0.008 U 0.008 U 0.008 U 0.008 U 0.0019 J 0.008 U	0.0091 J 0.02 J 0.081 U 0.06 J 0.2 0.081 U 0.18 0.4 0.077 J 0.33 0.081 U 0.081 U	0.0086 U 0.0086 U 0.0086 U 0.0086 U 0.0022 J 0.0093 0.0086 U 0.0061 J 0.018 0.0023 J 0.015 0.086 U 0.086 U 0.0060 J	0.0093 J 0.034 J 1.9 0.056 J 0.12 0.35 0.17 0.51 0.1 0.43 1.6 0.02 J 0.27	0.014 J 0.11 0.077 U 0.17 0.53 0.12 0.54 1.2 0.19 0.98 0.077 U 0.035 J 0.5	0.0017 J 0.0031 J 0.075 U 0.013 0.051 0.075 U 0.038 0.12 0.038 0.1 0.01 0.018 J 0.075 U 0.065	0.00083 J 0.0082 U 0.082 U 0.0062 J 0.0062 J 0.0082 U 0.0023 J 0.006 J 0.0082 U 0.0052 J 0.0064 J 0.082 U	0.011 J 0.05 J 0.075 U 0.08 B 0.4 0.075 U 0.4 1 0.11 0.87 0.075 U 0.87	0.0085 J 0.05 J 0.072 U 0.14 0.61 0.072 U 0.56 1.4 0.14 1.3 0.015 J 0.091	N/A	0.0039 J 0.0013 J 0.076 U 0.01 0.018 B 0.022 J 0.014 0.034 0.0044 J 0.03 1.4 0.076 U 0.041	0.016 J 0.017 J 0.072 U 0.097 0.57 0.063 J 0.66 1.5 0.21 1.3 0.072 U 0.051 J	0.0046 J 0.0098 0.072 U 0.023 0.048 0.072 U 0.035 0.09 0.015 0.075 0.051 J 0.072 U	0.052 0.023 0.084 U 0.072 0.14 0.084 U 0.15 0.37 0.055 0.3 0.084 U 0.084 U	0.0028 J 0.009 0.084 U 0.0053 J 0.022 0.084 R 0.026 0.044 0.026 0.02 0.017 B 0.084 U 0.036
Acenaphthene Acenaphthylene Acetophenone Anthracene Benzalanthracene Benzaldehyde Benzo[a]pyrene Benzo[b]fluoranthene Benzo[k,i]perylene Benzo[k]fluoranthene bis(2-Ethylhexyl)phthalate Carbazole Chrysene Dibenz[a,h]anthracene	mg/kg mg/kg mg/kg mg/kg mg/kg mg/kg mg/kg mg/kg mg/kg mg/kg mg/kg mg/kg mg/kg	45,000 45,000 120,000 230,000 21 120,000 2.1 21 210 160 2,100 2.1	0.082 U 0.0087 J 0.08 U 0.012 J 0.065 J 0.08 U 0.051 J 0.13 0.017 J 0.11 0.08 U 0.08 U 0.08 U	0.0023 J 0.0012 J 0.078 U 0.01 0.033 0.078 U 0.029 0.057 0.018 0.049 0.078 U 0.078 U 0.078 U	0.008 U 0.008 U 0.008 U 0.008 U 0.0019 J 0.008 U 0.008 U 0.0012 J 0.008 U	0.0091 J 0.02 J 0.081 U 0.06 J 0.2 0.081 U 0.18 0.4 0.077 J 0.33 0.081 U 0.081 U 0.081 U	0.0086 U 0.0086 U 0.0086 U 0.0093 0.0093 0.0086 U 0.0061 J 0.018 0.0023 J 0.015 0.086 U 0.086 U 0.0086 U	0.0093 J 0.034 J 1.9 0.056 J 0.12 0.35 0.17 0.51 0.1 0.43 1.6 0.02 J 0.27 0.034 J	0.014 J 0.11 0.077 U 0.17 0.53 0.12 0.54 1.2 0.19 0.98 0.077 U 0.035 J 0.5 0.078	0.0017 J 0.0031 J 0.075 U 0.013 0.075 U 0.038 0.12 0.038 0.1 0.018 J 0.075 U 0.065 0.011	0.00083 J 0.0082 U 0.082 U 0.0062 J 0.0038 J 0.0082 U 0.0023 J 0.0065 J 0.0082 U 0.0052 J 0.064 J 0.082 U 0.0064 J	0.011 J 0.05 J 0.075 U 0.08 B 0.4 0.075 U 0.4 1 0.11 0.87 0.075 U 0.08 J 0.4 1 0.11 0.87 0.075 U 0.03 J 0.33	0.0085 J 0.05 J 0.072 U 0.14 0.61 0.072 U 0.56 1.4 0.14 1.3 0.015 J 0.091 0.54	N/A	0.0039 J 0.0013 J 0.076 U 0.01 0.018 B 0.022 J 0.014 0.034 0.0044 J 0.03 1.4 0.076 U 0.041 0.0015 J	0.016 J 0.017 J 0.072 U 0.097 0.57 0.063 J 0.66 1.5 0.21 1.3 0.072 U 0.051 J 0.55 0.072 J	0.0046 J 0.0098 0.072 U 0.023 0.048 0.072 U 0.035 0.09 0.015 0.075 0.051 J 0.072 U 0.051 J	0.052 0.023 0.084 U 0.072 0.14 0.084 U 0.15 0.37 0.055 0.3 0.084 U 0.084 U 0.084 U	0.0028 J 0.009 0.084 U 0.0053 J 0.022 0.084 R 0.026 0.044 0.026 0.017 B 0.084 U 0.036 0.0052 J
Acenaphthene Acenaphthylene Acetophenone Anthracene Benz[a]anthracene Benzaldehyde Benzo[a]pyrene Benzo[b]fluoranthene Benzo[g_h.i]perylene Benzo[k]fluoranthene bis(2-Ethylhexyl)phthalate Carbazole Chrysene Dibenz[a,h]anthracene Diethylphthalate	mg/kg mg/kg mg/kg mg/kg mg/kg mg/kg mg/kg mg/kg mg/kg mg/kg mg/kg mg/kg mg/kg	45,000 45,000 120,000 230,000 21 120,000 2.1 21 210 160 2,100 2,1 660,000	0.082 U 0.0087 J 0.08 U 0.0087 J 0.08 U 0.012 J 0.065 J 0.08 U 0.051 J 0.13 0.017 J 0.11 0.08 U 0.08 U 0.08 U 0.08 U	0.0023 J 0.0012 J 0.078 U 0.01 0.033 0.078 U 0.029 0.057 0.018 0.049 0.078 U 0.078 U 0.078 U 0.078 U 0.078 U	0.008 U 0.008 U 0.008 U 0.008 U 0.008 U 0.0019 J 0.008 U 0.0012 J 0.008 U	0.0091 J 0.02 J 0.081 U 0.06 J 0.2 0.081 U 0.18 0.4 0.077 J 0.33 0.081 U 0.081 U 0.17 0.081 U 0.17	0.0086 U 0.0086 U 0.0086 U 0.0086 U 0.0022 J 0.0093 0.086 U 0.0061 J 0.018 0.0023 J 0.015 0.086 U 0.086 U 0.0079 J 0.0014 J 0.086 U	0.0093 J 0.034 J 1.9 0.056 J 0.12 0.35 0.17 0.51 0.1 0.43 1.6 0.02 J 0.27 0.034 J 0.074 U	0.014 J 0.11 0.077 U 0.17 0.53 0.12 0.54 1.2 0.19 0.98 0.077 U 0.035 J 0.5 0.078	0.0017 J 0.0031 J 0.075 U 0.013 0.051 0.075 U 0.038 0.12 0.038 0.1 0.018 J 0.075 U 0.065 0.011	0.0083 J 0.0082 U 0.082 U 0.0062 J 0.0062 J 0.0082 U 0.0023 J 0.006 J 0.0082 U 0.0052 J 0.082 U 0.082 U 0.082 U 0.0052 J 0.082 U 0.082 U	0.011 J 0.05 J 0.075 U 0.08 B 0.4 0.075 U 0.4 1 0.11 0.87 0.075 U 0.03 J 0.03 J 0.04 J 0.075 U	0.0085 J 0.05 J 0.072 U 0.14 0.61 0.072 U 0.56 1.4 0.14 1.3 0.015 J 0.091 0.54 0.06 J	N/A	0.0039 J 0.0013 J 0.076 U 0.01 0.018 B 0.022 J 0.014 0.034 0.0044 J 0.03 1.4 0.076 U 0.041 0.0015 J	0.016 J 0.017 J 0.072 U 0.097 0.57 0.063 J 0.66 1.5 0.21 1.3 0.072 U 0.051 J 0.55 0.072 J	0.0046 J 0.0098 0.072 U 0.023 0.048 0.072 U 0.035 0.09 0.015 0.075 0.051 J 0.072 U 0.051 0.072 U	0.052 0.023 0.084 U 0.072 0.14 0.084 U 0.15 0.37 0.055 0.3 0.084 U 0.084 U 0.18	0.0028 J 0.009 0.084 U 0.0053 J 0.022 0.084 R 0.026 0.044 0.026 0.02 0.017 B 0.084 U 0.036 0.0052 J 0.084 U
Acenaphthene Acenaphthylene Acetophenone Anthracene Benz[a]anthracene Benzo[a]pyrene Benzo[b]fluoranthene Benzo[g_,h,i]perylene Benzo[k]fluoranthene bis(2-Ethylhexyl)phthalate Carbazole Chrysene Dibenz[a,h]anthracene Diethylphthalate Di-n-butylphthalate	mg/kg	45,000 45,000 120,000 230,000 21 120,000 2.1 21 210 160 2,100 2,100 82,000	0.082 U 0.0087 J 0.08 U 0.0087 J 0.08 U 0.012 J 0.065 J 0.08 U 0.051 J 0.13 0.017 J 0.11 0.08 U 0.08 U 0.062 J 0.082 U 0.082 U 0.08 U	0.0023 J 0.0012 J 0.078 U 0.01 0.033 0.078 U 0.029 0.057 0.018 0.049 0.078 U 0.078 U 0.078 U 0.0058 J 0.078 U	0.008 U 0.008 U 0.008 U 0.008 U 0.008 U 0.0019 J 0.008 U	0.0091 J 0.02 J 0.081 U 0.06 J 0.2 0.081 U 0.18 0.4 0.077 J 0.33 0.081 U 0.081 U 0.17 0.081 U 0.19 0.19 0.19 0.19 0.19 0.19 0.19 0.19	0.0086 U 0.0086 U 0.0086 U 0.0086 U 0.0022 J 0.0093 0.086 U 0.0061 J 0.018 0.0023 J 0.015 0.086 U 0.086 U 0.096 U 0.086 U 0.0979 J 0.0014 J 0.086 U 0.086 U	0.0093 J 0.034 J 1.9 0.056 J 0.12 0.35 0.17 0.51 0.1 0.43 1.6 0.02 J 0.27 0.034 J 0.074 U 0.92	0.014 J 0.11 0.077 U 0.17 0.53 0.12 0.54 1.2 0.19 0.98 0.077 U 0.035 J 0.5 0.078 0.077 U	0.0017 J 0.0031 J 0.075 U 0.013 0.051 0.075 U 0.038 0.12 0.038 0.1 0.018 J 0.075 U 0.065 0.011 0.075 U	0.0083 J 0.0082 U 0.0082 U 0.0062 J 0.0038 J 0.0023 J 0.006 J 0.0082 U 0.0052 J 0.0064 J 0.0082 U 0.0064 J 0.0082 U 0.0082 U	0.011 J 0.05 J 0.075 U 0.08 B 0.4 0.075 U 0.4 1 0.11 0.87 0.075 U 0.03 J 0.03 J 0.047 J 0.075 U 0.075 U	0.0085 J 0.05 J 0.072 U 0.14 0.61 0.072 U 0.56 1.4 0.14 1.3 0.015 J 0.091 0.54 0.06 J 0.072 U	N/A	0.0039 J 0.0013 J 0.076 U 0.01 0.018 B 0.022 J 0.014 0.034 0.0044 J 0.003 1.4 0.076 U 0.0015 J 0.076 U	0.016 J 0.017 J 0.072 U 0.097 0.57 0.66 1.5 0.21 1.3 0.072 U 0.051 J 0.55 0.072 U 0.072 U	0.0046 J 0.0098 0.072 U 0.023 0.048 0.072 U 0.035 0.09 0.015 0.075 0.051 J 0.072 U 0.053 J 0.0053 J 0.072 U 0.072 U	0.052 0.023 0.084 U 0.072 0.14 0.084 U 0.15 0.37 0.055 0.3 0.084 U 0.184 U 0.084 U	0.0028 J 0.009 0.084 U 0.0053 J 0.022 0.084 R 0.026 0.044 0.026 0.02 0.017 B 0.084 U 0.036 0.0052 J 0.0084 U 0.084 U
Acenaphthene Acenaphthylene Acetophenone Anthracene Benz[a]anthracene Benzaldehyde Benzo[a]pyrene Benzo[b]fluoranthene Benzo[g_h.i]perylene Benzo[k]fluoranthene bis(2-Ethylhexyl)phthalate Carbazole Chrysene Dibenz[a,h]anthracene Diethylphthalate	mg/kg mg/kg mg/kg mg/kg mg/kg mg/kg mg/kg mg/kg mg/kg mg/kg mg/kg mg/kg mg/kg	45,000 45,000 120,000 230,000 21 120,000 2.1 21 210 160 2,100 2.1 660,000 82,000 8,200	0.082 U 0.0087 J 0.08 U 0.0087 J 0.08 U 0.012 J 0.065 J 0.08 U 0.051 J 0.13 0.017 J 0.11 0.08 U 0.08 U 0.08 U 0.08 U	0.0023 J 0.0012 J 0.078 U 0.01 0.033 0.078 U 0.029 0.057 0.018 0.049 0.078 U 0.078 U 0.078 U 0.078 U 0.078 U	0.008 U 0.008 U 0.008 U 0.008 U 0.008 U 0.0019 J 0.008 U 0.0012 J 0.008 U	0.0091 J 0.02 J 0.081 U 0.06 J 0.2 0.081 U 0.18 0.4 0.077 J 0.33 0.081 U 0.081 U 0.17 0.081 U 0.17	0.0086 U 0.0086 U 0.0086 U 0.0086 U 0.0022 J 0.0093 0.086 U 0.0061 J 0.018 0.0023 J 0.015 0.086 U 0.086 U 0.0079 J 0.0014 J 0.086 U	0.0093 J 0.034 J 1.9 0.056 J 0.12 0.35 0.17 0.51 0.1 0.43 1.6 0.02 J 0.27 0.034 J 0.074 U	0.014 J 0.11 0.077 U 0.17 0.53 0.12 0.54 1.2 0.19 0.98 0.077 U 0.035 J 0.5 0.078	0.0017 J 0.0031 J 0.075 U 0.013 0.051 0.075 U 0.038 0.12 0.038 0.1 0.018 J 0.075 U 0.065 0.011	0.0083 J 0.0082 U 0.082 U 0.0062 J 0.0062 J 0.0082 U 0.0023 J 0.006 J 0.0082 U 0.0052 J 0.082 U 0.082 U 0.082 U 0.0052 J 0.082 U	0.011 J 0.05 J 0.075 U 0.08 B 0.4 0.075 U 0.4 1 0.11 0.87 0.075 U 0.03 J 0.03 J 0.04 J 0.075 U	0.0085 J 0.05 J 0.072 U 0.14 0.61 0.072 U 0.56 1.4 0.14 1.3 0.015 J 0.091 0.54 0.06 J	N/A	0.0039 J 0.0013 J 0.076 U 0.01 0.018 B 0.022 J 0.014 0.034 0.0044 J 0.03 1.4 0.076 U 0.041 0.0015 J	0.016 J 0.017 J 0.072 U 0.097 0.57 0.063 J 0.66 1.5 0.21 1.3 0.072 U 0.051 J 0.55 0.072 J	0.0046 J 0.0098 0.072 U 0.023 0.048 0.072 U 0.035 0.09 0.015 0.075 0.051 J 0.072 U 0.051 0.072 U	0.052 0.023 0.084 U 0.072 0.14 0.084 U 0.15 0.37 0.055 0.3 0.084 U 0.084 U 0.18	0.0028 J 0.009 0.084 U 0.0053 J 0.022 0.084 R 0.026 0.044 0.026 0.02 0.017 B 0.084 U 0.036 0.0052 J 0.084 U
Acenaphthene Acenaphthylene Acetophenone Anthracene Benz[a]anthracene Benzaldehyde Benzo[a]pyrene Benzo[b]fluoranthene Benzo[k]fluoranthene Benzo[k]fluoranthene Bis(2-Ethylhexyl)phthalate Carbazole Chrysene Dibenz[a,h]anthracene Diethylphthalate Di-n-butylphthalate Di-n-ocyliphthalate Fluoranthene Fluorene	mg/kg	45,000 45,000 120,000 230,000 21 120,000 2.1 21 210 160 2,100 2.1 660,000 82,000 8,200	0.082 U 0.0087 J 0.08 U 0.012 J 0.065 J 0.08 U 0.051 J 0.13 0.017 J 0.11 0.08 U 0.062 J 0.082 U 0.08 U 0.08 U 0.095	0.0023 J 0.0012 J 0.078 U 0.01 0.033 0.078 U 0.029 0.057 0.018 0.049 0.078 U 0.049 B 0.078 U 0.049 B 0.078 U 0.049 B	0.008 U 0.008 U 0.008 U 0.008 U 0.008 U 0.0019 J 0.008 U 0.0012 J 0.008 U 0.001 U 0.001 J 0.000 U 0.001 U 0.001 U 0.002 J 0.002 J 0.000 U	0.0091 J 0.02 J 0.081 U 0.06 J 0.2 0.081 U 0.18 0.4 0.077 J 0.33 0.081 U	0.0086 U 0.0086 U 0.0086 U 0.0086 U 0.0022 J 0.0093 0.086 U 0.0061 J 0.018 0.0023 J 0.015 0.086 U 0.006 U 0.0079 J 0.0014 J 0.086 U 0.086 U 0.086 U	0.0093 J 0.034 J 1.9 0.056 J 0.12 0.35 0.17 0.51 0.1 0.43 1.6 0.02 J 0.27 0.034 J 0.074 U 0.92	0.014 J 0.11 0.077 U 0.17 0.53 0.12 0.54 1.2 0.19 0.98 0.077 U 0.035 J 0.5 0.078 0.077 U 0.077 U 0.077 U	0.0017 J 0.0031 J 0.075 U 0.013 0.075 U 0.038 0.12 0.038 0.1 0.018 J 0.075 U 0.065 0.011 0.075 U 0.029 B 0.075 U	0.0083 J 0.0082 U 0.082 U 0.0062 J 0.0038 J 0.082 U 0.0063 J 0.0063 J 0.0062 J 0.0062 J 0.0062 U 0.0052 U 0.0052 U 0.082 U	0.011 J 0.05 J 0.075 U 0.08 B 0.4 0.075 U 0.4 1 0.11 0.87 0.075 U 0.33 0.047 J 0.075 U 0.075 U 0.03 J 0.075 U 0.075 U 0.075 U	0.0085 J 0.05 J 0.072 U 0.14 0.61 0.072 U 0.56 1.4 0.14 1.3 0.015 J 0.091 0.56 0.072 U	N/A	0.0039 J 0.0013 J 0.076 U 0.01 0.018 B 0.022 J 0.014 0.034 0.0044 J 0.03 1.4 0.076 U 0.078 J	0.016 J 0.017 J 0.072 U 0.097 0.57 0.063 J 0.66 1.5 0.21 1.3 0.072 U 0.051 J 0.55 0.072 U	0.0046 J 0.0098 0.072 U 0.023 0.048 0.072 U 0.035 0.09 0.015 0.075 0.051 J 0.072 U 0.053 J 0.0072 U 0.072 U 0.072 U	0.052 0.023 0.084 U 0.072 0.14 0.084 U 0.15 0.37 0.055 0.3 0.084 U 0.18 0.021 0.084 U 0.084 U	0.0028 J 0.009 0.084 U 0.0053 J 0.022 0.084 R 0.026 0.044 0.026 0.017 B 0.084 U 0.036 0.0052 J 0.084 U 0.084 U 0.084 U 0.084 UJ
Acenaphthene Acenaphthylene Acetophenone Anthracene Benz[a]anthracene Benzaldehyde Benzo[a]pyrene Benzo[b]fluoranthene Benzo[g,h,i]perylene Benzo[k]fluoranthene bis(2-Ethylhexyl)phthalate Carbazole Chrysene Dibenz[a,h]anthracene Diethylphthalate Di-n-butylphthalate Di-n-butylphthalate Fluoranthene Fluoranthene Fluorene Indeno[1,2,3-c,d]pyrene	mg/kg	45,000 45,000 120,000 230,000 21 120,000 2.1 21 210 160 2,100 2,100 82,000 82,000 8,200 30,000 21	0.082 U 0.0087 J 0.08 U 0.0087 J 0.008 U 0.012 J 0.065 J 0.08 U 0.051 J 0.13 0.017 J 0.11 0.08 U	0.0023 J 0.0012 J 0.078 U 0.01 0.033 0.078 U 0.029 0.057 0.018 0.049 0.078 U 0.0058 J 0.078 U 0.049 B 0.078 U 0.049 B 0.078 U 0.049 B	0.008 U 0.008 U 0.008 U 0.008 U 0.008 U 0.008 U 0.0019 J 0.008 U 0.0012 J 0.008 U 0.0014 J 0.008 U	0.0091 J 0.02 J 0.081 U 0.06 J 0.2 0.081 U 0.18 0.4 0.077 J 0.033 0.081 U 0.081 U 0.081 U 0.17 0.091 U 0.17 0.026 J 0.081 U	0.0086 U 0.0086 U 0.0086 U 0.0086 U 0.0022 J 0.0093 0.086 U 0.0061 J 0.018 0.0023 J 0.015 0.086 U	0.0093 J 0.034 J 1.9 0.056 J 0.12 0.35 0.17 0.51 0.1 0.43 1.6 0.02 J 0.27 0.034 J 0.074 U 0.92 0.27 0.35 0.012 J 0.079	0.014 J 0.11 0.077 U 0.17 0.53 0.12 0.54 1.2 0.19 0.98 0.077 U 0.035 J 0.5 0.077 U 0.074 0.023 J 0.21	0.0017 J 0.0031 J 0.075 U 0.013 0.051 0.075 U 0.038 0.12 0.038 0.1 0.018 J 0.075 U 0.065 0.011 0.075 U 0.029 B 0.075 U 0.092 0.002 J	0.0083 J 0.0082 U 0.082 U 0.0062 J 0.0062 J 0.0082 U 0.0023 J 0.006 J 0.0082 U 0.0052 J 0.064 J 0.082 U 0.0064 J 0.082 U 0.0062 U 0.0052 U 0.0062 U 0.0052 U 0.0082 U 0.0082 U 0.0082 U 0.082 U 0.082 U 0.082 U 0.082 U 0.082 U 0.082 U	0.011 J 0.05 J 0.075 U 0.08 B 0.4 0.075 U 0.4 1 0.11 0.87 0.075 U 0.03 J 0.03 J 0.047 J 0.075 U	0.0085 J 0.05 J 0.072 U 0.14 0.61 0.072 U 0.56 1.4 0.14 1.3 0.015 J 0.091 0.54 0.06 J 0.072 U	N/A N/A N/A N/A N/A N/A N/A N/A 0.068 J N/A	0.0039 J 0.0013 J 0.076 U 0.01 0.018 B 0.022 J 0.014 0.034 0.0044 J 0.036 1.4 0.076 U 0.041 0.0015 J 0.076 U 0.076 U 0.076 U 0.076 U 0.076 U 0.076 U 0.037 0.0038 J	0.016 J 0.017 J 0.072 U 0.097 0.57 0.063 J 0.66 1.5 0.21 1.3 0.072 U 0.051 J 0.55 0.072 U	0.0046 J 0.0098 0.072 U 0.023 0.048 0.072 U 0.035 0.09 0.015 0.075 0.051 J 0.072 U 0.051 0.072 U 0.051 0.072 U	0.052 0.023 0.084 U 0.072 0.14 0.084 U 0.15 0.37 0.055 0.3 0.084 U 0.18 0.084 U 0.18 0.084 U 0.18 0.021 0.084 U 0.084 U 0.084 U 0.084 U 0.084 U 0.085	0.0028 J 0.009 0.084 U 0.0053 J 0.022 0.084 R 0.026 0.044 0.026 0.017 B 0.084 U 0.036 0.0052 J 0.084 U 0.085 J 0.0055 J 0.0055 J
Acenaphthene Acenaphthylene Acetophenone Anthracene Benz[a]anthracene Benzo[a]pyrene Benzo[b]fluoranthene Benzo[g,h,i]perylene Benzo[k]fluoranthene bis(2-Ethylhexyl)phthalate Carbazole Chrysene Dibenz[a,h]anthracene Diethylphthalate Di-n-ocytlphthalate Di-n-ocytlphthalate Fluoranthene Fluorantene Indeno[1,2,3-c,d]pyrene Naphthalene	mg/kg	2,100 2,100 2,1000 2,1000 21 120,000 2.1 21 210 2,100 2,100 82,000 82,000 82,000 30,000 30,000 21 8.6	0.082 U 0.0087 J 0.08 U 0.0087 J 0.08 U 0.012 J 0.065 J 0.08 U 0.051 J 0.13 0.017 J 0.11 0.08 U 0.062 J 0.082 U 0.08 U	0.0023 J 0.0012 J 0.078 U 0.01 0.033 0.078 U 0.029 0.057 0.018 0.049 0.078 U 0.078 U 0.078 U 0.078 U 0.078 U 0.0058 J 0.078 U 0.049 B 0.078 U 0.069 B 0.078 U 0.091 D	0.008 U 0.008 U 0.008 U 0.008 U 0.008 U 0.008 U 0.0019 J 0.008 U	0.0091 J 0.02 J 0.081 U 0.06 J 0.2 0.081 U 0.18 0.4 0.077 J 0.33 0.081 U 0.081 U 0.17 0.026 J 0.081 U	0.0086 U 0.0086 U 0.0086 U 0.0086 U 0.0022 J 0.0093 0.086 U 0.0061 J 0.018 0.0023 J 0.015 0.086 U 0.0079 J 0.0014 J 0.086 U 0.086 U 0.086 U 0.086 U 0.086 U 0.086 U	0.0093 J 0.034 J 1.9 0.056 J 0.12 0.35 0.17 0.51 0.1 0.43 1.6 0.02 J 0.27 0.034 J 0.074 U 0.92 0.27 0.35 0.012 J 0.079 0.02 J	0.014 J 0.11 0.077 U 0.17 0.53 0.12 0.54 1.2 0.19 0.98 0.077 U 0.035 J 0.5 0.078 0.077 U 0.077 U 0.077 U 0.077 U 0.077 U 0.074 0.023 J 0.21	0.0017 J 0.0031 J 0.075 U 0.013 0.051 0.075 U 0.038 0.12 0.038 0.1 0.018 J 0.075 U 0.065 0.011 0.075 U 0.065 0.011 0.075 U 0.029 B 0.075 U 0.092 0.092 J 0.0033 0.0068 J	0.0083 J 0.0082 U 0.0082 U 0.0062 J 0.0038 J 0.0082 U 0.0023 J 0.006 J 0.0082 U 0.0052 J 0.0064 J 0.0082 U	0.011 J 0.05 J 0.075 U 0.08 B 0.4 0.075 U 0.4 1 0.11 0.87 0.075 U 0.03 J 0.03 J 0.047 J 0.075 U	0.0085 J 0.072 U 0.14 0.61 0.072 U 0.56 1.4 0.14 1.3 0.015 J 0.091 0.56 0.072 U 0.72 U 0.15 J 0.091 0.54 0.072 U	N/A N/A N/A N/A N/A N/A N/A N/A N/A 0.068 J N/A	0.0039 J 0.0013 J 0.076 U 0.01 0.018 B 0.022 J 0.014 0.034 0.0044 J 0.03 1.4 0.076 U 0.041 0.0015 J 0.076 U 0.076 U 0.076 U 0.076 U 0.076 U 0.03 0.038 J 0.0038 J	0.016 J 0.017 J 0.072 U 0.097 0.57 0.66 J 1.5 0.21 1.3 0.072 U 0.051 J 0.55 J 0.072 U	0.0046 J 0.0098 0.072 U 0.023 0.048 0.072 U 0.035 0.09 0.015 0.075 0.051 J 0.072 U 0.053 J 0.0072 U 0.072 U	0.052 0.023 0.084 U 0.072 0.14 0.084 U 0.15 0.37 0.055 0.3 0.084 U 0.18 0.021 0.084 U 0.085	0.0028 J 0.009 0.084 U 0.0053 J 0.022 0.084 R 0.026 0.044 0.026 0.02 0.017 B 0.084 U 0.084 U 0.084 U 0.084 U 0.084 U 0.084 UJ 0.085 J 0.0055 J 0.0055 J 0.0022 J
Acenaphthene Acenaphthylene Acetophenone Anthracene Benz[a]anthracene Benzo[a]pyrene Benzo[b]fluoranthene Benzo[b]fluoranthene bis(2-Ethylhexyl)phthalate Carbazole Chrysene Dibenz[a,h]anthracene Diethylphthalate Di-n-butylphthalate Di-n-ocytlphthalate Fluoranthene Fluorene Indeno[1,2,3-e,d]pyrene N-Nitrosodiphenylamine	mg/kg	210 210 210 210 210 210 210 210	0.082 U 0.0087 J 0.08 U 0.012 J 0.065 J 0.08 U 0.051 J 0.13 0.017 J 0.11 0.08 U	0.0023 J 0.0012 J 0.078 U 0.01 0.033 0.078 U 0.029 0.057 0.018 0.049 0.078 U 0.078 U 0.078 U 0.078 U 0.078 U 0.098 0.078 U 0.098 J 0.078 U 0.068 0.016 J 0.015 0.0051 J 0.078 U	0.008 U 0.008 U 0.008 U 0.008 U 0.008 U 0.008 U 0.0019 J 0.008 U 0.0014 J 0.008 U	0.0091 J 0.02 J 0.081 U 0.06 J 0.2 0.081 U 0.18 0.4 0.077 J 0.33 0.081 U 0.081 U 0.081 U 0.081 U 0.091 U	0.0086 U 0.0086 U 0.0086 U 0.0086 U 0.0022 J 0.0093 0.086 U 0.0061 J 0.018 0.0023 J 0.015 0.086 U 0.0079 J 0.0014 J 0.086 U	0.0093 J 0.034 J 1.9 0.056 J 0.12 0.35 0.17 0.51 0.1 0.43 1.6 0.02 J 0.074 U 0.92 0.27 0.35 0.012 J 0.079 0.02 J 0.079 0.02 J	0.014 J 0.11 0.077 U 0.17 0.53 0.12 0.54 1.2 0.19 0.98 0.077 U 0.035 J 0.5 0.078 0.077 U 0.077 U 0.077 U 0.077 U 0.74 0.023 J 0.21 0.24	0.0017 J 0.0031 J 0.075 U 0.013 0.075 U 0.038 0.12 0.038 0.1 0.075 U 0.018 J 0.075 U 0.065 0.011 0.075 U 0.065 0.011 0.075 U 0.002 B 0.075 U 0.002 J 0.003 J 0.0068 J	0.0083 J 0.0082 U 0.082 U 0.0062 J 0.0082 U 0.0082 U 0.0023 J 0.006 J 0.0082 U 0.0052 J 0.0082 U	0.011 J 0.05 J 0.075 U 0.08 B 0.4 0.075 U 0.4 1 0.11 0.87 0.075 U 0.03 J 0.03 J 0.075 U	0.0085 J 0.072 U 0.14 0.61 0.072 U 0.56 1.4 0.14 1.3 0.015 J 0.091 0.54 0.06 J 0.072 U 0.072 U 0.072 U 0.17 U 0.012 J 0.012 J 0.017 U 0.072 U 0.072 U	N/A	0.0039 J 0.0013 J 0.076 U 0.01 0.018 B 0.022 J 0.014 0.034 0.0044 J 0.036 U 0.076 U 0.076 U 0.076 U 0.076 U 0.076 U 0.037 0.0038 J 0.0035 J 0.0035 J 0.0045 J 0.0076 U	0.016 J 0.017 J 0.072 U 0.097 0.57 0.063 J 0.66 1.5 0.21 1.3 0.072 U 0.051 J 0.55 0.072 J 0.072 U	0.0046 J 0.0098 0.072 U 0.023 0.048 0.072 U 0.035 0.09 0.015 0.072 U 0.051 J 0.072 U 0.053 J 0.072 U	0.052 0.023 0.084 U 0.072 0.14 0.084 U 0.15 0.37 0.055 0.3 0.084 U 0.18 0.021 0.084 U	0.0028 J 0.009 0.084 U 0.0053 J 0.022 0.084 R 0.026 0.044 0.026 0.017 B 0.084 U 0.036 0.0052 J 0.084 U 0.084 UJ 0.084 UJ 0.036 0.0055 J 0.0022 J 0.0024 U 0.084 U 0.084 UJ
Acenaphthene Acenaphthylene Acetophenone Anthracene Benz[a]anthracene Benzo[a]pyrene Benzo[b]fluoranthene Benzo[k]fluoranthene Benzo[k]fluoranthene bis(2-Ethylhexyl)phthalate Carbazole Chrysene Dibenz[a,h]anthracene Diethylphthalate Di-n-ocytlphthalate Di-n-ocytlphthalate Fluoranthene Fluorene Indeno[1,2,3-c,d]pyrene Naphthalene N-Nitrosodiphenylamine Pentachlorophenol	mg/kg	2,100 2,100 2,1000 2,1000 21 120,000 2.1 21 210 2,100 2,100 82,000 82,000 82,000 30,000 30,000 21 8.6	0.082 U 0.0087 J 0.08 U 0.012 J 0.065 J 0.08 U 0.051 J 0.13 0.017 J 0.11 0.08 U 0.08 U 0.082 U 0.082 U 0.082 U 0.08 U	0.0023 J 0.0012 J 0.078 U 0.01 0.033 0.078 U 0.029 0.057 0.018 0.049 0.078 U 0.0051 J 0.078 U 0.078 U	0.008 U 0.008 U 0.008 U 0.008 U 0.008 U 0.0019 J 0.008 U 0.054 B 0.081 U 0.009 U 0.008 U	0.0091 J 0.02 J 0.081 U 0.06 J 0.2 0.081 U 0.18 0.4 0.077 J 0.33 0.081 U 0.17 0.026 J 0.081 U 0.082 U 0.081 U	0.0086 U 0.0086 U 0.0086 U 0.0086 U 0.0022 J 0.0093 0.086 U 0.0061 J 0.018 0.0023 J 0.086 U	0.0093 J 0.034 J 1.9 0.056 J 0.12 0.35 0.17 0.51 0.1 0.43 1.6 0.02 J 0.074 U 0.92 0.079 0.012 J 0.079 0.02 J 0.079 0.02 J 0.079 0.010 J	0.014 J 0.11 0.077 U 0.17 0.53 0.12 0.54 1.2 0.19 0.98 0.077 U 0.035 J 0.5 0.077 U 0.077 U 0.077 U 0.077 U 0.077 U 0.077 U 0.023 J 0.21 0.24 0.077 U 0.19 U	0.0017 J 0.0031 J 0.075 U 0.013 0.075 U 0.038 0.12 0.038 0.1 0.018 J 0.075 U 0.065 0.011 0.075 U 0.029 B 0.075 U 0.092 0.002 J 0.003 0.0068 J 0.075 U 0.19 U	0.0083 J 0.0082 U 0.082 U 0.0062 J 0.0082 U 0.0023 J 0.006 J 0.0082 U	0.011 J 0.05 J 0.075 U 0.08 B 0.4 0.075 U 0.4 1 0.11 0.87 0.075 U 0.03 J 0.03 J 0.075 U 0.090 J	0.0085 J 0.072 U 0.14 0.61 0.072 U 0.56 1.4 0.14 1.3 0.015 J 0.091 0.54 0.062 U 0.072 U	N/A	0.0039 J 0.0013 J 0.076 U 0.01 0.01 0.018 B 0.022 J 0.014 0.034 0.0044 J 0.003 1.4 0.076 U	0.016 J 0.017 J 0.072 U 0.097 0.57 0.063 J 0.66 1.5 0.21 1.3 0.072 U 0.051 J 0.55 0.072 J 0.072 U 0.18 U	0.0046 J 0.0098 0.072 U 0.023 0.048 0.072 U 0.035 0.09 0.015 0.075 0.051 J 0.072 U 0.13 0.0041 J 0.015 0.027 0.072 U 0.018 U	0.052 0.023 0.084 U 0.072 0.14 0.084 U 0.15 0.37 0.055 0.3 0.084 U 0.18 0.021 0.084 U 0.27	0.0028 J 0.009 0.084 U 0.0053 J 0.022 0.084 R 0.026 0.044 0.026 0.017 B 0.084 U 0.036 0.0052 J 0.084 U 0.084 U 0.084 U 0.084 U 0.085 J 0.0055 J 0.022 J 0.012 J 0.036 0.0051 J 0.036 0.0052 J 0.084 U 0.085 J
Acenaphthene Acenaphthylene Acetophenone Acetophenone Benz[a]anthracene Benza[a]pyrene Benzo[a]pyrene Benzo[b]fluoranthene Benzo[k]fluoranthene Benzo[k]fluoranthene Bis(2-Ethylhexyl)phthalate Carbazole Chrysene Dibenz[a,h]anthracene Diethylphthalate Di-n-butylphthalate Di-n-ocylphthalate Di-n-ocylphthalate Fluoranthene Fluorene Indeno[1,2,3-c,d]pyrene Naphthalene N-Nitrosodiphenylamine Pentachlorophenol Phenanthrene	mg/kg	210 210 210000 210000 211 210000 2.1 21 210 210 210 2.1 660,000 82,000 82,000 30,000 30,000 470 4	0.082 U 0.0087 J 0.08 U 0.0087 J 0.08 U 0.012 J 0.065 J 0.08 U 0.051 J 0.13 0.017 J 0.11 0.08 U 0.062 J 0.082 U 0.08 U 0.09 D 0.082 U 0.095	0.0023 J 0.0012 J 0.078 U 0.01 0.033 0.078 U 0.029 0.057 0.018 0.049 0.078 U 0.078 U 0.078 U 0.078 U 0.078 U 0.098 0.078 U 0.098 J 0.078 U 0.068 0.016 J 0.015 0.0051 J 0.078 U	0.008 U 0.008 U 0.008 U 0.008 U 0.008 U 0.008 U 0.0019 J 0.008 U 0.0014 J 0.008 U	0.0091 J 0.02 J 0.081 U 0.06 J 0.2 0.081 U 0.18 0.4 0.077 J 0.33 0.081 U 0.081 U 0.081 U 0.081 U 0.081 U 0.077 J 0.026 J 0.081 U 0.082 U 0.082 U 0.081 U 0.082 U 0.081 U 0.081 U 0.081 U 0.082 U	0.0086 U 0.0086 U 0.0086 U 0.0086 U 0.0022 J 0.0093 0.086 U 0.0061 J 0.018 0.0023 J 0.015 0.086 U 0.0079 J 0.0014 J 0.086 U	0.0093 J 0.034 J 1.9 0.056 J 0.12 0.35 0.17 0.51 0.1 0.43 1.6 0.02 J 0.27 0.034 J 0.074 U 0.92 0.27 0.035 0.012 J 0.079 0.02 J 0.074 U 0.19 U 0.19 U	0.014 J 0.11 0.077 U 0.17 0.53 0.12 0.54 1.2 0.19 0.98 0.077 U 0.035 J 0.5 0.078 0.077 U 0.077 U 0.077 U 0.077 U 0.74 0.023 J 0.21 0.24	0.0017 J 0.0031 J 0.075 U 0.013 0.075 U 0.038 0.12 0.038 0.1 0.075 U 0.038 0.1 0.018 J 0.075 U 0.029 B 0.075 U 0.029 B 0.075 U 0.092 0.002 J 0.033 0.0068 J 0.075 U 0.19 U 0.094	0.0083 J 0.0082 U 0.082 U 0.0062 J 0.0082 U 0.0062 J 0.0083 J 0.0082 U 0.0052 J 0.0052 J 0.0052 U 0.0052 U 0.0052 U 0.0052 U 0.0082 U 0.082 U 0.0055 U 0.0082 U	0.011 J 0.05 J 0.075 U 0.08 B 0.4 0.075 U 0.4 1 0.11 0.87 0.075 U 0.03 J 0.03 J 0.075 U 0.13	0.0085 J 0.05 J 0.072 U 0.14 0.61 0.072 U 0.56 1.4 0.14 1.3 0.015 J 0.091 0.54 0.06 J 0.072 U 0.018 U 0.18 U	N/A N/A N/A N/A N/A N/A N/A N/A 0.068 J N/A	0.0039 J 0.0013 J 0.076 U 0.01 0.018 B 0.022 J 0.014 0.034 0.0044 J 0.03 1.4 0.076 U 0.091 U	0.016 J 0.017 J 0.072 U 0.097 0.57 0.063 J 0.66 1.5 0.21 1.3 0.072 U 0.051 J 0.55 0.072 U 0.19 0.19 0.19 0.19 0.19 0.19 0.19	0.0046 J 0.0098 0.072 U 0.023 0.048 0.072 U 0.035 0.09 0.015 0.075 0.051 J 0.072 U 0.13 0.0041 J 0.015 0.0072 U 0.015	0.052 0.023 0.084 U 0.072 0.14 0.084 U 0.15 0.37 0.055 0.3 0.084 U 0.084 U 0.18 0.021 0.084 U 0.27	0.0028 J 0.009 0.084 U 0.0053 J 0.022 0.084 R 0.026 0.044 0.026 0.017 B 0.084 U 0.036 0.0052 J 0.084 U 0.084 U 0.084 U 0.084 UJ
Acenaphthene Acenaphthylene Acetophenone Anthracene Benz[a]anthracene Benzo[a]pyrene Benzo[b]fluoranthene Benzo[k]fluoranthene Benzo[k]fluoranthene bis(2-Ethylhexyl)phthalate Carbazole Chrysene Dibenz[a,h]anthracene Diethylphthalate Di-n-ocytlphthalate Di-n-ocytlphthalate Fluoranthene Fluorene Indeno[1,2,3-c,d]pyrene Naphthalene N-Nitrosodiphenylamine Pentachlorophenol	mg/kg	210 210 210 210 210 210 210 210	0.082 U 0.0087 J 0.08 U 0.012 J 0.065 J 0.08 U 0.051 J 0.13 0.017 J 0.11 0.08 U 0.08 U 0.082 U 0.082 U 0.082 U 0.08 U	0.0023 J 0.0012 J 0.078 U 0.01 0.033 0.078 U 0.029 0.057 0.018 0.049 0.078 U 0.029 0.0058 J 0.078 U 0.049 B 0.078 U 0.049 B 0.078 U 0.049 C 0.050 J 0.078 U 0.078 U 0.049 C 0.049 C 0.078 U 0.049 C 0.	0.008 U 0.008 U 0.008 U 0.008 U 0.008 U 0.008 U 0.0019 J 0.008 U 0.0012 J 0.008 U	0.0091 J 0.02 J 0.081 U 0.06 J 0.2 0.081 U 0.18 0.4 0.077 J 0.33 0.081 U 0.17 0.026 J 0.081 U 0.082 U 0.081 U	0.0086 U 0.0086 U 0.0086 U 0.0086 U 0.0022 J 0.0093 0.086 U 0.0061 J 0.018 0.0023 J 0.015 0.086 U 0.012 0.0086 U 0.0021 J 0.0086 U 0.0086 U 0.0021 J	0.0093 J 0.034 J 1.9 0.056 J 0.12 0.35 0.17 0.51 0.1 0.43 1.6 0.02 J 0.074 U 0.92 0.079 0.012 J 0.079 0.02 J 0.079 0.02 J 0.079 0.010 J	0.014 J 0.11 0.077 U 0.17 0.53 0.12 0.54 1.2 0.19 0.98 0.077 U 0.035 J 0.5 0.078 0.077 U 0.077 U 0.077 U 0.077 U 0.077 U 0.074 0.023 J 0.21 0.24 0.077 U 0.19 U 0.33	0.0017 J 0.0031 J 0.075 U 0.013 0.075 U 0.038 0.12 0.038 0.1 0.018 J 0.075 U 0.065 0.011 0.075 U 0.029 B 0.075 U 0.092 0.002 J 0.003 0.0068 J 0.075 U 0.19 U	0.0083 J 0.0082 U 0.082 U 0.0062 J 0.0082 U 0.0023 J 0.006 J 0.0082 U	0.011 J 0.05 J 0.075 U 0.08 B 0.4 0.075 U 0.4 1 0.11 0.87 0.075 U 0.03 J 0.03 J 0.075 U 0.090 J	0.0085 J 0.072 U 0.14 0.61 0.072 U 0.56 1.4 0.14 1.3 0.015 J 0.091 0.54 0.062 U 0.072 U	N/A	0.0039 J 0.0013 J 0.076 U 0.01 0.01 0.018 B 0.022 J 0.014 0.034 0.0044 J 0.003 1.4 0.076 U	0.016 J 0.017 J 0.072 U 0.097 0.57 0.063 J 0.66 1.5 0.21 1.3 0.072 U 0.051 J 0.55 0.072 J 0.072 U 0.18 U	0.0046 J 0.0098 0.072 U 0.023 0.048 0.072 U 0.035 0.09 0.015 0.075 0.051 J 0.072 U 0.13 0.0041 J 0.015 0.027 0.072 U 0.018 U	0.052 0.023 0.084 U 0.072 0.14 0.084 U 0.15 0.37 0.055 0.3 0.084 U 0.18 0.021 0.084 U 0.27	0.0028 J 0.009 0.084 U 0.0053 J 0.022 0.084 R 0.026 0.044 0.026 0.017 B 0.084 U 0.036 0.0052 J 0.084 U 0.084 U 0.084 U 0.084 U 0.085 J 0.0055 J 0.022 J 0.012 J 0.036 0.0051 J 0.036 0.0052 J 0.084 U 0.085 J
Acenaphthene Acenaphthylene Acetophenone Anthracene Benz[a]anthracene Benzaldehyde Benzo[a]pyrene Benzo[b]fluoranthene Benzo[g,h,i]perylene Benzo[k]fluoranthene bis(2-Ethylhexyl)phthalate Carbazole Chrysene Dibenz[a,h]anthracene Diethylphthalate Di-n-butylphthalate Di-n-butylphthalate Fluoranthene Fluoranthene Indeno[1,2,3-c,d]pyrene Naphthalene N-Nitrosodiphenylamine Pentachlorophenol Phenanthrene Phenol	mg/kg	2,100 2,100 2,100 21 21 21 210 210 2,100 2,100 2,100 2,100 2,100 30,000 8,200 8,200 8,200 8,200 8,200 470 4	0.082 U 0.0087 J 0.08 U 0.0087 J 0.008 U 0.012 J 0.065 J 0.08 U 0.051 J 0.13 0.017 J 0.11 0.08 U 0.062 J 0.082 U 0.08 U 0.08 U 0.08 U 0.08 U 0.08 U 0.08 U 0.095 0.082 U 0.082 U 0.095	0.0023 J 0.0012 J 0.078 U 0.01 0.033 0.078 U 0.029 0.057 0.018 0.049 0.078 U	0.008 U 0.008 U 0.008 U 0.008 U 0.008 U 0.008 U 0.0019 J 0.008 U 0.0019 J 0.0019 J	0.0091 J 0.02 J 0.081 U 0.06 J 0.2 0.081 U 0.18 0.4 0.077 J 0.031 U 0.081 U	0.0086 U 0.0086 U 0.0086 U 0.0086 U 0.0023 J 0.0093 0.086 U 0.0061 J 0.018 0.015 0.086 U 0.0079 J 0.0014 J 0.086 U 0.099 J 0.012 0.0086 U 0.0021 J 0.0086 U 0.0086 U 0.0086 U	0.0093 J 0.034 J 1.9 0.056 J 0.12 0.35 0.17 0.51 0.1 0.43 1.6 0.02 J 0.27 0.034 J 0.074 U 0.92 0.27 0.03 D 0.074 U 0.91 0.079 0.02 J	0.014 J 0.11 0.077 U 0.17 0.53 0.12 0.54 1.2 0.19 0.98 0.077 U 0.035 J 0.5 0.077 U 0.071 U	0.0017 J 0.0031 J 0.075 U 0.013 0.075 U 0.038 0.12 0.038 0.1 0.075 U 0.018 J 0.075 U 0.065 0.011 0.075 U 0.029 B 0.075 U 0.092 0.002 J 0.003 0.075 U 0.092 0.002 J 0.003 U 0.075 U 0.092 U 0.005 U 0.092 U 0.092 U 0.092 J 0.003 U 0.075 U 0.092 U 0.092 J	0.0083 J 0.0082 U 0.082 U 0.0062 J 0.0083 J 0.0082 U 0.0023 J 0.006 J 0.0082 U 0.0052 J 0.0064 J 0.082 U 0.0052 U 0.0052 U 0.0082 U 0.0082 U 0.082 U	0.011 J 0.05 J 0.075 U 0.08 B 0.4 0.075 U 0.4 1 0.11 0.87 0.075 U 0.03 J 0.03 J 0.047 J 0.075 U	0.0085 J 0.05 J 0.072 U 0.14 0.61 0.072 U 0.56 1.4 0.14 1.3 0.015 J 0.091 0.54 0.06 J 0.072 U	N/A	0.0039 J 0.0013 J 0.076 U 0.01 0.018 B 0.022 J 0.014 0.034 0.0044 J 0.035 J 0.076 U	0.016 J 0.017 J 0.072 U 0.097 0.57 0.66 J 1.5 0.21 1.3 0.072 U 0.051 J 0.55 0.072 U	0.0046 J 0.0098 0.072 U 0.023 0.048 0.072 U 0.035 0.09 0.015 0.075 0.051 J 0.072 U 0.051 J 0.072 U 0.13 0.0041 J 0.015 0.027 0.072 U	0.052 0.023 0.084 U 0.072 0.14 0.084 U 0.15 0.37 0.085 0.3 0.084 U 0.18 0.084 U 0.27 0.082 0.056 0.12 0.084 U 0.21 U 0.28	0.0028 J 0.009 0.084 U 0.0053 J 0.022 0.084 R 0.026 0.044 0.026 0.017 B 0.084 U 0.036 0.0052 J 0.084 U 0.084 UJ
Acenaphthene Acenaphthylene Acetophenone Anthracene Benz[a]anthracene Benza[dhyde Benzo[a]pyrene Benzo[b]fluoranthene Benzo[k]fluoranthene bis(2-Ethylhexyl)phthalate Carbazole Chrysene Dibenz[a,h]anthracene Dibenz[a,h]anthracene Diethylphthalate Di-n-butylphthalate Di-n-ocytlphthalate Fluoranthene Fluorene Indeno[1,2,3-c,d]pyrene Naphthalene N-Nitrosodiphenylamine Pentachlorophenol Phenanthrene Phenol Pyrene PCBs Aroclor 1242	mg/kg	210 210,000 230,000 211 120,000 2.1 21 210 160 2.11 660,000 82,000 82,000 30,000 30,000 21 8.6 470 4	0.082 U 0.0087 J 0.08 U 0.012 J 0.065 J 0.08 U 0.051 J 0.13 0.017 J 0.11 0.08 U 0.082 U 0.082 U 0.082 U 0.08 U	0.0023 J 0.0012 J 0.078 U 0.01 0.033 0.078 U 0.029 0.057 0.018 0.049 0.078 U 0.015 0.0051 J 0.078 U	0.008 U 0.008 U 0.008 U 0.008 U 0.008 U 0.008 U 0.0019 J 0.008 U	0.0091 J 0.02 J 0.081 U 0.06 J 0.2 0.081 U 0.18 0.4 0.077 J 0.33 0.081 U 0.081 U 0.081 U 0.081 U 0.091 U	0.0086 U 0.0086 U 0.0086 U 0.0086 U 0.0021 J 0.0093 0.086 U 0.0061 J 0.018 0.0023 J 0.015 0.086 U 0.0064 U 0.0079 J 0.0014 J 0.086 U 0.086 U 0.086 U 0.086 U 0.0021 J 0.0086 U 0.0086 U 0.0012 0.0086 U 0.0014 J 0.0086 U 0.0014 J 0.0086 U 0.0014 J 0.0086 U 0.0086 U 0.0096 U	0.0093 J 0.034 J 1.9 0.056 J 0.12 0.35 0.17 0.51 0.1 0.43 1.6 0.02 J 0.27 0.034 J 0.074 U 0.92 0.27 0.035 0.012 J 0.079 0.02 J 0.074 U 0.19 U 0.19 U 0.18 0.22 0.38	0.014 J 0.11 0.077 U 0.17 0.53 0.12 0.54 1.2 0.19 0.98 0.077 U 0.035 J 0.5 0.077 U 0.077 U 0.077 U 0.077 U 0.077 U 0.19 U 0.19 U 0.19 U 0.19 U 0.19 U 0.33 0.35 J 0.55	0.0017 J 0.0031 J 0.075 U 0.013 0.075 U 0.038 0.12 0.038 0.1 0.075 U 0.018 J 0.075 U 0.065 0.011 0.075 U 0.029 B 0.075 U 0.092 0.002 J 0.003 0.0068 J 0.075 U 0.19 U 0.075 U 0.075 U 0.075 U 0.075 U 0.092	0.0083 J 0.0082 U 0.082 U 0.0062 J 0.0082 U 0.0092 U	0.011 J 0.05 J 0.075 U 0.08 B 0.4 0.075 U 0.4 1 0.11 0.87 0.075 U 0.03 J 0.03 J 0.075 U 0.52 0.0083 J 0.13 0.045 J 0.075 U 0.19 U 0.18 B 0.075 U 0.18 B	0.0085 J 0.072 U 0.14 0.61 0.072 U 0.56 1.4 0.14 1.3 0.015 J 0.091 0.54 0.06 J 0.072 U	N/A	0.0039 J 0.0013 J 0.076 U 0.01 0.018 B 0.022 J 0.014 0.034 0.0044 J 0.034 0.0076 U 0.076 U 0.075 U 0.0038 J 0.0045 J 0.0045 J 0.00552 U	0.016 J 0.017 J 0.072 U 0.097 0.57 0.66 1.5 0.21 1.3 0.072 U 0.051 J 0.55 0.072 J 0.072 U 0.18 U 0.18 U 0.43 0.072 U 0.71	0.0046 J 0.0098 0.072 U 0.023 0.048 0.072 U 0.035 0.09 0.015 0.072 U 0.051 J 0.072 U 0.13 0.0041 J 0.015 0.027 0.072 U 0.18 U 0.12 0.072 U 0.18 U 0.11	0.052 0.023 0.084 U 0.072 0.14 0.084 U 0.15 0.37 0.055 0.3 0.084 U 0.18 0.021 0.084 U 0.084 U 0.084 U 0.084 U 0.27 0.084 U 0.27 0.084 U 0.21 U 0.21 U 0.28 U 0.28 U 0.21 U 0.28 U 0.21 U 0.28 U 0.26	0.0028 J 0.009 0.084 U 0.0053 J 0.022 0.084 R 0.026 0.044 0.026 0.02 0.017 B 0.084 U 0.085 J 0.061 0.084 U 0.21 R 0.026 0.084 R 0.042
Acenaphthene Acenaphthylene Acetophenone Anthracene Benz[a]anthracene Benzaldehyde Benzo[a]pyrene Benzo[b]fluoranthene Benzo[k]fluoranthene Benzo[k]fluoranthene Bis(2-Ethylhexyl)phthalate Carbazole Chrysene Dibenz[a,h]anthracene Diethylphthalate Di-n-outylphthalate Di-n-outylphthalate Fluoranthene Fluoranthene Fluoranthene Indeno[1,2,3-c,d]pyrene Naphthalene N-Nitrosodiphenylamine Pentachlorophenol Phenol Pyrene PCBs Aroclor 1242 Aroclor 1242 Aroclor 1248	mg/kg	45,000   45,000   120,000   230,000   21   120,000   2.1   21   210   160   2.1   660,000   82,000   82,000   82,000   30,000   21   8.6   470   4   250,000   23,000   23,000   23,000	0.082 U 0.0087 J 0.08 U 0.0087 J 0.08 U 0.012 J 0.065 J 0.08 U 0.051 J 0.13 0.017 J 0.11 0.08 U 0.062 J 0.082 U 0.08 S 0.08 U	0.0023 J 0.0012 J 0.078 U 0.01 0.033 0.078 U 0.029 0.057 0.018 0.049 0.078 U 0.029 0.0058 J 0.078 U 0.049 B 0.078 U 0.049 B 0.078 U 0.049 C 0.051 J 0.078 U 0.078 U 0.051 J 0.078 U 0.053 U 0.0638 U 0.0638 U	0.008 U 0.008 U 0.008 U 0.008 U 0.008 U 0.008 U 0.0019 J 0.008 U 0.0012 J 0.008 U	0.0091 J 0.02 J 0.081 U 0.06 J 0.2 0.081 U 0.18 0.4 0.077 J 0.33 0.081 U 0.082 U 0.081 U 0.081 U 0.092 U 0.081 U 0.093 U 0.094 U 0.095 U 0.095 U 0.096 U	0.0086 U 0.0086 U 0.0086 U 0.0086 U 0.0023 J 0.0061 J 0.018 0.0023 J 0.015 0.086 U 0.0079 J 0.0014 J 0.086 U 0.099 J 0.0012	0.0093 J 0.034 J 1.9 0.056 J 0.12 0.35 0.17 0.51 0.1 0.43 1.6 0.02 J 0.27 0.034 J 0.074 U 0.92 0.27 0.035 0.012 J 0.074 U 0.19 U 0.19 U 0.18 0.22 0.38	0.014 J 0.11 0.077 U 0.17 0.53 0.12 0.54 1.2 0.19 0.98 0.077 U 0.035 J 0.5 0.078 0.077 U 0.077 U 0.077 U 0.077 U 0.071 U 0.74 0.023 J 0.21 0.24 0.077 U 0.19 U 0.33 0.35 J 0.59	0.0017 J 0.0031 J 0.075 U 0.013 0.075 U 0.038 0.12 0.038 0.1 0.075 U 0.018 J 0.075 U 0.065 0.011 0.075 U 0.029 B 0.075 U 0.092 0.002 J 0.033 0.0068 J 0.075 U 0.075 U 0.075 U 0.075 U 0.075 U 0.092	0.0083 J 0.0082 U 0.082 U 0.0062 J 0.0082 U 0.0062 J 0.0083 J 0.0082 U 0.0063 J 0.0064 J 0.0082 U 0.0052 J 0.064 J 0.0082 U 0.0082 U 0.082 U 0.081 N/A	0.011 J 0.05 J 0.075 U 0.08 B 0.4 0.075 U 0.4 1 0.11 0.87 0.075 U 0.03 J 0.075 U 0.13	0.0085 J 0.05 J 0.072 U 0.14 0.61 0.072 U 0.56 1.4 0.14 1.3 0.015 J 0.091 0.54 0.06 J 0.072 U 0.074	N/A	0.0039 J 0.0013 J 0.076 U 0.01 0.018 B 0.022 J 0.014 0.034 0.0044 J 0.034 1.4 0.076 U 0.075 J 0.0045 J 0.076 U 0.076 U 0.076 U 0.076 U 0.076 U 0.076 U 0.0552 U 0.0552 U	0.016 J 0.017 J 0.072 U 0.097 0.57 0.063 J 0.66 1.5 0.21 1.3 0.072 U 0.051 J 0.55 0.072 J 0.072 U 0.77 0.017 J 0.19 0.19 0.19 0.19 0.19 0.19 0.19 0.19	0.0046 J 0.0098 0.072 U 0.023 0.048 0.072 U 0.035 0.09 0.015 0.075 0.051 J 0.072 U 0.13 0.0041 J 0.015 0.027 U 0.15 0.072 U 0.15 0.072 U 0.11	0.052 0.023 0.084 U 0.072 0.14 0.084 U 0.15 0.37 0.055 0.3 0.084 U 0.21 0.084 U 0.227 0.082 0.056 0.12 0.084 U 0.21 U 0.28 0.084 U 0.21 U 0.28 0.084 U	0.0028 J 0.009 0.084 U 0.0053 J 0.022 0.084 R 0.026 0.044 0.026 0.017 B 0.084 U 0.036 0.0052 J 0.084 U 0.084 UJ 0.084 UJ 0.084 UJ 0.084 UJ 0.084 UJ 0.084 UJ 0.084 U 0.084 UJ 0.084 UJ 0.084 UJ 0.084 UJ 0.084 UJ 0.085 J 0.0057 U 0.0578 U
Acenaphthene Acenaphthylene Acetophenone Anthracene Benz[a]anthracene Benzo[a]pyrene Benzo[b]fluoranthene Benzo[s,h.i]perylene Benzo[s,hi]perylene Benzo[k]fluoranthene bis(2-Ethylhexyl)phthalate Carbazole Chrysene Diehz[a,h]anthracene Diethylphthalate Di-n-butylphthalate Di-n-butylphthalate Fluoranthene Fluoranthene Fluoranthene Indeno[1,2,3-c,d]pyrene Naphthalene N-Nitrosodiphenylamine Pentachlorophenol Phenanthrene Phenol Pyrene PCBs Aroclor 1242 Aroclor 1248 Aroclor 1254	mg/kg	2,100 2,100 2,100 2,100 21 120,000 2.1 21 210 160 2,100 2,100 82,000 82,000 82,000 30,000 21 8.6 470 4 250,000 23,000 23,000	0.082 U 0.0087 J 0.08 U 0.0087 J 0.08 U 0.012 J 0.065 J 0.08 U 0.051 J 0.13 0.017 J 0.11 0.08 U 0.062 J 0.082 U 0.08 U 0.08 U 0.08 U 0.08 U 0.095 0.082 U 0.08 U 0.095 0.082 U 0.08 U 0.095 0.085 U 0.08 U 0.095	0.0023 J 0.0012 J 0.078 U 0.01 0.033 0.078 U 0.029 0.057 0.018 0.049 0.078 U 0.049 B 0.078 U 0.068 U 0.068 U 0.0638 U 0.0638 U 0.0638 U	0.008 U 0.0019 J 0.0019 J 0.0023 J	0.0091 J 0.02 J 0.081 U 0.06 J 0.2 0.081 U 0.18 0.4 0.077 J 0.081 U 0.091	0.0086 U 0.0086 U 0.0086 U 0.0086 U 0.0023 J 0.0061 J 0.018 0.0061 J 0.018 0.086 U 0.0079 J 0.0086 U 0.086 U 0.099 J 0.0012 0.0086 U 0.0021 J 0.0086 U 0.012 U 0.0086 U 0.014 J 0.0086 U 0.009 J	0.0093 J 0.034 J 1.9 0.056 J 0.12 0.35 0.17 0.51 0.1 0.43 1.6 0.02 J 0.27 0.034 J 0.074 U 0.92 0.27 0.35 0.012 J 0.074 U 0.92 0.27 0.38 0.012 J 0.074 U 0.19 U 0.19 U 0.18 0.22 0.38	0.014 J 0.11 0.077 U 0.17 0.53 0.12 0.54 1.2 0.19 0.98 0.077 U 0.035 J 0.5 0.077 U 0.74 0.023 J 0.21 0.24 0.077 U 0.33 0.035 J 0.59	0.0017 J 0.0031 J 0.075 U 0.013 0.075 U 0.038 0.12 0.038 0.1 0.018 J 0.075 U 0.065 0.011 0.075 U 0.029 B 0.075 U 0.092 0.002 J 0.003 0.0908 J 0.075 U 0.092 0.002 J 0.0059 U 0.075 U 0.092	0.0083 J 0.0082 U 0.082 U 0.0062 J 0.0082 U 0.0023 J 0.006 J 0.006 J 0.0082 U 0.0052 J 0.064 J 0.082 U 0.0052 U 0.0082 U 0.0082 U 0.082 U 0.084 J 0.085 U	0.011 J 0.05 J 0.075 U 0.08 B 0.4 0.075 U 0.4 1 0.11 0.87 0.075 U 0.03 J 0.03 J 0.047 J 0.075 U 0.52 0.0083 J 0.13 0.045 J 0.19 U 0.18 B 0.075 U 0.43	0.0085 J 0.05 J 0.072 U 0.14 0.61 0.072 U 0.56 1.4 0.14 1.3 0.015 J 0.091 0.54 0.06 J 0.072 U 0.074	N/A	0.0039 J 0.0013 J 0.076 U 0.01 0.018 B 0.022 J 0.014 0.034 0.0044 J 0.003 1.4 0.076 U 0.076 U 0.076 U 0.076 U 0.076 U 0.035 J 0.0045 J 0.076 U 0.096 U 0.0976 U 0.0976 U 0.0976 U 0.0976 U 0.0975 U	0.016 J 0.017 J 0.072 U 0.097 0.57 0.66 J 1.5 0.21 1.3 0.072 U 0.051 J 0.052 U 0.072 U 0.77 0.017 J 0.19 0.19 0.19 0.18 U 0.43 0.072 U 0.71	0.0046 J 0.0098 0.072 U 0.023 0.048 0.072 U 0.035 0.09 0.015 0.075 0.051 J 0.072 U 0.051 J 0.072 U 0.13 0.0041 J 0.015 0.027 0.072 U 0.13 0.0041 J 0.015 0.072 U 0.15	0.052 0.023 0.084 U 0.072 0.14 0.084 U 0.15 0.37 0.055 0.3 0.084 U 0.18 0.084 U 0.27 0.082 0.056 0.12 0.084 U 0.21 U 0.228 0.084 U 0.228 0.084 U 0.26	0.0028 J 0.009 0.084 U 0.0053 J 0.022 0.084 R 0.026 0.044 0.026 0.017 B 0.084 U 0.085 J 0.002 J 0.005
Acenaphthene Acenaphthylene Acetophenone Anthracene Benz[a]anthracene Benzo[a]pyrene Benzo[b]fluoranthene Benzo[g,h,i]perylene Benzo[k]fluoranthene bis(2-Ethylhexyl)phthalate Carbazole Chrysene Dibenz[a,h]anthracene Diethylphthalate Di-n-butylphthalate Di-n-butylphthalate Fluoranthene Fluoranthene Indeno[1,2,3-c,d]pyrene Naphthalene N-Nitrosodiphenylamine Pentachlorophenol Phenanthrene Phenol Pyrene PCBs Aroclor 1242 Aroclor 1248 Aroclor 1254 Aroclor 1256 Aroclor 1254 Aroclor 1256	mg/kg	2,100 2,100 2,100 2,100 21 120,000 2.1 21 210 160 2,100 2,100 82,000 82,000 82,000 30,000 21 8.6 470 4 250,000 23,000 23,000	0.082 U 0.0087 J 0.08 U 0.0087 J 0.08 U 0.012 J 0.065 J 0.08 U 0.051 J 0.13 0.017 J 0.11 0.08 U 0.082 U 0.085 U 0.085 U 0.085 U 0.085 U 0.084 U 0.085 U 0.085 U 0.085 U 0.095 N 0.085 U 0.095 N 0.085 U 0.095 N 0.087 U 0.095 N 0.088 U 0.095 N 0.095	0.0023 J 0.0012 J 0.078 U 0.01 0.033 0.078 U 0.057 0.018 0.049 0.078 U 0.078 U 0.078 U 0.078 U 0.078 U 0.078 U 0.0058 J 0.078 U 0.049 B 0.078 U 0.049 B 0.078 U 0.095 J 0.095	0.008 U 0.008 U 0.008 U 0.008 U 0.008 U 0.008 U 0.0019 J 0.008 U	0.0091 J 0.02 J 0.081 U 0.06 J 0.2 0.081 U 0.18 0.4 0.077 J 0.33 0.081 U 0.092 U 0.092 U 0.093 U 0.094 U 0.095 U 0.095 U 0.096 U	0.0086 U 0.0086 U 0.0086 U 0.0086 U 0.0093 0.086 U 0.0001 J 0.018 0.0023 J 0.015 0.086 U 0.0086 U 0.086 U 0.086 U 0.0086 U 0.0086 U 0.086 U 0.0996 0.0021 J 0.0086 U 0.0052 J 0.0086 U 0.0096	0.0093 J 0.034 J 1.9 0.056 J 0.12 0.35 0.17 0.51 0.1 0.43 1.6 0.02 J 0.074 U 0.92 0.27 0.35 0.012 J 0.074 U 0.19 U 0.19 U 0.18 0.22 0.38	0.014 J 0.11 0.077 U 0.17 0.53 0.12 0.54 1.2 0.19 0.98 0.077 U 0.035 J 0.5 0.078 0.077 U 0.077 U 0.077 U 0.077 U 0.077 U 0.077 U 0.74 0.023 J 0.21 0.24 0.077 U 0.19 U 0.19 U 0.19 U 0.19 U 0.19 U 0.19 U 0.33 0.035 J 0.59	0.0017 J 0.0031 J 0.075 U 0.013 0.0551 0.075 U 0.038 0.12 0.038 0.1 0.018 J 0.075 U 0.065 0.011 0.075 U 0.065 0.011 0.075 U 0.029 B 0.075 U 0.092 0.002 J 0.033 0.0068 J 0.075 U 0.19 U 0.094 0.075 U 0.0975 U 0.092 0.092 J 0.033	0.0083 J 0.0082 U 0.082 U 0.0062 J 0.0038 J 0.0082 U 0.0023 J 0.006 J 0.0082 U 0.0052 J 0.064 J 0.082 U 0.0064 J 0.082 U 0.0082 U 0.082 U	0.011 J 0.05 J 0.075 U 0.08 B 0.4 0.075 U 0.4 1 0.11 0.87 0.075 U 0.03 J 0.03 J 0.047 J 0.075 U 0.056 U 0.0556 U 0.0556 U	0.0085 J 0.05 J 0.072 U 0.14 0.61 0.072 U 0.56 1.4 0.14 1.3 0.015 J 0.091 0.54 0.06 J 0.072 U 0.18 U 0.74	N/A	0.0039 J 0.0013 J 0.076 U 0.01 0.018 B 0.022 J 0.014 0.034 0.0044 J 0.035 1.4 0.076 U 0.075 U 0.0552 U 0.0552 U 0.0552 U	0.016 J 0.017 J 0.072 U 0.77 0.017 J 0.19 0.19 0.19 0.18 U 0.43 0.072 U 0.71	0.0046 J 0.0098 0.072 U 0.023 0.048 0.072 U 0.035 0.09 0.015 0.075 0.051 J 0.072 U 0.051 J 0.072 U 0.13 0.0041 J 0.015 0.027 0.015 0.0051 J 0.015 0.072 U 0.13 0.0015 0.015	0.052 0.023 0.084 U 0.072 0.14 0.084 U 0.15 0.37 0.055 0.3 0.084 U 0.27 0.084 U 0.21 0.084 U 0.27 0.084 U 0.21 0.084 U 0.21 U 0.21 U 0.21 U 0.228 0.084 U 0.26	0.0028 J 0.009 0.084 U 0.0053 J 0.022 0.084 R 0.026 0.044 0.026 0.017 B 0.084 U 0.095 J 0.0055 J 0.022 J 0.061 0.084 U 0.21 R 0.026 0.084 R 0.042
Acenaphthene Acenaphthylene Acetophenone Anthracene Benz[a]anthracene Benzo[a]pyrene Benzo[b]fluoranthene Benzo[s]fluoranthene bis(2-Ethylhexyl)phthalate Carbazole Chrysene Dibenz[a,h]anthracene Diethylphthalate Di-n-butylphthalate Di-n-ocytlphthalate Fluoranthene Fluorene Indeno[1,2,3-c,d]pyrene Naphthalene N-Nitrosodiphenylamine Pentachlorophenol Phenol Pyrene PCBs Aroclor 1242 Aroclor 1244 Aroclor 1254 Aroclor 1260 Aroclor 1260 Aroclor 1260	mg/kg	2,100 2,100 2,100 2,100 21 120,000 2.1 21 210 160 2,100 2,100 82,000 82,000 82,000 30,000 21 8.6 470 4 250,000 23,000 23,000	0.082 U 0.0087 J 0.008 U 0.012 J 0.0065 J 0.08 U 0.051 J 0.13 0.017 J 0.11 0.08 U 0.082 U 0.082 U 0.082 U 0.08 U 0.095 0.082 U 0.095 0.082 U 0.08 U 0.095 0.082 U 0.095 0.084 U 0.095 0.085 U 0.095	0.0023 J 0.0012 J 0.078 U 0.011 0.033 0.078 U 0.029 0.057 0.018 0.049 0.078 U 0.078 U 0.078 U 0.078 U 0.095 0.0058 J 0.078 U 0.049 B 0.078 U 0.049 B 0.078 U 0.051 J 0.078 U 0.051 J 0.078 U 0.051 J 0.078 U 0.0638 U 0.0638 U 0.0638 U 0.0638 U	0.008 U 0.008 U 0.008 U 0.008 U 0.008 U 0.008 U 0.0019 J 0.008 U	0.0091 J 0.02 J 0.081 U 0.06 J 0.2 0.081 U 0.18 0.4 0.077 J 0.33 0.081 U 0.097 J 0.067 J 0.082 U 0.081 U 0.2 U 0.16 0.081 U 0.2 U 0.16 0.081 U 0.2 U 0.16 0.081 U 0.0615 U 0.0615 U 0.0615 U 0.0615 U	0.0086 U 0.0086 U 0.0086 U 0.0086 U 0.0022 J 0.0093 0.086 U 0.0061 J 0.018 0.0023 J 0.015 0.086 U 0.0079 J 0.0014 J 0.086 U 0.09021 J 0.0086 U 0.0010 J 0.0086 U 0.0090 J	0.0093 J 0.034 J 1.9 0.056 J 0.12 0.35 0.17 0.51 0.1 0.43 1.6 0.02 J 0.074 U 0.92 0.27 0.012 J 0.079 0.02 J 0.074 U 0.19 U 0.18 0.22 0.38 0.0562 U 1.19	0.014 J 0.11 0.077 U 0.17 0.53 0.12 0.54 1.2 0.19 0.98 0.077 U 0.035 J 0.5 0.078 0.077 U 0.075 U 0.077 U 0.09 U 0.19 U 0.33 0.035 J 0.59	0.0017 J 0.0031 J 0.0031 J 0.075 U 0.013 0.051 0.075 U 0.038 0.12 0.038 0.12 0.038 0.1 0.018 J 0.075 U 0.065 0.011 0.075 U 0.029 B 0.075 U 0.029 B 0.075 U 0.092 0.002 J 0.033 0.0068 J 0.075 U 0.090 U 0.075 U 0.092 U 0.0592 U 0.0592 U 0.0592 U 0.0592 U	0.0083 J 0.0082 U 0.0082 U 0.0062 J 0.0062 J 0.0038 J 0.0082 U 0.0063 J 0.0082 U 0.0052 J 0.0064 J 0.0082 U	0.011 J 0.05 J 0.075 U 0.08 B 0.4 0.075 U 0.4 1 0.11 0.87 0.075 U 0.03 J 0.03 J 0.075 U 0.055 U	0.0085 J 0.072 U 0.14 0.61 0.072 U 0.56 1.4 0.11 1.3 0.015 J 0.091 0.54 0.06 J 0.072 U 0.18 U 0.43 0.072 U 0.74	N/A	0.0039 J 0.0013 J 0.076 U 0.01 0.018 B 0.022 J 0.014 0.034 0.0044 J 0.035 1.4 0.076 U 0.075 J 0.0038 J 0.0045 J 0.0045 J 0.0076 U 0.0552 U 0.0552 U 0.0552 U	0.016 J 0.017 J 0.072 U 0.097 0.57 0.66 J 1.5 0.21 1.3 0.072 U 0.051 J 0.55 0.072 J 0.072 U 0.074 U 0.075 U 0.075 U 0.075 U 0.075 U 0.077 U 0.18 U 0.18 U 0.18 U 0.18 U 0.19 0.19 U 0.18 U 0.19 U 0.10 U 0.10 U 0.11 U 0.11 U 0.11 U 0.12 U 0.71 U 0.71 U	0.0046 J 0.0098 0.072 U 0.023 0.048 0.072 U 0.035 0.09 0.015 0.075 0.051 J 0.072 U 0.0515 U 0.072 U 0.13 0.0041 J 0.015 0.027 0.072 U 0.18 U 0.11	0.052 0.023 0.084 U 0.072 0.14 0.084 U 0.15 0.37 0.055 0.3 0.084 U 0.27 0.082 0.056 0.12 0.084 U 0.21 U 0.28 0.056 0.12 0.084 U 0.21 V 0.26	0.0028 J 0.009 0.084 U 0.0053 J 0.022 0.084 R 0.026 0.044 0.026 0.017 B 0.084 U 0.09578 U 0.0578 U 0.0578 U
Acenaphthene Acenaphthylene Acetophenone Anthracene Benz[a]anthracene Benzo[a]pyrene Benzo[b]fluoranthene Benzo[g],h.i]perylene Benzo[k]fluoranthene bis(2-Ethylhexyl)phthalate Carbazole Chrysene Dienz[a,h]anthracene Dienz[a,h]anthracene Dientylphthalate Di-n-ocytlphthalate Di-n-ocytlphthalate Fluoranthene Fluoranthene Indeno[1,2,3-c,d]pyrene Naphthalene N-Nitrosodiphenylamine Pentachlorophenol Phenanthrene Phenol Pyrene PCBs Aroclor 1242 Aroclor 1248 Aroclor 1254 Aroclor 1254 Aroclor 1256	mg/kg	45,000 45,000 120,000 230,000 21 120,000 2.1 21 210 160 2,100	0.082 U 0.0087 J 0.08 U 0.0087 J 0.08 U 0.012 J 0.065 J 0.08 U 0.051 J 0.13 0.017 J 0.11 0.08 U 0.082 U 0.085 U 0.085 U 0.085 U 0.085 U 0.084 U 0.085 U 0.085 U 0.085 U 0.095 N 0.085 U 0.095 N 0.085 U 0.095 N 0.087 U 0.095 N 0.088 U 0.095 N 0.095	0.0023 J 0.0012 J 0.078 U 0.01 0.033 0.078 U 0.057 0.018 0.049 0.078 U 0.078 U 0.078 U 0.078 U 0.078 U 0.078 U 0.0058 J 0.078 U 0.049 B 0.078 U 0.049 B 0.078 U 0.095 J 0.095	0.008 U 0.008 U 0.008 U 0.008 U 0.008 U 0.008 U 0.0019 J 0.008 U	0.0091 J 0.02 J 0.081 U 0.06 J 0.2 0.081 U 0.18 0.4 0.077 J 0.33 0.081 U 0.092 U 0.092 U 0.093 U 0.094 U 0.095 U 0.095 U 0.096 U	0.0086 U 0.0086 U 0.0086 U 0.0086 U 0.0093 0.086 U 0.0001 J 0.018 0.0023 J 0.015 0.086 U 0.0086 U 0.086 U 0.086 U 0.0086 U 0.0086 U 0.086 U 0.0996 0.0021 J 0.0086 U 0.0052 J 0.0086 U 0.0096	0.0093 J 0.034 J 1.9 0.056 J 0.12 0.35 0.17 0.51 0.1 0.43 1.6 0.02 J 0.074 U 0.92 0.27 0.35 0.012 J 0.074 U 0.19 U 0.19 U 0.18 0.22 0.38	0.014 J 0.11 0.077 U 0.17 0.53 0.12 0.54 1.2 0.19 0.98 0.077 U 0.035 J 0.5 0.078 0.077 U 0.74 0.023 J 0.21 0.24 0.077 U 0.19 U 0.19 U 0.19 U 0.19 U 0.33 0.35 J 0.59	0.0017 J 0.0031 J 0.075 U 0.013 0.0551 0.075 U 0.038 0.12 0.038 0.1 0.018 J 0.075 U 0.065 0.011 0.075 U 0.065 0.011 0.075 U 0.029 B 0.075 U 0.092 0.002 J 0.033 0.0068 J 0.075 U 0.19 U 0.094 0.075 U 0.0975 U 0.092 0.092 J 0.033	0.0083 J 0.0082 U 0.082 U 0.0062 J 0.0038 J 0.0082 U 0.0023 J 0.006 J 0.0082 U 0.0052 J 0.064 J 0.082 U 0.0064 J 0.082 U 0.0082 U 0.082 U	0.011 J 0.05 J 0.075 U 0.08 B 0.4 0.075 U 0.4 1 0.11 0.87 0.075 U 0.03 J 0.03 J 0.047 J 0.075 U 0.056 U 0.0556 U 0.0556 U	0.0085 J 0.05 J 0.072 U 0.14 0.61 0.072 U 0.56 1.4 0.14 1.3 0.015 J 0.091 0.54 0.06 J 0.072 U 0.18 U 0.74	N/A	0.0039 J 0.0013 J 0.076 U 0.01 0.018 B 0.022 J 0.014 0.034 0.0044 J 0.035 1.4 0.076 U 0.075 U 0.0552 U 0.0552 U 0.0552 U	0.016 J 0.017 J 0.072 U 0.77 0.017 J 0.19 0.19 0.19 0.18 U 0.43 0.072 U 0.71	0.0046 J 0.0098 0.072 U 0.023 0.048 0.072 U 0.035 0.09 0.015 0.075 0.051 J 0.072 U 0.051 J 0.072 U 0.13 0.0041 J 0.015 0.027 0.015 0.0051 J 0.015 0.072 U 0.13 0.0015 0.015	0.052 0.023 0.084 U 0.072 0.14 0.084 U 0.15 0.37 0.055 0.3 0.084 U 0.27 0.084 U 0.21 0.084 U 0.27 0.084 U 0.21 0.084 U 0.21 U 0.21 U 0.21 U 0.228 0.084 U 0.26	0.0028 J 0.009 0.084 U 0.0053 J 0.022 0.084 R 0.026 0.044 0.026 0.017 B 0.084 U 0.095 J 0.0055 J 0.022 J 0.061 0.084 U 0.21 R 0.026 0.084 R 0.042
Acenaphthene Acenaphthylene Acetophenone Anthracene Benz[a]anthracene Benza[a]pyrene Benzo[a]pyrene Benzo[b]fluoranthene Benzo[k]fluoranthene Benzo[k]fluoranthene bis(2-Ethylhexyl)phthalate Carbazole Chrysene Dibenz[a,h]anthracene Diethylphthalate Di-n-butylphthalate Di-n-ocylphthalate Fluoranthene Fluorene Indeno[1,2,3-c,d]pyrene Naphthalene N-Nitrosodiphenylamine Pentachlorophenol Phenol Pyrene PCBs Aroclor 1242 Aroclor 1254 Aroclor 1254 Aroclor 1260 Aroclor 1262 Aroclor 1262 Aroclor 1262 Aroclor 1262 Aroclor 1268	mg/kg	45,000   45,000   120,000   230,000   21   120,000   2.1   21   210   160   2.1   660,000   82,000   82,000   30,000   30,000   21   8.6   470   4   250,000   23,000   23,000   0.97   0.99   0.99	0.082 U 0.0087 J 0.08 U 0.0087 J 0.08 U 0.012 J 0.065 J 0.08 U 0.051 J 0.13 0.017 J 0.11 0.08 U 0.062 J 0.082 U 0.08 U 0.095 0.082 U 0.014 J 0.082 U 0.08 U 0.08 U 0.09 N 0.08 U 0.08 U 0.09 N 0.08 U 0.09 N 0.08 U 0.09 N 0.09 N 0.08 U 0.09 N 0.08 U 0.09 N	0.0023 J 0.0012 J 0.078 U 0.01 0.033 0.078 U 0.029 0.057 0.018 0.049 0.078 U 0.029 0.0058 J 0.078 U 0.049 B 0.078 U 0.049 B 0.078 U 0.049 B 0.078 U 0.049 B 0.078 U 0.051 J 0.015 0.0051 J 0.078 U 0.053 U 0.068 0.0016 J 0.015	0.008 U 0.008 U 0.008 U 0.008 U 0.008 U 0.0019 J 0.008 U 0.0012 J 0.008 U 0.009 J 0.0019 J 0.0019 J 0.0023 J	0.0091 J 0.02 J 0.081 U 0.06 J 0.2 0.081 U 0.18 0.4 0.977 J 0.33 0.081 U 0.0981 U 0.099 U 0.	0.0086 U 0.0086 U 0.0086 U 0.0086 U 0.0086 U 0.0093 0.086 U 0.00013 0.018 0.0015 0.086 U 0.0079 J 0.0014 J 0.086 U 0.099 J 0.0012 0.0086 U 0.0086 U 0.009 J 0.009	0.0093 J 0.034 J 1.9 0.056 J 0.056 J 0.12 0.35 0.17 0.51 0.1 0.43 1.6 0.02 J 0.27 0.034 J 0.074 U 0.92 0.27 0.035 0.012 J 0.074 U 0.19 U 0.18 0.22 0.38 0.0562 U 1.12 0.0562 U 1.19	0.014 J 0.11 0.077 U 0.17 0.53 0.12 0.54 1.2 0.19 0.98 0.077 U 0.035 J 0.5 0.077 U 0.077 U 0.077 U 0.077 U 0.077 U 0.071 U 0.071 U 0.74 0.023 J 0.21 0.24 0.071 U 0.19 U 0.33 0.035 J 0.59	0.0017 J 0.0031 J 0.075 U 0.013 0.075 U 0.038 0.12 0.038 0.1 0.075 U 0.038 0.1 0.018 J 0.075 U 0.065 0.011 0.075 U 0.029 B 0.075 U 0.029 B 0.075 U 0.092 0.002 J 0.033 0.0068 J 0.075 U 0.075 U 0.075 U 0.092 0.002 J 0.003	0.0083 J 0.0082 U 0.082 U 0.0062 J 0.0082 U 0.0062 J 0.0083 J 0.0082 U 0.0063 J 0.0064 J 0.0082 U 0.0082 U 0.0082 U 0.0082 U 0.0082 U 0.082 U 0.084 J 0.085 U 0.086 U 0.087 U 0.088 U 0.088 U 0.098 U	0.011 J 0.05 J 0.075 U 0.08 B 0.4 0.075 U 0.4 1 0.11 0.87 0.075 U 0.33 0.047 J 0.075 U 0.52 0.0083 J 0.13 0.045 J 0.09 U 0.18 B 0.075 U 0.18 B 0.075 U 0.18 D 0.075 U 0.19 U 0.18 B 0.075 U 0.0556 U	0.0085 J 0.05 J 0.072 U 0.14 0.61 0.072 U 0.56 1.4 0.14 1.3 0.015 J 0.091 0.54 0.06 J 0.072 U 0.072 U 1 0.072 U 1 0.018 U 0.18 U 0.43 0.072 U 0.74	N/A	0.0039 J 0.0013 J 0.076 U 0.01 0.018 B 0.022 J 0.014 0.003 1.4 0.0044 J 0.0041 0.0015 J 0.076 U 0.0552 U 0.0552 U 0.0552 U 0.0552 U 0.0552 U 0.0552 U	0.016 J 0.017 J 0.072 U 0.097 0.57 0.063 J 0.66 1.5 0.21 1.3 0.072 U 0.051 J 0.55 0.072 J 0.072 U 0.19 0.19 0.19 0.19 0.19 0.19 0.19 0.19	0.0046 J 0.0098 0.072 U 0.023 0.048 0.072 U 0.035 0.09 0.015 0.072 U 0.051 J 0.072 U 0.051 J 0.072 U 0.13 0.0041 J 0.015 0.027 0.072 U 0.18 U 0.12 0.072 U 0.18 U 0.11	0.052 0.023 0.084 U 0.072 0.14 0.084 U 0.15 0.37 0.055 0.3 0.084 U 0.18 0.021 0.084 U 0.27 0.082 0.056 0.12 0.084 U 0.21 U 0.28 0.084 U 0.10 U 0.21 U 0.28 0.084 U 0.26	0.0028 J 0.009 0.084 U 0.0053 J 0.022 0.084 R 0.026 0.044 0.026 0.017 B 0.084 U 0.036 0.0052 J 0.084 U 0.084 U 0.084 U 0.084 UJ 0.084 UJ 0.084 U 0.084 U 0.084 U 0.084 U 0.078 U 0.078 U 0.0578 U 0.0578 U 0.0578 U 0.0578 U 0.0578 U
Acenaphthene Acenaphthylene Acetophenone Anthracene Benz[a]anthracene Benzaldehyde Benzo[a]pyrene Benzo[b]fluoranthene Benzo[k]fluoranthene Benzo[k]fluoranthene Bis(2-Ethylhexyl)phthalate Carbazole Chrysene Dibenz[a,h]anthracene Diethylphthalate Di-n-butylphthalate Di-n-butylphthalate Di-n-ocytlphthalate Fluoranthene Fluoranthene Indeno[1,2,3-c,d]pyrene Naphthalene N-Nitrosodiphenylamine Pentachlorophenol Phenanthrene Phenol Pyrene PCBs Aroclor 1242 Aroclor 1254 Aroclor 1254 Aroclor 1260 Aroclor 1260 Aroclor 1262 Aroclor 1268 PCBs (total)	mg/kg	45,000   45,000   120,000   230,000   21   120,000   2.1   21   210   160   2,100   82,000   82,000   82,000   30,000   21   8.6   470   4   250,000   23,000   23,000   20,000   23,000   20,000   20,	0.082 U 0.0087 J 0.08 U 0.0087 J 0.08 U 0.012 J 0.065 J 0.08 U 0.051 J 0.13 0.017 J 0.11 0.08 U 0.062 J 0.082 U 0.08 U 0.095 0.082 U 0.014 J 0.082 U 0.08 U 0.08 U 0.09 N 0.08 U 0.08 U 0.09 N 0.08 U 0.09 N 0.08 U 0.09 N 0.09 N 0.08 U 0.09 N	0.0023 J 0.0012 J 0.078 U 0.01 0.033 0.078 U 0.029 0.057 0.018 0.049 0.078 U 0.078 U 0.078 U 0.078 U 0.078 U 0.078 U 0.051 0.049 B 0.078 U 0.0638 U	0.008 U 0.008 U 0.008 U 0.008 U 0.008 U 0.0019 J 0.008 U 0.0012 J 0.008 U 0.009 J 0.0019 J 0.0019 J 0.0023 J	0.0091 J 0.02 J 0.081 U 0.06 J 0.2 0.081 U 0.18 0.4 0.97 J 0.081 U 0.098 U 0.099 U 0.0	0.0086 U 0.0086 U 0.0086 U 0.0086 U 0.0086 U 0.0093 0.086 U 0.00013 0.018 0.0015 0.086 U 0.0079 J 0.0014 J 0.086 U 0.099 J 0.0012 0.0086 U 0.0086 U 0.009 J 0.009	0.0093 J 0.034 J 1.9 0.056 J 0.056 J 0.12 0.35 0.17 0.51 0.1 0.43 1.6 0.02 J 0.27 0.034 J 0.074 U 0.92 0.27 0.035 0.012 J 0.074 U 0.19 U 0.18 0.22 0.38 0.0562 U 1.12 0.0562 U 1.19	0.014 J 0.11 0.077 U 0.17 0.53 0.12 0.54 1.2 0.19 0.98 0.077 U 0.035 J 0.5 0.077 U 0.74 0.023 J 0.21 0.24 0.077 U 0.19 U 0.33	0.0017 J 0.0031 J 0.075 U 0.013 0.051 0.075 U 0.038 0.12 0.038 0.1 0.018 J 0.075 U 0.065 0.011 0.075 U 0.065 0.011 0.075 U 0.029 B 0.075 U 0.029 B 0.075 U 0.092 0.002 J 0.033 0.0068 J 0.075 U 0.19 U 0.075 U 0.092 0.002 J 0.0592 U	0.0083 J 0.0082 U 0.0082 U 0.0062 J 0.0038 J 0.0082 U 0.0023 J 0.006 J 0.0082 U 0.0052 J 0.0064 J 0.082 U 0.0082 U 0.0082 U 0.0082 U 0.082 U 0.084 J 0.085 U 0.086 U 0.087 U 0.087 U 0.088 U 0.088 U 0.098 U 0.099 U 0	0.011 J 0.05 J 0.075 U 0.08 B 0.4 0.075 U 0.4 1 0.11 0.87 0.075 U 0.33 0.047 J 0.075 U 0.52 0.0083 J 0.13 0.045 J 0.09 U 0.18 B 0.075 U 0.18 B 0.075 U 0.18 D 0.075 U 0.19 U 0.18 B 0.075 U 0.0556 U	0.0085 J 0.05 J 0.072 U 0.14 0.61 0.072 U 0.56 1.4 0.14 1.3 0.015 J 0.091 0.54 0.06 J 0.072 U 0.072 U 1 0.072 U 1 0.018 U 0.18 U 0.43 0.072 U 0.74	N/A	0.0039 J 0.0013 J 0.076 U 0.01 0.018 B 0.022 J 0.014 0.034 0.0044 J 0.03 1.4 0.076 U 0.075 U 0.097 U 0.097 U 0.097 U 0.097 U 0.097 U 0.098 J 0.0055 U 0.0552 U 0.0998 0.0998	0.016 J 0.017 J 0.072 U 0.097 0.57 0.66 1.5 0.21 1.3 0.072 U 0.051 J 0.55 0.072 U 0.77 0.017 J 0.19 0.19 0.19 0.19 0.18 U 0.43 0.072 U 0.71  N/A N/A N/A N/A N/A N/A N/A N/A N/A N/	0.0046 J 0.0098 0.072 U 0.023 0.048 0.072 U 0.035 0.099 0.015 0.075 0.051 J 0.072 U 0.13 0.0041 J 0.015 0.027 0.072 U 0.18 U 0.12 0.072 U 0.18 U 0.15 0.0515 U	0.052 0.023 0.084 U 0.072 0.14 0.084 U 0.15 0.37 0.055 0.3 0.084 U 0.18 0.021 0.084 U 0.27 0.082 0.056 0.12 0.084 U 0.21 U 0.28 0.084 U 0.10 U 0.21 U 0.28 0.084 U 0.26	0.0028 J 0.009 0.084 U 0.0053 J 0.022 0.084 R 0.026 0.044 0.026 0.017 B 0.084 U 0.036 0.0052 J 0.084 U 0.084 U 0.084 U 0.084 UJ 0.084 UJ 0.084 U 0.084 U 0.084 U 0.084 U 0.084 U 0.078 U 0.078 U 0.0578 U 0.0578 U 0.0578 U 0.0578 U 0.0578 U
Acenaphthene Acenaphthylene Acetophenone Anthracene Benz[a]anthracene Benzo[a]pyrene Benzo[b]fluoranthene Benzo[s,h,i]perylene Benzo[c,h,i]perylene Benzo[c,h,i]perylene Benzo[c,h,i]perylene Benzo[c,h,i]perylene Benzo[c,h,i]noranthene bis(2-Ethylhexyl)phthalate Carbazole Chrysene Dibenz[a,h]anthracene Dibenz[a,h]anthracene Diethylphthalate Di-n-otylphthalate Fluoranthene Fluorene Indeno[1,2,3-c,d]pyrene Naphthalene N-Nitrosodiphenylamine Pentachlorophenol Phenanthrene Phenol Pyrene PCBs Aroclor 1242 Aroclor 1244 Aroclor 1254 Aroclor 1254 Aroclor 1260 Aroclor 1268 PCBs (total) TTPH/Oil & Grease Diesel Range Organics Gasoline Range Organics	mg/kg	45,000   45,000   120,000   230,000   21   120,000   2.1   21   210   160   2,100   82,000   82,000   82,000   30,000   30,000   21   8.6   470   4   250,000   23,000   23,000   23,000   29,000   29,000   20,000   20,	0.082 U 0.0087 J 0.008 U 0.012 J 0.0065 J 0.08 U 0.051 J 0.13 0.017 J 0.11 0.08 U 0.062 J 0.082 U 0.084 U 0.085 U 0.085 U 0.085 U 0.084 U 0.085 U 0.085 U 0.087 U 0.088 U 0.095 U 0.095 U 0.014 J 0.082 U 0.095 U 0.014 J 0.082 U 0.014 J 0.084 U 0.24 U 0.084 U 0.25 U 0.014 J 0.085 U 0.095 U 0.014 J 0.095 U 0.095	0.0023 J 0.0012 J 0.078 U 0.011 0.033 0.078 U 0.029 0.057 0.018 0.049 0.078 U 0.078 U 0.078 U 0.078 U 0.078 U 0.0058 J 0.078 U 0.049 B 0.078 U 0.049 B 0.078 U 0.0638 U 0.0638 U 0.0638 U 0.0638 U 0.0638 U	0.008 U 0.008	0.0091 J 0.02 J 0.081 U 0.06 J 0.2 0.081 U 0.18 0.4 0.077 J 0.33 0.081 U 0.17 0.026 J 0.081 U 0.001 U 0.001 U 0.16 0.081 U 0.2 U 0.0615 U	0.0086 U 0.0086 U 0.0086 U 0.0086 U 0.0093 0.086 U 0.0001 J 0.018 0.0023 J 0.015 0.086 U 0.0086 U 0.0086 U 0.0086 U 0.0086 U 0.086 U 0.0996 N/A	0.0093 J 0.034 J 1.9 0.056 J 0.12 0.35 0.17 0.51 0.1 0.43 1.6 0.02 J 0.074 U 0.92 0.27 0.35 0.012 J 0.074 U 0.19 U 0.19 U 0.18 0.22 0.38 0.0562 U 1.19 0.0562 U 1.19 0.0562 U 2.657	0.014 J 0.11 0.077 U 0.17 0.53 0.12 0.54 1.2 0.19 0.98 0.077 U 0.035 J 0.5 0.078 0.077 U 0.077 U 0.077 U 0.077 U 0.077 U 0.74 0.023 J 0.21 0.24 0.077 U 0.19 U 0.33 0.035 J 0.59  N/A N/A N/A N/A N/A N/A N/A N/A N/A N/	0.0017 J 0.0031 J 0.0031 J 0.075 U 0.013 0.051 0.075 U 0.038 0.12 0.038 0.12 0.038 0.1 0.018 J 0.075 U 0.065 0.011 0.075 U 0.029 B 0.075 U 0.029 B 0.075 U 0.092 0.002 J 0.033 0.0068 J 0.075 U 0.19 U 0.0592 U	0.0083 J 0.0082 U 0.0082 U 0.0062 J 0.0038 J 0.0082 U 0.0023 J 0.006 J 0.0082 U 0.0052 J 0.0064 J 0.0082 U 0.0082 U 0.0082 U 0.0082 U 0.082 U 0.084 J 0.085 U 0.085 U 0.085 U 0.085 U 0.085 U 0.085 U 0.086 U 0.086 U 0.087 U 0.087 U 0.088 U 0.098 U 0.099 U	0.011 J 0.05 J 0.075 U 0.08 B 0.4 0.075 U 0.4 1 0.11 0.87 0.075 U 0.03 J 0.03 J 0.035 U 0.075 U 0.18 B 0.075 U 0.18 B 0.075 U 0.19 U 0.18 B 0.175 U 0.18 B	0.0085 J 0.072 U 0.14 0.61 0.072 U 0.56 1.4 0.14 1.3 0.015 J 0.091 0.54 0.06 J 0.072 U 0.17 0.049 J 0.072 U 0.18 U 0.43 0.072 U 0.74  N/A N/A N/A N/A N/A N/A N/A N/A N/A N/	N/A	0.0039 J 0.0013 J 0.076 U 0.01 0.018 B 0.022 J 0.014 0.034 0.0044 J 0.03 1.4 0.076 U 0.015 J 0.076 U 0.052 U 0.0552 U 0.0552 U 0.0552 U 0.0552 U 0.0998 0.0998	0.016 J 0.017 J 0.072 U 0.097 0.57 0.66 J 1.5 0.21 1.3 0.072 U 0.051 J 0.55 0.072 J 0.072 U 0.072 U 0.072 U 0.072 U 0.072 U 0.072 U 0.77 0.017 J 0.19 0.19 0.19 0.19 0.19 0.19 0.19 0.18 U 0.43 0.072 U 0.71  N/A N/A N/A N/A N/A N/A N/A N/A N/A N/	0.0046 J 0.0098 0.072 U 0.023 0.048 0.072 U 0.035 0.099 0.015 0.075 0.051 J 0.072 U 0.051 J 0.072 U 0.13 0.0041 J 0.015 0.027 0.072 U 0.18 U 0.19 0.19 0.11 0.10 0.10 0.11 0.0515 U	0.052 0.023 0.084 U 0.072 0.14 0.084 U 0.15 0.37 0.055 0.3 0.084 U 0.27 0.082 0.056 0.12 0.084 U 0.21 U 0.21 0.084 U 0.27 0.082 0.056 0.12 0.084 U 0.27 0.084 U 0.27 0.082 0.084 U 0.27 0.084 U 0.21 U 0.21 U 0.21 U 0.21 U 0.28 0.084 U 0.26	0.0028 J 0.009 0.084 U 0.0053 J 0.022 0.084 R 0.026 0.044 0.026 0.017 B 0.084 U 0.036 0.0052 J 0.084 U 0.0955 J 0.022 J 0.061 0.084 U 0.21 R 0.026 0.084 U 0.21 R 0.026 0.085 U 0.0578 U
Acenaphthene Acenaphthylene Acetophenone Anthracene Benz[a]anthracene Benzo[a]pyrene Benzo[b]fluoranthene Benzo[g],h,i]perylene Benzo[k]fluoranthene bis(2-Ethylhexyl)phthalate Carbazole Chrysene Dietnz[a,h]anthracene Dietnz[a,h]anthracene Dietnylphthalate Di-n-obutylphthalate Fluoranthene Fluoranthene Indeno[1,2,3-e,d]pyrene Naphthalene N-Nitrosodiphenylamine Pentachlorophenol Phenanthrene Phenol Pyrene PCBs Aroclor 1242 Aroclor 1248 Aroclor 1254 Aroclor 1260 Aroclor 1260 Aroclor 1262 Aroclor 1268 PCBs (total) TPH/Oil & Grease Diesel Range Organics	mg/kg	45,000   45,000   120,000   230,000   21   120,000   2.1   21   210   160   2,100   82,000   82,000   82,000   30,000   30,000   21   8.6   470   4   250,000   23,000   23,000   23,000   20,000   20,	0.082 U 0.0087 J 0.08 U 0.0087 J 0.08 U 0.012 J 0.065 J 0.08 U 0.051 J 0.13 0.017 J 0.11 0.08 U 0.082 U 0.085 U 0.085 U 0.085 U 0.085 U 0.085 U 0.087 U 0.087 U 0.088 U 0.088 U 0.095 N 0.082 U 0.095 N 0.084 N 0.085	0.0023 J 0.0012 J 0.078 U 0.01 0.033 0.078 U 0.029 0.057 0.018 0.049 0.078 U 0.078 U 0.078 U 0.078 U 0.078 U 0.078 U 0.051 0.049 B 0.078 U 0.0638 U	0.008 U 0.008 U 0.008 U 0.008 U 0.008 U 0.008 U 0.0019 J 0.008 U 0.0019 J 0.0019 J 0.0019 J 0.0019 J 0.0010 N/A	0.0091 J 0.02 J 0.081 U 0.06 J 0.2 0.081 U 0.18 0.4 0.077 J 0.081 U 0.091 U 0.16 0.081 U 0.091 U 0.16 0.081 U 0.091 U	0.0086 U 0.0086 U 0.0086 U 0.0086 U 0.0093 0.086 U 0.0001 J 0.0015 0.0086 U 0.0093 0.086 U 0.0093 0.086 U 0.0996 N/A	0.0093 J 0.034 J 1.9 0.056 J 0.12 0.35 0.17 0.51 0.1 0.43 1.6 0.02 J 0.074 U 0.92 0.27 0.35 0.012 J 0.074 U 0.19 U 0.18 0.22 0.38 0.0562 U 1.19 0.0562 U 1.19 0.0562 U 2.657	0.014 J 0.11 0.077 U 0.17 0.53 0.12 0.54 1.2 0.19 0.98 0.077 U 0.035 J 0.5 0.077 U 0.74 0.023 J 0.21 0.24 0.077 U 0.19 U 0.33	0.0017 J 0.0031 J 0.075 U 0.013 0.051 0.075 U 0.038 0.12 0.038 0.1 0.018 J 0.075 U 0.065 0.011 0.075 U 0.065 0.011 0.075 U 0.029 B 0.075 U 0.029 B 0.075 U 0.092 0.002 J 0.033 0.0068 J 0.075 U 0.19 U 0.075 U 0.092 0.002 J 0.0592 U	0.0083 J 0.0082 U 0.0082 U 0.0062 J 0.0038 J 0.0082 U 0.0023 J 0.006 J 0.0082 U 0.0052 J 0.0064 J 0.082 U 0.0082 U 0.0082 U 0.0082 U 0.082 U 0.084 J 0.085 U 0.086 U 0.087 U 0.087 U 0.088 U 0.088 U 0.098 U 0.099 U 0	0.011 J 0.05 J 0.075 U 0.08 B 0.4 0.075 U 0.4 1 0.11 0.87 0.075 U 0.03 J 0.03 J 0.075 U 0.13	0.0085 J 0.05 J 0.072 U 0.14 0.61 0.072 U 0.56 1.4 0.14 1.3 0.015 J 0.091 0.54 0.06 J 0.072 U 0.17 0.049 J 0.012 J 0.18 U 0.43 0.072 U 0.74	N/A	0.0039 J 0.0013 J 0.076 U 0.01 0.018 B 0.022 J 0.014 0.034 0.0044 J 0.03 1.4 0.076 U 0.075 U 0.097 U 0.097 U 0.097 U 0.097 U 0.097 U 0.098 J 0.0055 U 0.0552 U 0.0998 0.0998	0.016 J 0.017 J 0.072 U 0.097 0.57 0.66 1.5 0.21 1.3 0.072 U 0.051 J 0.55 0.072 U 0.77 0.017 J 0.19 0.19 0.19 0.19 0.18 U 0.43 0.072 U 0.71  N/A N/A N/A N/A N/A N/A N/A N/A N/A N/	0.0046 J 0.0098 0.072 U 0.023 0.048 0.072 U 0.035 0.099 0.015 0.075 0.051 J 0.072 U 0.13 0.0041 J 0.015 0.027 0.072 U 0.18 U 0.12 0.072 U 0.18 U 0.15 0.0515 U	0.052 0.023 0.084 U 0.072 0.14 0.084 U 0.15 0.37 0.055 0.3 0.084 U 0.27 0.082 0.056 0.12 0.084 U 0.21 U 0.21 U 0.22 0.084 U 0.25 0.084 U 0.26	0.0028 J 0.009 0.084 U 0.00578 U 0.00578 U 0.0578 U 0.0578 U 0.0578 U 0.0578 U 0.0584 U 0.069 0.0584 U 0.0578 U

Detections in bold

Values in red indicate an exceedance of the Project Action Limit (PAL)

\*N/A indicates that the parameter was not analyzed for this sample
indicates non-validated data
PAH compounds were analyzed via SIM
Not included in SLRA due to excavation

			-																
Parameter	Units	PAL	B22-115-SB-8.5		B22-116-SB-8.5*	_	B22-117-SB-4*	B22-117-SB-10		B22-118-SB-9*	B22-118-SB-10*	B22-119-SB-1		B22-119-SB-10*	B22-120-SB-1*	B22-120-SB-8*	B22-121-SB-1*	B22-121-SB-9*	B22-121-SB-10*
V1.7.0 C	لـــــــــــــــــــــــــــــــــــــ		5/19/2016	5/19/2016	5/19/2016	5/18/2016	5/18/2016	5/18/2016	5/18/2016	5/18/2016	5/18/2016	5/19/2016	5/19/2016	5/19/2016	5/19/2016	5/19/2016	5/19/2016	5/19/2016	5/19/2016
Volatile Organic Compounds 1.1.1-Trichloroethane	mg/kg	36,000	0.0048 U	0.0074 U	0.0055 U	0.005 U	0.0057 U	N/A	0.0045 U	0.0057 U	N/A	0.0056 U	0.007 U	N/A	0.0053 U	0.0056 U	0.0049 U	0.0061 U	N/A
1,1,2-Trichloro-1,2,2-Trifluoroethane	mg/kg	170,000	0.048 U	0.0074 U	0.055 U	0.05 U	0.0037 U	N/A	0.045 U	0.0037 U	N/A	0.056 U	0.007 U	N/A	0.053 U	0.0056 U	0.049 U	0.061 U	N/A
1,1-Dichloroethane	mg/kg	16	0.0048 U	0.0074 U	0.0055 U	0.005 U	0.0057 U	N/A	0.0045 U	0.0057 U	N/A	0.0056 U	0.007 U	N/A	0.0053 U	0.0056 U	0.0049 U	0.0061 U	N/A
1,1-Dichloroethene	mg/kg	1,000	0.0048 U	0.0074 U	0.0055 U	0.005 U	0.0057 U	N/A	0.0045 U	0.0057 U	N/A	0.0056 U	0.007 U	N/A	0.0053 U	0.0056 U	0.0049 U	0.0061 U	N/A
1,2,3-Trichlorobenzene	mg/kg	930	0.0048 U	0.0074 U	0.0055 U	0.005 U	0.0057 U	N/A	0.0045 U	0.0057 U	N/A	0.0056 U	0.007 U	N/A	0.0053 U	0.0056 U	0.0049 U	0.0061 U	N/A
1,2-Dichloroethane	mg/kg	2	0.0048 U	0.0074 U	0.0055 U	0.005 U	0.0057 U	N/A	0.0045 U	0.0057 U	N/A	0.0056 U	0.007 U	N/A	0.0053 U	0.0056 U	0.0049 U	0.0061 U	N/A
1,2-Dichloroethene (Total)	mg/kg	2,300	0.0096 U	0.015 U	0.059	0.0099 U	0.011 U	N/A	0.009 U	0.011 U	N/A	0.011 U	0.014 U	N/A	0.011 U	0.011 U	0.0097 U	0.012 U	N/A
2-Butanone (MEK) 2-Hexanone	mg/kg mg/kg	1,300	0.0026 J 0.0096 U	0.0061 J 0.015 U	0.0027 J 0.011 U	0.0099 U 0.0099 U	0.0028 J 0.011 U	N/A N/A	0.009 U 0.009 U	0.011 U 0.011 U	N/A N/A	0.011 U 0.011 U	0.0061 J 0.014 U	N/A N/A	0.011 U 0.011 U	0.011 U 0.011 U	0.0097 U 0.0097 U	0.0056 J 0.012 U	N/A N/A
4-Methyl-2-pentanone (MIBK)	mg/kg	56,000	0.0096 U	0.015 U	0.011 U	0.0099 U	0.011 U	N/A	0.009 U	0.011 U	N/A	0.011 U	0.014 U	N/A	0.011 U	0.011 U	0.0097 U	0.012 U	N/A
Acetone	mg/kg	670,000	0.0095 J	0.015 U	0.011 U	0.0099 U	0.011 U	N/A	0.0089 J	0.0071 J	N/A	0.011 U	0.023 J	N/A	0.011 U	0.011 U	0.0097 U	0.022	N/A
Benzene	mg/kg	5.1	0.0048 U	0.0074 U	0.0059	0.005 U	0.0057 U	N/A	0.0045 U	0.0057 U	N/A	0.0056 U	3.9 J	N/A	0.0053 U	0.0056 U	0.0049 U	0.0061 U	N/A
Carbon tetrachloride	mg/kg	2.9	0.0048 U	0.0074 U	0.0055 U	0.005 U	0.0057 U	N/A	0.0045 U	0.0057 U	N/A	0.0056 U	0.007 U	N/A	0.0053 U	0.0056 U	0.0049 U	0.0061 U	N/A
Chloroform	mg/kg	1.4	0.0048 U	0.0074 U	0.0055 U	0.005 U	0.0057 U	N/A	0.0045 U	0.0057 U	N/A	0.0056 U	0.007 U	N/A	0.0053 U	0.0056 U	0.0049 U	0.0061 U	N/A
cis-1,2-Dichloroethene Cyclohexane	mg/kg mg/kg	2,300 27,000	0.0048 U 0.0096 U	0.0074 U 0.015 U	<b>0.055</b> 0.011 U	0.005 U 0.0099 U	0.0057 U 0.011 U	N/A N/A	0.0045 U 0.009 U	0.0057 U 0.011 U	N/A N/A	0.0056 U 0.011 U	0.007 U 0.014 U	N/A N/A	0.0053 U 0.011 U	0.0056 U 0.011 U	0.0049 U 0.0097 U	0.0061 U 0.012 U	N/A N/A
Ethylbenzene	mg/kg	27,000	0.0048 U	0.0074 U	0.0055 U	0.009 U	0.0057 U	N/A	0.009 U	0.011 U	N/A	0.011 U	0.014 U	N/A	0.0011 U	0.0056 U	0.0097 U	0.012 U	N/A
Isopropylbenzene	mg/kg	9,900	0.0048 U	0.0074 U	0.0055 U	0.005 U	0.0057 U	N/A	0.0045 U	0.0057 U	N/A	0.0056 U	0.018	N/A	0.0053 U	0.0056 U	0.0049 U	0.0061 U	N/A
Methyl Acetate	mg/kg	1,200,000	0.048 U	0.074 U	0.055 U	0.05 U	0.057 U	N/A	0.045 U	0.057 U	N/A	0.056 U	0.07 U	N/A	0.053 U	0.056 U	0.049 U	0.061 U	N/A
Styrene	mg/kg	35,000	0.0048 U	0.0074 U	0.0055 U	0.005 U	0.0057 U	N/A	0.0045 U	0.0057 U	N/A	0.0056 U	0.032 J	N/A	0.0053 U	0.0056 U	0.0049 U	0.0061 U	N/A
Tetrachloroethene	mg/kg	100	0.0048 U	0.0074 U	0.0055 U	0.005 U	0.0057 U	N/A	0.0044 J	0.0057 U	N/A	0.0056 U	0.007 U	N/A	0.0053 U	0.0056 U	0.0049 U	0.0061 U	N/A
Toluene	mg/kg	47,000	0.0048 U	0.0074 U	0.0055 U	0.005 U	0.0057 U	N/A	0.0045 U	0.0057 U	N/A	0.0056 U	1.4 J	N/A	0.0053 U	0.0056 U	0.0049 U	0.0061 U	N/A
trans-1,2-Dichloroethene Trichloroethene	mg/kg mg/kg	23,000	0.0048 U 0.0048 U	0.0074 U 0.0074 U	0.0035 J 0.0055 U	0.005 U 0.005 U	0.0057 U 0.0057 U	N/A N/A	0.0045 U 0.0045 U	0.0057 U 0.0057 U	N/A N/A	0.0056 U 0.0056 U	0.007 U 0.007 U	N/A N/A	0.0053 U 0.0053 U	0.0056 U 0.0056 U	0.0049 U 0.0049 U	0.0061 U 0.0061 U	N/A N/A
Vinyl chloride	mg/kg	1.7	0.0048 U	0.0074 U	0.0033 U	0.005 U	0.0057 U	N/A N/A	0.0045 U	0.0037 U	N/A	0.0056 U	0.007 U	N/A N/A	0.0053 U	0.0056 U	0.0049 U	0.0061 U	N/A N/A
Xylenes	mg/kg	2,800	0.014 U	0.022 U	0.0046 J	0.015 U	0.017 U	N/A	0.014 U	0.017 U	N/A	0.017 U	0.75 J	N/A	0.016 U	0.017 U	0.015 U	0.018 U	N/A
Semi-Volatile Organic Compounds^														·					
1,1-Biphenyl	mg/kg	200	0.48 J	0.074 U	5.7	0.033 J	0.17	N/A	0.027 J	0.016 J	N/A	0.07 U	0.18 J	N/A	0.055 J	0.023 J	0.017 J	0.025 J	N/A
1,2,4,5-Tetrachlorobenzene	mg/kg	350	0.08 U	0.074 U	0.079 U	0.072 U	0.074 U	N/A	0.075 U	0.071 U	N/A	0.07 U	0.099 U	N/A	0.07 U	0.08 U	0.07 U	0.081 U	N/A
2,4-Dimethylphenol	mg/kg	16,000	0.08 U 0.08 U	0.074 U 0.074 U	0.079 U 0.079 U	0.072 U 0.072 U	0.074 U 0.074 U	N/A	0.075 U 0.075 U	0.071 U 0.071 U	N/A	0.07 U 0.07 U	0.96 0.099 U	N/A N/A	0.07 U 0.07 U	0.08 U 0.08 U	0.07 U 0.07 U	0.081 U 0.081 U	N/A
2-Chloronaphthalene 2-Methylnaphthalene	mg/kg mg/kg	3,000	0.08 U	0.074 U	0.079 U 0.0081 U	0.072 U	0.074 0	N/A 0.024	0.075 U	0.071 0	N/A N/A	0.07 U	1.7	N/A N/A	0.07 U	0.08 U	0.07 0	0.081 U 0.061 J	N/A N/A
2-Methylphenol	mg/kg	41,000	0.08 U	0.074 U	0.0081 U	0.072 U	0.074 U	N/A	0.025 0.075 U	0.071 U	N/A	0.072 U	1.5	N/A	0.07 U	0.081 U	0.07 U	0.081 U	N/A
3&4-Methylphenol(m&p Cresol)	mg/kg	41,000	0.16 U	0.15 U	0.035 J	0.14 U	0.022 J	N/A	0.15 U	0.14 U	N/A	0.14 U	1.4 J	N/A	0.14 U	0.16 U	0.14 U	0.057 J	N/A
3,3'-Dichlorobenzidine	mg/kg	5.1	0.08 UJ	0.074 U	0.079 U	0.072 U	0.074 U	N/A	0.075 U	0.071 U	N/A	0.07 UJ	0.099 U	N/A	0.07 U	0.08 U	0.07 U	0.081 U	N/A
4-Nitroaniline	mg/kg	110	0.2 U	0.19 U	0.2 U	0.18 U	0.18 U	N/A	0.19 U	0.18 U	N/A	0.18 U	0.25 U	N/A	0.17 U	0.2 U	0.17 U	0.2 U	N/A
Acenaphthene	mg/kg mg/kg	45,000 45,000	0.72	0.042	0.0081 U 0.0081 U	0.042 J	0.16	0.0055 J	0.031	0.049	N/A N/A	0.072 U	0.38 J	N/A N/A	0.015 J	0.11	0.027	0.1	N/A
Acenaphthylene Acetophenone	mg/kg	120,000	0.042 J 0.08 U	0.014 0.074 U	0.0081 U	<b>0.18</b> 0.072 U	1.7 0.074 U	0.011 N/A	<b>0.37</b> 0.075 U	<b>0.31</b> 0.071 U	N/A N/A	0.011 J 0.07 U	0.72 J 0.099 U	N/A	<b>0.58</b> 0.07 U	0.026 J 0.08 U	0.052 0.07 U	0.054 J 0.081 U	N/A N/A
Anthracene	mg/kg	230,000	0.92	0.21	0.019	0.36	3.7	0.047	0.45	0.6	N/A	0.025 J	0.42 J	N/A	0.21	0.68	0.13	0.21	N/A
Benz[a]anthracene	mg/kg	21	1.4	0.97	0.065	1.5	13.4	0.16	2.3	1.9	N/A	0.2	0.35 J	N/A	0.51	1.5	0.52	0.43	N/A
Benzaldehyde	mg/kg	120,000	0.08 R	0.074 U	0.079 U	0.072 U	0.021 J	N/A	0.075 U	0.071 U	N/A	0.07 R	0.099 R	N/A	0.017 J	0.08 U	0.021 J	0.023 J	N/A
Benzo[a]pyrene	mg/kg	2.1	1.5	0.77	0.056	1.2	10.7	0.15	1.7	N/A	0.27	0.16	0.26 J	84.9	0.57	1.3	0.47	0.39	0.9
Benzo[b]fluoranthene Benzo[g,h,i]perylene	mg/kg mg/kg	21	1.8 0.96	1.3 0.22	0.14	2.7 0.85	20.7 5.8	0.33	3.8 0.77	2.2 0.58	N/A N/A	0.4 0.058 J	0.57 J 0.082 J	N/A N/A	0.36	2.8 0.42	1.1 0.16	0.86	N/A N/A
Benzo[k]fluoranthene	mg/kg	210	0.86	1.5	0.022	2.6	20.3	0.073	0.77	0.96	N/A	0.33	0.082 J	N/A	1.1	2.3	0.10	0.71	N/A
bis(2-Ethylhexyl)phthalate	mg/kg	160	0.08 UJ	0.022 J	0.079 U	0.072 U	0.032 J	N/A	0.051 J	0.071 U	N/A	0.028 B	0.099 U	N/A	0.038 J	0.08 U	0.018 J	0.081 U	N/A
Carbazole	mg/kg		0.63 J	0.044 J	0.019 J	0.072	1.2	N/A	0.33	0.17	N/A	0.07 U	1.8	N/A	0.032 J	0.26	0.04 J	0.11	N/A
Chrysene	mg/kg	2,100	1.6	0.86	0.083	1.5	12.5	0.18	2	1.9	N/A	0.21	0.27 J	N/A	0.47	1.2	0.48	0.38	N/A
Dibenz[a,h]anthracene	mg/kg	2.1	0.23	0.11	0.0093	0.27	2.1	0.029	0.31	0.31	0.057	0.018 J	0.03 J	N/A	0.091	0.16	0.073	0.048 J	N/A
Diethylphthalate Di-n-butylphthalate	mg/kg mg/kg	660,000 82,000	0.08 U 0.043 B	0.074 U 0.074 U	0.079 U 0.079 U	0.072 U 0.072 U	0.074 U 0.074 U	N/A N/A	0.075 U 0.075 U	0.071 U 0.071 U	N/A N/A	0.07 U 0.07 U	0.099 U 0.099 U	N/A N/A	<b>0.17</b> 0.07 U	0.08 U 0.08 U	0.07 U 0.07 U	0.081 U 0.081 U	N/A N/A
Di-n-butylphthalate Di-n-ocytlphthalate	mg/kg mg/kg	82,000	0.043 B 0.08 UJ	0.074 U 0.074 U	0.079 U 0.079 U	0.072 U 0.046 J	0.074 U 0.074 U	N/A N/A	0.075 U 0.075 U	0.071 U 0.071 U	N/A N/A	0.07 UJ	0.099 U 0.099 U	N/A N/A	0.07 U	0.08 U	0.07 U	0.081 U 0.081 U	N/A N/A
Fluoranthene	mg/kg	30,000	3.1	1.3	0.13	2.7	25.9	0.21	4.2	3.7	N/A	0.07 03	1.5 J	N/A	0.8	3.2	1	1.3	N/A
Fluorene	mg/kg	30,000	0.7	0.062	0.017	0.071 J	1.6	0.0082	0.075	0.3	N/A	0.072 U	1.2	N/A	0.038 J	0.15	0.036	0.12	N/A
Indeno[1,2,3-c,d]pyrene	mg/kg	21	0.89 J	0.24	0.022	0.83	6.2	0.072	0.81	0.74	N/A	0.049 J	0.086 J	N/A	0.28	0.42	0.17	0.14	N/A
Naphthalene	mg/kg	8.6	0.92	0.0067 J	0.065	0.26	1.1	0.11	0.062	0.34	N/A	0.072 U	32.8	2,040	0.2	0.031 J	0.092	0.11	N/A
N-Nitrosodiphenylamine Pentachlorophenol	mg/kg	470	0.08 U 0.058 J	0.074 U	0.079 U 0.2 U	0.072 U	0.074 U	N/A	0.075 U	0.071 U	N/A	0.07 U	0.099 U	N/A	0.07 U	0.08 U	0.07 U	0.081 U	N/A
Pentachlorophenol Phenanthrene	mg/kg mg/kg	4	0.058 J 3.5	0.19 U 0.75	0.2 U <b>0.1</b>	0.18 U 1.4	0.18 U 13.6	N/A 0.15	0.19 U <b>1.4</b>	0.18 U 2	N/A N/A	0.18 U 0.046 J	0.25 U 2.5	N/A N/A	0.17 U <b>0.44</b>	0.2 U 1.9	0.17 U 0.62	0.2 U 0.8	N/A N/A
Phenol		250,000	0.08 U	0.074 U	0.045 J	0.072 U	0.037 J	N/A	0.075 U	0.071 U	N/A	0.040 J	1.1	N/A	0.019 J	0.08 U	0.02 0.07 U	0.081 U	N/A
Pyrene		23,000	2.6	1.3	0.11	2.8	20.5	0.19	3.3	2.7	N/A	0.25	1 J	N/A	0.66	2.7	0.85	0.94	N/A
PCBs																			
Aroclor 1242	mg/kg	0.97	N/A	0.0553 U	N/A	0.0546 U	N/A	N/A	0.0642 U	N/A	N/A	0.0556 U	N/A	N/A	0.269	N/A	0.0549 U	N/A	N/A
Aroclor 1248	mg/kg	0.94	N/A	0.0553 U	N/A	0.0546 U	N/A	N/A	0.0642 U	N/A	N/A	0.0556 U	N/A	N/A	0.0548 U	N/A	0.0549 U	N/A	N/A
Aroclor 1254 Aroclor 1260	mg/kg mg/kg	0.97	N/A N/A	0.0553 U 0.0553 U	N/A N/A	0.0681 0.0546 U	N/A N/A	N/A N/A	0.0642 U 0.0642 U	N/A N/A	N/A N/A	0.0556 U 0.0556 U	N/A N/A	N/A N/A	0.206 0.378	N/A N/A	0.0375 J 0.0549 U	N/A N/A	N/A N/A
Aroclor 1260 Aroclor 1262	mg/kg mg/kg	0.99	N/A N/A	0.0353 U 0.0268 J	N/A N/A	0.0546 U 0.041 J	N/A N/A	N/A N/A	0.0642 U	N/A N/A	N/A N/A	0.0556 U	N/A N/A	N/A N/A	0.378 0.0548 U	N/A N/A	0.0549 U 0.0482 J	N/A N/A	N/A N/A
Aroclor 1268	mg/kg		N/A	0.0553 U	N/A	0.0546 U	N/A	N/A	0.0642 U	N/A	N/A	0.0556 U	N/A	N/A	0.0548 U	N/A	0.0549 U	N/A	N/A
PCBs (total)	mg/kg	0.97	N/A	0.0268 J	N/A	0.1091	N/A	N/A	0.0642 U	N/A	N/A	0.0556 U	N/A	N/A	0.853	N/A	0.0857	N/A	N/A
TPH/Oil & Grease																			
Diesel Range Organics	mg/kg	6,200	232 J	104	321	328	417	N/A	334	46	N/A	20.5 J	124 J	N/A	151	124	105	557	N/A
Gasoline Range Organics	mg/kg	6,200	34.7	14.4 U	8.6 U	11.5 U	11.4 U	N/A	11.8 U	10.5 U	N/A	13 U	11.1 J	N/A	10.8 U	11.1 U	10.7 U	7.8 J	N/A
Oil & Grease	mg/kg	6,200	N/A	N/A	N/A	N/A	N/A	N/A	N/A	N/A	N/A	N/A	N/A	N/A	N/A	N/A	N/A	N/A	N/A
Detections in bold				II. This analys	e was not detected in	the commist The my	mania valua mamaa	anta tha aammia au	mtitatiam/dataatiam	limit									

### Detections in bold

Values in red indicate an exceedance of the Project Action Limit (PAL)

N/A indicates that the parameter was not analyzed for this sample

\* indicates non-validated data

^ PAH compounds were analyzed via SIM

Not included in SLRA due to excavation

#### Table 1 - Sub-Parcel B22-2 **Summary of Organics Detected in Soil**

	1		B22-125-SB-1*	B22-125-SB-4*	B22-125-SB-10	B22-126-SB-1*	B22-126-SB-6*	B22-127-SB-1*	B22-127-SB-7*	B22-144-SB-1*	B22-144-SB-7*	B22-145-SB-1*	B22-145-SB-4*	B22-145-SB-10*	B22-148-SB-1*	B22-148-SB-6*	B22-148-SB-10*	B22-149-SB-1*	B22-149-SB-8*
Parameter	Units	PAL	5/18/2016	5/18/2016	5/18/2016	5/18/2016	5/18/2016	5/18/2016	5/18/2016	5/20/2016	5/20/2016	5/20/2016	5/20/2016	5/20/2016	5/19/2016	5/19/2016	5/19/2016	5/19/2016	5/19/2016
Volatile Organic Compounds	1 .	25.000			27/1						0.0040.77						27//		
1,1,1-Trichloroethane 1,1,2-Trichloro-1,2,2-Trifluoroethane	mg/kg mg/kg	36,000 170,000	0.0049 U 0.049 U	0.0052 U 0.052 U	N/A N/A	0.0069 U 0.069 U	0.0054 U 0.054 U	0.0056 U 0.056 U	0.0054 U 0.054 U	0.0085 U 0.085 U	0.0043 U 0.043 U	0.0047 U 0.047 U	0.0065 U 0.065 U	N/A N/A	0.0049 U 0.049 U	0.0054 U 0.054 U	N/A N/A	0.0084 U 0.084 U	0.005 U 0.05 U
1,1-Dichloroethane	mg/kg	16	0.0049 U	0.0052 U	N/A	0.0069 U	0.0054 U	0.0056 U	0.004 J	0.0085 U	0.0043 U	0.0047 U	0.0065 U	N/A	0.0049 U	0.0054 U	N/A	0.0084 U	0.005 U
1,1-Dichloroethene	mg/kg	1,000	0.0049 U	0.0052 U	N/A	0.0069 U	0.0054 U	0.0056 U	0.0054 U	0.0085 U	0.0043 U	0.0047 U	0.0065 U	N/A	0.0049 U	0.0054 U	N/A	0.0084 U	0.005 U
1,2,3-Trichlorobenzene 1,2-Dichloroethane	mg/kg mg/kg	930	0.0049 U 0.0049 U	0.0052 U 0.0052 U	N/A N/A	0.0069 U 0.0069 U	0.0054 U 0.0054 U	0.0056 U 0.0056 U	0.0054 U 0.0054 U	0.0085 U 0.0085 U	0.0043 U 0.0043 U	0.0047 U 0.0047 U	0.0065 U 0.0065 U	N/A N/A	0.0049 U 0.0049 U	0.0054 U 0.0054 U	N/A N/A	0.0084 U 0.0084 U	0.005 U 0.005 U
1,2-Dichloroethane (Total)	mg/kg	2,300	0.0098 U	0.01 U	N/A	0.014 U	0.011 U	0.0030 C	0.011 U	0.017 U	0.0045 U	0.0094 U	0.013 U	N/A	0.0098 U	0.011 U	N/A	0.017 U	0.01 U
2-Butanone (MEK)	mg/kg	190,000	0.0098 U	0.01 U	N/A	0.014 U	0.0046 J	0.011 U	0.0089 J	0.017 U	0.0086 U	0.0094 U	0.013 J	N/A	0.0098 U	0.011 U	N/A	0.017 U	0.01 U
2-Hexanone 4-Methyl-2-pentanone (MIBK)	mg/kg mg/kg	1,300 56,000	0.0098 U 0.0098 U	0.01 U 0.01 U	N/A N/A	0.014 U 0.014 U	0.011 U 0.011 U	0.011 U 0.011 U	0.011 U 0.011 U	0.017 U 0.017 U	0.0086 U 0.0086 U	0.0094 U 0.0094 U	0.013 U 0.013 U	N/A N/A	0.0098 U 0.0098 U	0.011 U 0.011 U	N/A N/A	0.017 U 0.017 U	0.01 U 0.01 U
Acetone	mg/kg	670,000	0.0098 U	0.01 U	N/A	0.014 U	0.011 0	0.011 U	0.037	0.017 U	0.015	0.0094 U	0.065	N/A	0.0054 J	0.01	N/A	0.017 U	0.01 G
Benzene	mg/kg	5.1	0.0049 U	0.0052 U	N/A	0.0069 U	0.0054 U	0.0056 U	0.0054 U	0.0085 U	0.0043 U	0.0047 U	0.0065 U	N/A	0.0049 U	0.012	N/A	0.0084 U	0.005 U
Carbon tetrachloride	mg/kg	2.9	0.0049 U 0.0049 U	0.0052 U	N/A	0.0069 U	0.0054 U 0.0054 U	0.0056 U 0.0056 U	0.0054 U	0.0085 U 0.0085 U	0.0043 U	0.0047 U 0.0047 U	0.0065 U 0.0065 U	N/A	0.0049 U 0.0049 U	0.0054 U 0.0054 U	N/A	0.0084 U 0.0084 U	0.005 U
Chloroform cis-1,2-Dichloroethene	mg/kg mg/kg	2,300	0.0049 U	0.0052 U 0.0052 U	N/A N/A	0.0069 U 0.0069 U	0.0054 U	0.0056 U	0.0054 U 0.0054 U	0.0085 U	0.0043 U 0.0043 U	0.0047 U	0.0065 U	N/A N/A	0.0049 U	0.0054 U	N/A N/A	0.0084 U	0.0075 0.005 U
Cyclohexane	mg/kg	27,000	0.0098 U	0.01 U	N/A	0.014 U	0.011 U	0.011 U	0.011 U	0.017 U	0.0086 U	0.0094 U	0.013 U	N/A	0.0098 U	0.092	N/A	0.017 U	0.01 U
Ethylbenzene	mg/kg	25	0.0049 U	0.0052 U	N/A	0.0069 U	0.0054 U	0.0056 U	0.0054 U	0.0085 U	0.0043 U	0.0047 U	0.0065 U	N/A	0.0049 U	0.027	N/A	0.0084 U	0.005 U
Isopropylbenzene Methyl Acetate	mg/kg mg/kg	9,900 1,200,000	0.0049 U 0.049 U	0.0052 U 0.052 U	N/A N/A	0.0069 U 0.069 U	0.0054 U 0.054 U	0.0056 U 0.056 U	0.0054 U 0.054 U	0.0085 U 0.085 U	0.0043 U 0.043 U	0.0047 U 0.047 U	0.0065 U 0.065 U	N/A N/A	0.0049 U 0.049 U	0.012 0.054 U	N/A N/A	0.0084 U 0.084 U	0.005 U 0.05 U
Styrene	mg/kg	35,000	0.0049 U	0.0052 U	N/A	0.0069 U	0.0054 U	0.0056 U	0.0054 U	0.0085 U	0.0043 U	0.047 U	0.005 U	N/A	0.049 U	0.0054 U	N/A	0.0084 U	0.005 U
Tetrachloroethene	mg/kg	100	0.0049 U	0.0052 U	N/A	0.0069 U	0.0054 U	0.0056 U	0.0054 U	0.0085 U	0.0043 U	0.0047 U	0.0065 U	N/A	0.0049 U	0.0054 U	N/A	0.0084 U	0.005 U
Toluene trans-1,2-Dichloroethene	mg/kg mg/kg	47,000 23,000	0.0049 U 0.0049 U	0.0052 U 0.0052 U	N/A N/A	0.0069 U 0.0069 U	0.0054 U 0.0054 U	0.0056 U 0.0056 U	0.0054 U 0.0054 U	0.0085 U 0.0085 U	0.0043 U 0.0043 U	0.0047 U 0.0047 U	0.0065 U 0.0065 U	N/A N/A	0.0049 U 0.0049 U	0.026 0.0054 U	N/A N/A	0.0084 U 0.0084 U	0.005 U 0.005 U
Trichloroethene	mg/kg mg/kg	6	0.0049 U	0.0052 U	N/A N/A	0.0069 U	0.0054 U	0.0056 U	0.0054 U	0.0085 U	0.0043 U	0.0047 U	0.0065 U	N/A N/A	0.0049 U	0.0054 U	N/A N/A	0.0084 U	0.005 U
Vinyl chloride	mg/kg	1.7	0.0049 U	0.0052 U	N/A	0.0069 U	0.0054 U	0.0056 U	0.0054 U	0.0085 U	0.0043 U	0.0047 U	0.0065 U	N/A	0.0049 U	0.0054 U	N/A	0.0084 U	0.005 U
Xylenes	mg/kg	2,800	0.015 U	0.016 U	N/A	0.021 U	0.016 U	0.017 U	0.016 U	0.025 U	0.013 U	0.014 U	0.019 U	N/A	0.015 U	0.11	N/A	0.025 U	0.015 U
Semi-Volatile Organic Compounds^ 1,1-Biphenyl	mg/kg	200	0.074 U	0.059 J	N/A	0.081 U	0.084 U	0.073 U	0.085 U	0.023 J	0.16	0.072 U	0.08 U	N/A	0.063 J	0.15	N/A	0.033 J	0.26
1,2,4,5-Tetrachlorobenzene	mg/kg	350	0.074 U	0.083 U	N/A	0.081 U	0.084 U	0.073 U	0.085 U	0.095 U	0.079 U	0.072 U	0.08 U	N/A	0.068 U	0.086 U	N/A	0.069 U	0.073 U
2,4-Dimethylphenol	mg/kg	16,000	0.074 U	0.083 U	N/A	0.081 U	0.084 U	0.073 U	0.085 U	0.095 U	0.079 U	0.072 U	0.08 U	N/A	0.068 U	0.053 J	N/A	0.069 U	0.026 J
2-Chloronaphthalene 2-Methylnaphthalene	mg/kg mg/kg	60,000 3,000	0.074 U 0.068 J	0.083 U 0.2	N/A N/A	0.081 U 0.08 J	0.084 U 0.0084 U	0.073 U 0.062 J	0.085 U 0.0085 U	0.095 U 0.096 U	0.079 U <b>0.14</b>	0.072 U 0.073 U	0.08 U 0.047 J	N/A N/A	0.068 U 0.15	0.086 U 0.79	N/A N/A	0.069 U <b>0.14</b>	0.073 U 1.9
2-Methylphenol	mg/kg	41,000	0.074 U	0.083 U	N/A	0.081 U	0.084 U	0.073 U	0.085 U	0.095 U	0.079 U	0.073 U	0.047 J	N/A	0.068 U	0.086 U	N/A	0.069 U	0.03 J
3&4-Methylphenol(m&p Cresol)	mg/kg	41,000	0.15 U	0.17 U	N/A	0.16 U	0.17 U	0.15 U	0.17 U	0.19 U	0.051 J	0.14 U	0.032 J	N/A	0.14 U	0.045 J	N/A	0.14 U	0.12 J
3,3'-Dichlorobenzidine 4-Nitroaniline	mg/kg	5.1	0.074 U 0.19 U	0.083 U 0.21 U	N/A N/A	0.081 U 0.2 U	0.084 U 0.21 U	0.073 U 0.18 U	0.085 U 0.21 U	0.095 U 0.24 U	0.079 U 0.2 U	0.072 U 0.18 U	0.4 U 0.2 U	N/A N/A	0.068 U 0.17 U	0.086 U 0.22 U	N/A N/A	0.069 U 0.17 U	0.073 U 0.18 U
Acenaphthene	mg/kg mg/kg	110 45,000	0.19 U	0.045 J	N/A	0.2 U	0.0084 U	0.18 U	0.21 U	0.096 U	0.18	0.073 U	0.20 0.0073 J	N/A	0.76	0.22 0	N/A	0.36	2.3
Acenaphthylene	mg/kg	45,000	0.037 J	0.074 J	N/A	0.025 J	0.0084 U	0.017 J	0.0085 U	0.019 J	0.91	0.016 J	0.049 J	N/A	0.21	0.05 J	N/A	0.25	8
Acetophenone Anthracene	mg/kg	120,000 230,000	0.074 U <b>0.047 J</b>	0.083 U 0.27	N/A N/A	0.081 U 0.052 J	0.084 U 0.00081 J	0.073 U 0.024 J	0.085 U 0.001 J	0.095 U 0.033 B	0.079 U 2.7	0.072 U 0.026 B	0.08 U 0.15	N/A N/A	0.068 U 1.9	0.034 J 0.28	N/A N/A	0.069 U 1.5	0.02 J 23.4
Benz[a]anthracene	mg/kg mg/kg	230,000	0.047 3	1	N/A	0.032 3	0.0034 J	0.024 3	0.001 J	0.033 B	5.5	0.026 B	0.13	N/A	5.3	0.94	N/A	4.2	60.4
Benzaldehyde	mg/kg	120,000	0.074 U	0.066 J	N/A	0.37	0.084 U	0.019 J	0.085 U	0.095 U	0.079 U	0.3	0.2	N/A	0.068 U	0.03 J	N/A	0.069 U	0.034 J
Benzo[a]pyrene Benzo[b]fluoranthene	mg/kg	2.1	0.38 0.85	0.87 1.9	0.0082 U N/A	0.1 0.19	0.0018 J 0.0042 J	0.11	0.0085 U 0.0012 J	0.11 0.29	4.5 9.2	0.077	0.33 0.78	0.0015 J	4.6 10.3	0.54 2.8	9.5 N/A	3.7 8.5	47.1 92.5
Benzo[g,h,i]perylene	mg/kg mg/kg	21	0.05	0.31	N/A	0.021 J	0.0042 J	0.23	0.0012 J	0.29 0.042 J	1.3	0.25 0.045 J	0.78	N/A N/A	1.6	0.24	N/A	1.2	11.7
Benzo[k]fluoranthene	mg/kg	210	0.81	1.8	N/A	0.083	0.004 J	0.22	0.0085 U	0.25	8	0.2	0.69	N/A	8.6	2.3	N/A	7	89.3
bis(2-Ethylhexyl)phthalate	mg/kg	160	0.057 J	0.083 U	N/A	0.081 U	0.084 U	0.073 U	0.085 U	0.15	0.051 J	1.8	0.4 U	N/A	0.023 J	0.086 U	N/A	0.086	0.073 U
Carbazole Chrysene	mg/kg mg/kg	2,100	0.074 U <b>0.3</b>	0.13	N/A N/A	0.081 U 0.13	0.084 U 0.0022 J	0.073 U 0.11	0.085 U 0.00082 J	0.095 U 0.11 B	0.85 4.1	0.072 U 0.11 B	0.4 U <b>0.47</b>	N/A N/A	0.56 4.6	0.1 1.6	N/A N/A	0.39 3.7	5 59
Dibenz[a,h]anthracene	mg/kg	2.1	0.064 J	0.13	N/A	0.083 U	0.0084 U	0.02 J	0.0085 U	0.02 J	0.52	0.013 J	0.042 J	N/A	0.63	0.084 J	N/A	0.5	5.2
Diethylphthalate	mg/kg	660,000	0.074 U	0.083 U	N/A	0.081 U	0.084 U	0.073 U	0.085 U	0.095 U	0.079 U	0.072 U	0.08 U	N/A	0.068 U	0.086 U	N/A	0.069 U	0.073 U
Di-n-butylphthalate Di-n-ocytlphthalate	mg/kg mg/kg	82,000 8,200	0.074 U 0.074 U	0.083 U 0.083 U	N/A N/A	0.081 U 0.081 U	0.084 U 0.084 U	0.073 U 0.073 U	0.085 U 0.085 U	0.031 J 0.095 U	0.079 U 0.079 U	0.032 J 0.072 U	0.4 U 0.08 U	N/A N/A	0.068 U 0.068 U	0.086 U 0.17	N/A N/A	0.069 U 0.069 U	0.073 U 0.073 U
Fluoranthene	mg/kg	30,000	0.26	1.7	N/A	0.22	0.0046 J	0.13	0.0033 J	0.26 B	12.1	0.16 B	0.65	N/A	10.8	2.2	N/A	8	147
Fluorene	mg/kg	30,000	0.0092 J	0.09	N/A	0.02 J	0.0084 U	0.0086 J	0.0049 J	0.012 J	1.2	0.073 U	0.019 J	N/A	0.58	0.49	N/A	0.45	7.4
Indeno[1,2,3-c,d]pyrene Naphthalene	mg/kg mg/kg	21 8.6	0.18 0.082	0.34 0.51	N/A N/A	0.026 J 0.14	0.0012 J 0.003 J	0.065 J 0.055 J	0.0085 U 0.0061 J	0.044 J 0.096 U	1.5 0.85	0.037 J 0.073 U	0.12 0.051 J	N/A N/A	1.7 0.27	0.25	N/A N/A	1.3 0.21	13.2 3.6
N-Nitrosodiphenylamine	mg/kg	470	0.074 U	0.083 U	N/A	0.081 U	0.084 U	0.073 U	0.085 U	0.095 U	0.079 U	0.073 U	0.4 U	N/A	0.068 U	0.086 U	N/A	0.069 U	0.073 U
Pentachlorophenol	mg/kg	4	0.19 U	0.21 U	N/A	0.2 U	0.21 U	0.18 U	0.21 U	0.24 U	0.2 U	0.18 U	1 U	N/A	0.17 U	0.22 U	N/A	0.17 U	0.073 J
Phenanthrene Phenol	mg/kg	250,000	<b>0.14</b> 0.074 U	0.86 0.083 U	N/A N/A	0.18 0.024 J	0.0033 J 0.084 U	0.092 0.073 U	0.0072 J 0.085 U	0.13 B 0.095 U	8.4 0.041 J	0.077 B 0.072 U	0.3 0.08 U	N/A N/A	7.6 0.068 U	2.1 0.029 J	N/A N/A	5.5 0.069 U	96 0.16
Pyrene		23,000	0.074 0	1.4	N/A N/A	0.024 J	0.0039 J	0.073 0	0.0025 J	0.093 U	8.1	0.072 U	0.08 U	N/A N/A	8.6	1.9	N/A N/A	6.5	111
PCBs																			
Arcelor 1242	mg/kg	0.97	0.0535 U	N/A	N/A	0.0765 U	N/A	0.0577 U	N/A	0.143 U	N/A	0.0552 U	N/A	N/A	0.0644 U	N/A	N/A	0.0548 U	N/A
Aroclor 1248 Aroclor 1254	mg/kg mg/kg	0.94	0.0535 U 0.0535 U	N/A N/A	N/A N/A	0.0765 U 0.0765 U	N/A N/A	0.0577 U 0.0577 U	N/A N/A	1.48 0.978	N/A N/A	0.121 0.148	N/A N/A	N/A N/A	0.0644 U 0.0644 U	N/A N/A	N/A N/A	0.0548 U 0.0548 U	N/A N/A
Aroclor 1260	mg/kg	0.99	0.0535 U	N/A	N/A	0.0765 U	N/A	0.0577 U	N/A	0.143 U	N/A	0.0552 U	N/A	N/A	0.0644 U	N/A	N/A	0.0548 U	N/A
Aroclor 1262	mg/kg		0.0594	N/A	N/A	0.0765 U	N/A	0.0431 J	N/A	2.32	N/A	1.29	N/A	N/A	0.0644 U	N/A	N/A	0.0884	N/A
Aroclor 1268 PCBs (total)	mg/kg mg/kg	0.97	0.0535 U <b>0.0594</b>	N/A N/A	N/A N/A	0.0765 U 0.0765 U	N/A N/A	0.0577 U 0.0431 J	N/A N/A	0.143 U 4.778	N/A N/A	0.0552 U 1.559	N/A N/A	N/A N/A	1.98 1.98	N/A N/A	N/A N/A	0.0548 U 0.0884	N/A N/A
TPH/Oil & Grease	mg/kg	0.97	0.0394	IV/A	IN/A	0.0703 U	1N/PA	U.U431 J	18/74	7.//0	IN/A	1.339	IN/A	IV/A	1.70	IN/A	IN/A	0.0004	IN/A
Diesel Range Organics	mg/kg	6,200	36.9	786	6.5 J	16.7	8.4	487	13.5	75.1	106	545	5,150	62.9	198	6,670	835	233	855
Gasoline Range Organics	mg/kg	6,200	11.2 U	11.9 U	N/A	14.6 U	10.2 U	13.4 U	10.3 U	16.8 U	9.7 U	11.4 U	10.1 U	N/A	9.6 U	22.6	N/A	10.4 U	9.3 U
Oil & Grease	mg/kg	6,200	N/A	N/A	N/A	N/A	N/A	N/A	N/A	N/A	N/A	N/A	N/A	N/A	N/A	N/A	N/A	N/A	N/A
Detections in bold				II. This analys	te was not detected i	in the comple. The	mumaania valua namu	scents the comple o	mantitation/dataati	on limit									

#### Detections in bold

Values in red indicate an exceedance of the Project Action Limit (PAL)

N/A indicates that the parameter was not analyzed for this sample

\* indicates non-validated data

^ PAH compounds were analyzed via SIM

Not included in SLRA due to excavation

U: This analyte was not detected in the sample. The numeric value represents the sample quantitation/detection limit.

UJ: This analyte was not detected in the sample. The actual quantitation/detection limit may be higher than reported.

J: The positive result reported for this analyte is a quantitative estimate.

J-: The positive result reported for this analyte is a quantitative estimate but may be biased low.

B: This analyte was not detected substantially above the level of the associated method blank or field blank.

R: The result for this analyte is unreliable. Additional data is needed to confirm or disprove the presence of this analyte in the sample.

#### Table 1 - Sub-Parcel B22-2 **Summary of Organics Detected in Soil**

									,	Detected in Soil									
Parameter	Units	PAL	B22-152-SB-1*		B22-153-SB-1	B22-153-SB-4	B22-156-SB-1*	B22-156-SB-4.5*	B22-157-SB-1*	B22-158-SB-1*	B22-158-SB-8*	B22-159-SB-1	B22-167-SB-1*	B22-167-SB-5*	B22-167-SB-10	B22-174-SB-1*	B22-174-SB-4*	B22-176-SB-1*	B22-176-SB-8*
	Ollits	TAL	5/19/2016	5/19/2016	5/19/2016	5/19/2016	5/20/2016	5/20/2016	5/20/2016	5/18/2016	5/18/2016	5/19/2016	5/18/2016	5/18/2016	5/18/2016	6/3/2016	6/3/2016	6/6/2016	6/6/2016
Volatile Organic Compounds		,						•		•	•			•					
1,1,1-Trichloroethane	mg/kg	36,000	0.0051 U	0.25 U	0.0057 U	0.24 U	0.0049 U	0.0047 U	0.0062 U	0.0045 U	0.0049 U	0.0055 U	0.0063 U	0.0043 U	N/A	0.0065 U	0.0053 U	0.0047 U	0.0048 U
1,1,2-Trichloro-1,2,2-Trifluoroethane	mg/kg	170,000	0.051 U	2.5 U	0.057 U	2.4 U	0.049 U	0.047 U	0.062 U	0.045 U	0.049 U	0.055 U	0.063 U	0.043 U	N/A	0.065 U	0.053 U	0.047 U	0.048 U
1,1-Dichloroethane	mg/kg mg/kg	16	0.0051 U 0.0051 U	0.25 U 0.25 U	0.0057 U 0.0057 U	0.24 U 0.24 U	0.0049 U 0.0049 U	0.0047 U 0.0047 U	0.0062 U 0.0062 U	0.0045 U 0.0045 U	0.0049 U 0.0049 U	0.0055 U 0.0055 U	0.0063 U 0.0063 U	0.0043 U 0.0043 U	N/A N/A	0.0065 U 0.0065 U	0.0053 U 0.0053 U	0.0047 U 0.0047 U	0.0048 U 0.0048 U
1,2,3-Trichlorobenzene	mg/kg	930	0.0051 U	0.25 U	0.0057 U	0.24 U	0.0049 U	0.0047 U	0.0062 U	0.0045 U	0.0049 U	0.0055 U	0.0063 U	0.0043 U	N/A	0.0065 U	0.0053 U	0.0047 U	0.0048 U
1,2-Dichloroethane	mg/kg	2	0.0051 U	0.25 U	0.0057 U	0.24 U	0.0049 U	0.0047 U	0.0062 U	0.0045 U	0.0049 U	0.0055 U	0.0063 U	0.0043 U	N/A	0.0065 U	0.0053 U	0.0047 U	0.0048 U
1,2-Dichloroethene (Total)	mg/kg	2,300	0.01 U	0.5 U	0.011 U	0.48 U	0.0098 U	0.0094 U	0.012 U	0.0089 U	0.0098 U	0.011 U	0.013 U	0.0085 U	N/A	0.013 U	0.011 U	0.0093 U	0.0096 U
2-Butanone (MEK)	mg/kg	190,000	0.01 U	0.5 U	0.011 U	0.48 U	0.0098 U	0.0024 J	0.0078 J	0.0089 U	0.0098 U	0.011 U	0.013 U	0.0085 U	N/A	0.013 U	0.011 U	0.0093 U	0.0037 J
2-Hexanone	mg/kg	1,300	0.01 U	0.5 U	0.011 U	0.48 U	0.0098 U	0.0094 U	0.0023 J	0.0089 U	0.0098 U	0.011 U	0.013 U	0.0085 U	N/A	0.013 U	0.011 U	0.0093 U	0.0096 U
4-Methyl-2-pentanone (MIBK)	mg/kg	56,000	0.01 U	0.5 U	0.011 U	0.48 U	0.0098 U	0.0094 U	0.012 U	0.0089 U	0.0098 U	0.011 U	0.013 U	0.0085 U	N/A	0.013 U	0.011 U	0.0093 U	0.0096 U
Acetone	mg/kg	670,000	0.01 U	0.5 U	0.011 U	0.48 U	0.0098 U	0.015	0.075	0.0065 J	0.0076 J	0.011 U	0.013 U	0.0085 U	N/A	0.013 J	0.0063 J	0.0067 J	0.034
Benzene	mg/kg	5.1	0.0051 U	0.25 U	0.0057 U	0.24 U	0.0049 U	0.0047 U	0.0062 U	0.0045 U	0.0049 U	0.0055 U	0.0063 U	0.0043 U	N/A	0.0065 U	0.0053 U	0.0047 U	0.0048 U
Carbon tetrachloride	mg/kg	2.9	0.0051 U	0.25 U	0.0057 U	0.24 U	0.0049 U	0.0047 U	0.0062 U	0.0045 U	0.0049 U	0.0055 U	0.0063 U	0.0043 U	N/A	0.0065 U	0.0053 U	0.0047 U	0.0048 U
Chloroform	mg/kg	1.4	0.0051 U	0.25 U	0.0057 U	0.24 U	0.0049 U	0.0047 U	0.0062 U	0.0045 U	0.0049 U	0.0055 U	0.0063 U	0.0043 U	N/A	0.0065 U	0.0053 U	0.0047 U	0.0048 U
cis-1,2-Dichloroethene	mg/kg	2,300	0.0051 U	0.25 U	0.0057 U	0.24 U	0.0049 U	0.0047 U	0.0062 U	0.0045 U	0.0049 U	0.0055 U	0.0063 U	0.0043 U	N/A	0.0065 U	0.0053 U	0.0047 U	0.0048 U
Cyclohexane Ethylbenzene	mg/kg	27,000 25	0.01 U 0.0051 U	0.5 U	0.011 U 0.0057 U	0.48 U	0.0098 U 0.0049 U	0.0094 U 0.0047 U	0.012 U 0.0062 U	0.0089 U 0.0045 U	0.0098 U 0.0049 U	0.011 U 0.0055 U	0.013 U 0.0063 U	0.0085 U 0.0043 U	N/A N/A	0.013 U 0.0065 U	0.011 U 0.0053 U	0.0093 U 0.0047 U	0.0096 U 0.0048 U
	mg/kg mg/kg	9,900	0.0051 U	0.15 J 0.32	0.0057 U	0.18 J 0.17 J	0.0049 U	0.0047 U	0.0062 U	0.0045 U	0.0049 U	0.0055 U	0.0063 U	0.0043 U	N/A	0.0065 U	0.0053 U	0.0047 U	0.0048 U
Isopropylbenzene Methyl Acetate	mg/kg mg/kg	1,200,000	0.0031 U	2.5 U	0.0037 U	1.3 J	0.0049 U	0.0047 U	0.062 U	0.045 U	0.049 U	0.0055 U	0.0063 U	0.043 U	N/A	0.0065 U	0.0033 U	0.047 U	0.048 U
Styrene	mg/kg	35,000	0.0051 U	0.25 U	0.0057 U	0.24 U	0.049 U	0.047 U	0.0062 U	0.045 U	0.049 U	0.0055 U	0.0063 U	0.043 U	N/A	0.005 U	0.0053 U	0.047 U	0.048 U
Tetrachloroethene	mg/kg	100	0.0051 U	0.25 U	0.0057 U	0.24 U	0.0049 U	0.0047 U	0.0062 U	0.0045 U	0.0049 U	0.0055 U	0.0063 U	0.0043 U	N/A	0.0065 U	0.0053 U	0.0047 U	0.0048 U
Toluene	mg/kg	47,000	0.0051 U	0.25 U	0.0057 U	0.24 U	0.0049 U	0.0047 U	0.0062 U	0.0045 U	0.0049 U	0.0055 U	0.0063 U	0.0043 U	N/A	0.0065 U	0.0053 U	0.0047 U	0.0048 U
trans-1,2-Dichloroethene	mg/kg	23,000	0.0051 U	0.25 U	0.0057 U	0.24 U	0.0049 U	0.0047 U	0.0062 U	0.0045 U	0.0049 U	0.0055 U	0.0063 U	0.0043 U	N/A	0.0065 U	0.0053 U	0.0047 U	0.0048 U
Trichloroethene	mg/kg	6	0.0051 U	0.25 U	0.0057 U	0.24 U	0.0049 U	0.0047 U	0.0062 U	0.0045 U	0.0049 U	0.0055 U	0.0063 U	0.0043 U	N/A	0.0065 U	0.0053 U	0.0047 U	0.0048 U
Vinyl chloride	mg/kg	1.7	0.0051 U	0.25 U	0.0057 U	0.24 U	0.0049 U	0.0047 U	0.0062 U	0.0045 U	0.0049 U	0.0055 U	0.0063 U	0.0043 U	N/A	0.0065 U	0.0053 U	0.0047 U	0.0048 U
Xylenes	mg/kg	2,800	0.015 U	0.93	0.017 U	0.96	0.015 U	0.014 U	0.0052 J	0.013 U	0.015 U	0.017 U	0.019 U	0.013 U	N/A	0.019 U	0.016 U	0.014 U	0.014 U
Semi-Volatile Organic Compounds^										_	_			_					
1,1-Biphenyl	mg/kg	200	0.03 J	3.2	0.086 U	0.4	0.073 U	0.081 U	0.078 U	0.021 J	0.016 J	0.073 U	0.073 U	0.078 U	N/A	0.16	0.019 J	0.072 U	0.077 U
1,2,4,5-Tetrachlorobenzene	mg/kg	350	0.083 U	0.35 U	0.086 U	0.073 U	0.073 U	0.081 U	0.078 U	0.071 U	0.07 U	0.073 U	0.073 U	0.078 U	N/A	0.076 U	0.082 U	0.072 U	0.077 U
2,4-Dimethylphenol	mg/kg	16,000	0.083 U	0.35 U	0.086 U	0.37 UJ	0.073 U	0.081 U	0.078 U	0.071 U	0.07 U	0.073 U	0.073 U	0.078 U	N/A	0.076 U	0.082 U	0.072 U	0.077 U
2-Chloronaphthalene	mg/kg	60,000	0.083 U <b>0.1</b>	0.35 U 66.1	0.086 U 0.046 J	0.073 U 10.6	0.073 U 0.074 U	0.081 U 0.0081 U	0.078 U 0.043 J	0.071 U 0.066	0.07 U 0.048	0.073 U 0.018	0.073 U 0.0073 U	0.078 U 0.0078 U	N/A	0.076 U	0.082 U 0.081 U	0.072 U	0.077 U
2-Methylnaphthalene 2-Methylphenol	mg/kg mg/kg	3,000 41,000	0.1 0.083 U	0.35 U	0.046 J 0.086 U	0.073 UJ	0.074 U 0.073 U	0.0081 U 0.081 U	0.043 J 0.078 U	0.066 0.071 U	0.048 0.07 U	0.018 0.073 U	0.0073 U 0.073 U	0.0078 U 0.078 U	N/A N/A	0.024 J 0.076 U	0.081 U 0.082 U	<b>0.11</b> 0.072 U	<b>0.074 J</b> 0.077 U
3&4-Methylphenol(m&p Cresol)	mg/kg mg/kg	41,000	0.083 U 0.17 U	0.33 U	0.086 U	0.073 UJ	0.073 U 0.14 U	0.081 U	0.078 U	0.071 U	0.07 U	0.073 U 0.14 U	0.073 U 0.15 U	0.078 U	N/A	0.076 U 0.15 U	0.082 U	0.072 U 0.14 U	0.077 U
3,3'-Dichlorobenzidine	mg/kg	5.1	0.083 U	0.7 U	0.086 UJ	0.073 UJ	0.073 U	0.081 U	0.078 U	0.071 U	0.14 U	0.14 U	0.073 U	0.13 U	N/A	0.076 U	0.082 U	0.072 U	0.077 U
4-Nitroaniline	mg/kg	110	0.21 U	0.88 U	0.21 U	0.18 U	0.18 U	0.081 C	0.19 U	0.18 U	0.18 U	0.18 U	0.18 U	0.19 U	N/A	0.19 U	0.21 U	0.18 U	0.19 U
Acenaphthene	mg/kg	45,000	0.082 U	3.8	0.088 U	1	0.074 U	0.0081 U	0.0068 J	0.0035 J	0.0049 J	0.0015 J	0.0073 U	0.0078 U	N/A	0.077 U	0.0082 J	0.29	0.014 J
Acenaphthylene	mg/kg	45,000	0.037 J	0.66	0.018 J	0.19	0.013 J	0.0081 U	0.032 J	0.018	0.0089	0.0031 J	0.0073 U	0.0078 U	N/A	0.02 J	0.031 J	0.018	0.22
Acetophenone	mg/kg	120,000	0.083 U	0.35 U	0.086 U	0.073 U	0.073 U	0.081 U	0.078 U	0.071 U	0.07 U	0.073 U	0.073 U	0.078 U	N/A	0.076 U	0.082 U	0.072 U	0.077 U
Anthracene	mg/kg	230,000	0.057 J	1.4	0.03 J	0.8	0.036 J	0.0081 U	0.046 J	0.02	0.031	0.009	0.0073 U	0.0078 U	N/A	0.051 J	0.058 J	0.69	0.35
Benz[a]anthracene	mg/kg	21	0.034 J	1.2	0.033 J	0.18	0.15	0.0081 U	0.2	0.099	0.14	0.056	0.0038 J	0.0078 U	N/A	0.52	0.44	0.93	2.4
Benzaldehyde	mg/kg	120,000	0.065 J	0.35 U	0.023 J	0.073 R	0.029 J	0.081 U	0.022 J	0.071 U	0.07 U	0.073 R	0.073 U	0.078 U	N/A	0.017 J	0.082 U	0.072 U	0.077 U
Benzo[a]pyrene	mg/kg	2.1	0.05 J	0.91	0.027 J	0.14 0.28	0.098	0.0081 U	0.19	0.14	0.15	0.072	0.0073 U 0.0068 J	0.0078 U	0.0085 U	0.57	0.52	0.61	2.2
Benzo[b]fluoranthene	mg/kg	21	0.11	0.62	0.069 J 0.026 J	0.28 0.047 J	0.26 0.046 J	0.0081 U 0.0081 U	0.43 0.059 J	0.3	0.31 0.11	0.16 0.036	0.0068 J 0.00091 J	0.0078 U 0.0078 U	0.0085 U	1.2 0.38	1.1 0.27	1.3 0.3	4.6 1.3
Benzo[g,h,i]perylene Benzo[k]fluoranthene	mg/kg mg/kg	210	0.4	1.9	0.028 J	0.0473	0.046 3	0.0081 U	0.059.3	0.075	0.11	0.036	0.00091 J 0.0065 J	0.0078 U	N/A N/A	0.38	0.27	1.1	4
bis(2-Ethylhexyl)phthalate	mg/kg	160	0.093 0.083 U	0.15	0.026 B	0.073 UJ	0.048 J	0.081 U	0.078 U	0.071 U	0.07 U	0.073 U	0.0003 J	0.078 U	N/A	0.062 J	0.082 U	0.072 U	0.077 U
Carbazole	mg/kg	100	0.083 U	0.35 U	0.026 U	0.073 U	0.048 J	0.081 U	0.078 U	0.071 U	0.07 U	0.073 U	0.073 U	0.078 U	N/A	0.002 J	0.082 U	0.072 U	0.077 0
Chrysene	mg/kg	2,100	0.037 J	1.5	0.03 J	0.25	0.13 J	0.0081 U	0.18	0.12	0.14	0.056	0.0061 J	0.0078 U	N/A	0.44	0.44	0.85	2.3
Dibenz[a,h]anthracene	mg/kg	2.1	0.048 J	0.19	0.088 U	0.018 J	0.014 J	0.0081 U	0.078 U	0.026	0.027	0.011	0.0073 U	0.0078 U	N/A	0.12	0.089	0.14	0.49
Diethylphthalate	mg/kg	660,000	0.083 U	0.35 U	0.086 U	0.073 U	0.073 U	0.081 U	0.078 U	0.071 U	0.07 U	0.073 U	0.073 U	0.078 U	N/A	0.076 U	0.082 U	0.072 U	0.077 U
Di-n-butylphthalate	mg/kg	82,000	0.031 J	0.35 U	0.086 U	0.073 U	0.028 J	0.081 U	0.078 U	0.071 U	0.07 U	0.073 U	0.073 U	0.078 U	N/A	0.076 U	0.082 U	0.072 U	0.077 U
Di-n-ocytlphthalate	mg/kg	8,200	0.083 U	0.07 U	0.086 UJ	0.073 UJ	0.073 U	0.081 U	0.078 U	0.071 U	0.07 U	0.073 U	0.073 U	0.078 U	N/A	0.076 U	0.082 U	0.072 U	0.077 U
Fluoranthene	mg/kg	30,000	0.041 J	3.1	0.04 J	0.46	0.29	0.0081 U	0.32	0.13	0.21	0.065	0.0073 J	0.0078 U	N/A	0.52	0.38	1.5	3.7
Fluorene	mg/kg	30,000	0.019 J	5.1	0.012 J	0.86	0.074 U	0.0081 U	0.01 J	0.0037 J	0.0071	0.0013 J	0.0073 U	0.0078 U	N/A	0.077 U	0.01 J	0.34	0.048 J
Indeno[1,2,3-c,d]pyrene Naphthalene	mg/kg	21	0.02 J	0.55 10	0.016 J 0.039 B	0.034 J	0.037 J 0.026 J	0.0081 U 0.0081 U	0.06 J 0.036 J	0.081 0.054	0.1	0.032 J 0.02	0.0073 U 0.0023 J	0.0078 U 0.0078 U	N/A	0.33	0.25 0.033 J	0.32 0.074	1.3 0.14
N-Nitrosodiphenylamine	mg/kg mg/kg	8.6 470	0.057 J 0.083 U	0.35 U	0.039 B 0.086 U	1.1 0.073 U	0.026 J 0.073 U	0.0081 U 0.081 U	0.036 J 0.078 U	0.054 0.071 U	0.027 0.07 U	0.02 0.073 U	0.0023 J 0.073 U	0.0078 U 0.078 U	N/A N/A	0.022 J 0.076 U	0.033 J 0.082 U	0.074 0.072 U	0.14 0.077 U
Pentachlorophenol	mg/kg	4/0	0.083 U	0.88 U	0.080 U	0.073 U 0.18 UJ	0.073 U	0.081 U	0.078 U	0.071 U	0.07 U	0.073 U	0.073 U	0.078 U	N/A	0.076 U	0.082 U	0.072 U	0.19 U
Phenanthrene	mg/kg		0.045 J	13.2	0.21 U	3.6	0.11	0.00074 J	0.19	0.18 0	0.12	0.18 0	0.18 U	0.0078 U	N/A	0.19	0.16	1.8	0.19 0
Phenol	mg/kg	250,000	0.043 U	0.35 U	0.086 U	0.073 UJ	0.073 U	0.081 U	0.078 U	0.071 U	0.07 U	0.073 U	0.073 U	0.078 U	N/A	0.076 U	0.082 U	0.072 U	0.077 U
Pyrene	mg/kg		0.049 J	3.3	0.041 J	0.74	0.31	0.0081 U	0.27	0.12	0.19	0.059	0.0045 J	0.0078 U	N/A	0.5	0.34	1.1	2.9
PCBs																			
Aroclor 1242	mg/kg	0.97	0.0541 U	N/A	1.01	N/A	0.0551 U	N/A	0.0598 U	0.0583 U	N/A	0.055 U	0.0538 U	N/A	N/A	0.231 U	N/A	0.0539 U	N/A
Aroclor 1248	mg/kg	0.94	0.0541 U	N/A	0.0657 U	N/A	0.0719	N/A	0.0598 U	0.0583 U	N/A	0.055 U	0.0538 U	N/A	N/A	0.231 U	N/A	0.0539 U	N/A
Aroclor 1254	mg/kg	0.97	0.0541 U	N/A	0.0657 U	N/A	0.0463 J	N/A	0.0598 U	0.0583 U	N/A	0.055 U	0.0538 U	N/A	N/A	6.63	N/A	0.0539 U	N/A
Aroclor 1260	mg/kg	0.99	0.0541 U	N/A	0.0657 U	N/A	0.0551 U	N/A	0.0598 U	0.0583 U	N/A	0.055 U	0.0538 U	N/A	N/A	2.72	N/A	0.0539 U	N/A
Aroclor 1262	mg/kg		0.0541 U	N/A	0.0271 J	N/A	0.0556	N/A	0.0598 U	0.0405 J	N/A	0.0547 J	0.0538 U	N/A	N/A	0.231 U	N/A	0.0539 U	N/A
Aroclor 1268	mg/kg	0.07	0.0541 U	N/A	0.0657 U	N/A	0.0551 U	N/A	0.133	0.0583 U	N/A	0.055 U	0.0538 U	N/A	N/A	0.231 U	N/A	0.0539 U	N/A
PCBs (total)	mg/kg	0.97	0.0541 U	N/A	1.0371	N/A	0.1738	N/A	0.133	0.0405 J	N/A	0.0547 J	0.0538 U	N/A	N/A	9.35	N/A	0.0539 U	N/A
TPH/Oil & Grease Diesel Range Organics	mg/kg	6,200	859	6,610	339 J	2,630 J	55.7	3.3 J	207	38.8	67.7	31.7 J	6.5 J	3 J	N/A	149	257	102	112
Gasoline Range Organics	mg/kg mg/kg	6,200	11.2 U	93.4	11.3 U	75.1	9.9 U	9.6 U	10.5 U	9.8 U	10.5 U	10.5 U	18.5	9.2 U	N/A N/A	11.2 U	11.2 U	9.6 U	9.2 U
Oil & Grease	mg/kg		N/A	N/A	N/A	N/A	9.9 U N/A	9.6 C N/A	N/A	9.8 U N/A	N/A	N/A	N/A	9.2 U N/A	N/A	N/A	N/A	9.6 C N/A	9.2 U N/A
	g/ Kg	0,200	.,/11					resents the sample qu	I	1	1.071		1.011	1 .021	1,771	1.771	1.771	1.71	1
Detections in bold																			

#### Detections in bold

Values in red indicate an exceedance of the Project Action Limit (PAL)

N/A indicates that the parameter was not analyzed for this sample

\* indicates non-validated data

^ PAH compounds were analyzed via SIM

Not included in SLRA due to excavation

U: This analyte was not detected in the sample. The numeric value represents the sample quantitation/detection limit.

U: This analyte was not detected in the sample. The interier water represents the sample quantitation detection limit.

U: This analyte was not detected in the sample. The actual quantitation/detection limit may be higher than reported.

J: The positive result reported for this analyte is a quantitative estimate.

J-: The positive result reported for this analyte is a quantitative estimate but may be biased low.

B: This analyte was not detected substantially above the level of the associated method blank or field blank.

R: The result for this analyte is unreliable. Additional data is needed to confirm or disprove the presence of this analyte in the sample.

Table 2 - Sub-Parcel B22-2 Summary of Inorganics Detected in Soil

п		D21 012 CD 2 7	D21 012 CD 7	D01 014 CD 0*	D01 014 CD 0*	D01 010 CD 0*	D21 010 CD 5:	D01 000 CD 45	DO1 000 CD 5:5
Units	PAL								B21-020-SB-5*
		9/5/2018	9/5/2018	7/23/2018	7/23/2018	7/24/2018	7/24/2018	9/6/2018	9/6/2018
mg/kg	1,100,000	10,100	12,700	23,200	9,740	40,200	40,700	8,610	5,620
mg/kg	470	2.7 UJ	2.4 UJ	2.5 U	2.5 U	2.5 U	2.5 U	2.4 U	2.4 U
mg/kg	3	7.3	13.9	2.1 U	16.6	2.1 U	2.1 U	7.8	11.2
mg/kg	220,000	161 J	171 J	131	182	319	310	99.3	90.8
mg/kg	2,300	0.91 U	0.8 U	2.7	1	7.3	6.6	0.8 U	0.79 U
mg/kg	980	2.5	1.1 J	0.43 J	1.2 U	1.3 U	1.3 U	0.67 J	0.79 J
mg/kg	120,000	290	2,020	12.1	2,570	3.8	11.6	752	1,070
mg/kg	6.3	1.2 U	1.1 U	1 U	2	1.1 U	1.1 U	1 U	1 U
mg/kg	350	9.7	3.8 J	2.6 J	6.6	4.2 U	4.2 U	27.6	11.7
mg/kg	47,000	129	86.1	6.6	75.2	4.2 U	4.2 U	64.7	138
mg/kg	820,000	46,100	89,400	9,490	117,000	7,260	7,950	197,000	222,000
mg/kg	800	361	223	5.5	127	3.4	7.4	126	103
mg/kg	26,000	6,090	37,400	812	39,700	1,970	1,320	13,600	21,900
mg/kg	350	0.15	0.061 J	0.11 U	0.057 J	0.11 U	0.11 U	0.1 U	0.1 U
mg/kg	22,000	30.7	21.2	6.9 J	29	8.4 U	1.1 J	54.3	145
mg/kg	5,800	3.6 U	4.1	3.3 U	3.3 U	3.4 U	3.3 U	3.2 U	3.1 J
mg/kg	5,800	11.1	65.5	2.5 U	2.7	2.5 U	2.5 U	36.2	52.3
mg/kg	12	9.1 UJ	8 UJ	8.3 U	178	8.4 U	8.3 U	8 U	7.9 U
mg/kg	5,800	1,160	13,400	26.7	11,500	28.2	59.3	1,650	2,330
mg/kg	350,000	1,620	1,160	22.3	185	4.2 U	9	157	204
mg/kg	150	0.48 J-	0.22 J-	0.96 U	0.63 J	0.29 J	0.32 J	0.51 J	0.39 J
	mg/kg mg/kg mg/kg mg/kg mg/kg mg/kg mg/kg mg/kg mg/kg mg/kg mg/kg mg/kg mg/kg mg/kg mg/kg mg/kg mg/kg mg/kg	mg/kg         1,100,000           mg/kg         470           mg/kg         3           mg/kg         220,000           mg/kg         2,300           mg/kg         980           mg/kg         120,000           mg/kg         6.3           mg/kg         350           mg/kg         47,000           mg/kg         800           mg/kg         350           mg/kg         350           mg/kg         5,800           mg/kg         5,800           mg/kg         5,800           mg/kg         5,800           mg/kg         5,800           mg/kg         350,000	mg/kg         1,100,000         10,100           mg/kg         470         2.7 UJ           mg/kg         3         7.3           mg/kg         220,000         161 J           mg/kg         980         2.5           mg/kg         120,000         290           mg/kg         6.3         1.2 U           mg/kg         350         9.7           mg/kg         47,000         129           mg/kg         800         361           mg/kg         26,000         6,090           mg/kg         350         0.15           mg/kg         360         3.6 U           mg/kg         5,800         3.6 U           mg/kg         5,800         11.1           mg/kg         5,800         1,160           mg/kg         350,000         1,620	Units         PAL         9/5/2018         9/5/2018           9/5/2018         9/5/2018         9/5/2018           mg/kg         470         2.7 UJ         2.4 UJ           mg/kg         3         7.3         13.9           mg/kg         220,000         161 J         171 J           mg/kg         2300         0.91 U         0.8 U           mg/kg         980         2.5         1.1 J           mg/kg         120,000         290         2,020           mg/kg         6.3         1.2 U         1.1 U           mg/kg         350         9.7         3.8 J           mg/kg         47,000         129         86.1           mg/kg         820,000         46,100         89,400           mg/kg         800         361         223           mg/kg         350         0.15         0.061 J           mg/kg         350         0.15         0.061 J           mg/kg         5,800         3.6 U         4.1           mg/kg         5,800         11.1         65.5           mg/kg         5,800         1,160         13,400           mg/kg         350,000         1,620	Units         PAL         9/5/2018         9/5/2018         7/23/2018           mg/kg         1,100,000         10,100         12,700         23,200           mg/kg         470         2.7 UJ         2.4 UJ         2.5 U           mg/kg         3         7.3         13.9         2.1 U           mg/kg         220,000         161 J         171 J         131           mg/kg         2,300         0.91 U         0.8 U         2.7           mg/kg         980         2.5         1.1 J         0.43 J           mg/kg         120,000         290         2,020         12.1           mg/kg         6.3         1.2 U         1.1 U         1 U           mg/kg         350         9.7         3.8 J         2.6 J           mg/kg         47,000         129         86.1         6.6           mg/kg         820,000         46,100         89,400         9,490           mg/kg         800         361         223         5.5           mg/kg         350         0.15         0.061 J         0.11 U           mg/kg         350         0.15         0.061 J         0.11 U           mg/kg         5,8	Units         PAL         9/5/2018         9/5/2018         7/23/2018         7/23/2018           mg/kg         1,100,000         10,100         12,700         23,200         9,740           mg/kg         470         2.7 UJ         2.4 UJ         2.5 U         2.5 U           mg/kg         3         7.3         13.9         2.1 U         16.6           mg/kg         220,000         161 J         171 J         131         182           mg/kg         2,300         0.91 U         0.8 U         2.7         1           mg/kg         2,300         0.91 U         0.8 U         2.7         1           mg/kg         980         2.5         1.1 J         0.43 J         1.2 U           mg/kg         120,000         290         2,020         12.1         2,570           mg/kg         6.3         1.2 U         1.1 U         1 U         2           mg/kg         350         9.7         3.8 J         2.6 J         6.6           mg/kg         47,000         129         86.1         6.6         75.2           mg/kg         800         361         223         5.5         127           mg/kg	Units         PAL         9/5/2018         9/5/2018         7/23/2018         7/23/2018         7/24/2018           mg/kg         1,100,000         10,100         12,700         23,200         9,740         40,200           mg/kg         470         2.7 UJ         2.4 UJ         2.5 U         2.5 U         2.5 U           mg/kg         3         7.3         13.9         2.1 U         16.6         2.1 U           mg/kg         220,000         161 J         171 J         131         182         319           mg/kg         2,300         0.91 U         0.8 U         2.7         1         7.3           mg/kg         980         2.5         1.1 J         0.43 J         1.2 U         1.3 U           mg/kg         120,000         290         2,020         12.1         2,570         3.8           mg/kg         6.3         1.2 U         1.1 U         1 U         2         1.1 U           mg/kg         350         9.7         3.8 J         2.6 J         6.6         4.2 U           mg/kg         47,000         129         86.1         6.6         75.2         4.2 U           mg/kg         80,000         361	Mg/kg	Mg/kg   1,100,000   10,100   12,700   23,200   9,740   40,200   40,700   8,610   Mg/kg   470   2.7 UJ   2.4 UJ   2.5 U   2.5

# Values in red indicate an exceedance of the Project Action Limit (PAL)

N/A indicates that the parameter was not analyzed for this sample

- U: This analyte was not detected in the sample. The numeric value represents the ample quantitation/detection limit.
- UJ: This analyte was not detected in the sample. The actual quantitation/detection limit may be higher than reported.
- R: The result for this analyte is unreliable. Additional data is needed to confirm or disprove the presence of this analyte in the sample.
- J: The positive result reported for this analyte is a quantitative estimate.
- J+: The positive result reported for this analyte is a quantitative estimate but may be biased high.
- J-: The positive result reported for this analyte is a quantitative estimate but may be biased low.
- B: This analyte was not detected substantially above the level of the associated method blank or field blank.

<sup>\*</sup> indicates non-validated data

Table 2 - Sub-Parcel B22-2 Summary of Inorganics Detected in Soil

	П	1	D01 000 CD 10*	D01 001 CD 1*	D01 001 CD 7*	DO1 000 CD 1 5*	D21 022 CD 0*	D21 022 CD 2*	D21 022 CD 5*	D21 024 CD 2*
Parameter	Units	PAL	B21-020-SB-10*	B21-021-SB-1*	B21-021-SB-5*	B21-022-SB-1.5*	B21-022-SB-9*	B21-023-SB-2*	B21-023-SB-5*	B21-024-SB-2*
			9/6/2018	7/24/2018	7/24/2018	7/23/2018	7/23/2018	7/23/2018	7/23/2018	7/23/2018
Metals										
Aluminum	mg/kg	1,100,000	N/A	32,700	6,040	10,700	6,940	52,000	53,100	16,200
Antimony	mg/kg	470	N/A	2.7 U	2.5 U	2.4 U	2.5 U	2.5 U	2.6 U	2.6 U
Arsenic	mg/kg	3	4.2	2.2 U	2.1 U	9.6	6.3	2.1 U	2.2 U	9.8
Barium	mg/kg	220,000	N/A	360	27.4	106	72	551	600	181
Beryllium	mg/kg	2,300	N/A	3.7	0.19 J	0.96	0.53 J	6.8	6.7	1.7
Cadmium	mg/kg	980	N/A	1.3 U	1.3 U	0.49 J	1.2 U	1.3 U	1.3 U	1.3 U
Chromium	mg/kg	120,000	N/A	73.5	9.6	693	1,100	3	3	1,010
Chromium VI	mg/kg	6.3	N/A	1.1 U	1.1 U	1 U	1.1	1.1 U	1.1 U	1.1 U
Cobalt	mg/kg	350	N/A	1.8 J	2 J	3.7 J	4.1 U	4.2 U	4.3 U	4.3 J
Copper	mg/kg	47,000	N/A	14.7	5.9	54.9	29.8	4.2 U	6.9	70.8
Iron	mg/kg	820,000	N/A	17,200	7,160	131,000	170,000	6,320	4,840	124,000
Lead	mg/kg	800	N/A	29.4	7.1	134	20.9	3	3.6	84.2
Manganese	mg/kg	26,000	N/A	4,260	70	19,700	62,300	1,960	1,570	33,500
Mercury	mg/kg	350	N/A	0.057 J	0.02 J	0.07 J	0.097 U	0.1 U	0.1 U	0.069 J
Nickel	mg/kg	22,000	N/A	8.1 J	4.7 J	42.3	10.2	8.4 U	8.6 U	19.6
Selenium	mg/kg	5,800	N/A	3.6 U	3.4 U	3.2 U	3.3 U	3.3 U	3.5 U	3.5 U
Silver	mg/kg	5,800	N/A	2.7 U	2.5 U	2.4 U	2.3 J	2.5 U	2.6 U	2.6 U
Thallium	mg/kg	12	N/A	9 U	8.4 U	22.4	68.6	8.4 U	8.6 U	45
Vanadium	mg/kg	5,800	N/A	180	15.3	1,590	4,900	19.1	19.6	3,110
Zinc	mg/kg	350,000	N/A	58.2	16.8	845	63.9	3.6 B	0.92 B	384
Other										
Cyanide	mg/kg	150	N/A	0.59 J	1.1 U	0.5 J	0.13 J	0.23 J	0.96 U	0.6 J

# Values in red indicate an exceedance of the Project Action Limit (PAL)

N/A indicates that the parameter was not analyzed for this sample

- U: This analyte was not detected in the sample. The numeric value represents the ample quantitation/detection limit.
- UJ: This analyte was not detected in the sample. The actual quantitation/detection limit may be higher than reported.
- R: The result for this analyte is unreliable. Additional data is needed to confirm or disprove the presence of this analyte in the sample.
- J: The positive result reported for this analyte is a quantitative estimate.
- J+: The positive result reported for this analyte is a quantitative estimate but may be biased high.
- J-: The positive result reported for this analyte is a quantitative estimate but may be biased low.
- B: This analyte was not detected substantially above the level of the associated method blank or field blank.

<sup>\*</sup> indicates non-validated data

Table 2 - Sub-Parcel B22-2 Summary of Inorganics Detected in Soil

	11 1									
Parameter	Units	PAL	B21-024-SB-5*	B21-032-SB-1	B21-032-SB-5	B21-033-SB-2.5*	B21-033-SB-5*	B21-034-SB-3*	B21-034-SB-4*	B21-035-SB-1
			7/23/2018	7/25/2018	7/25/2018	9/6/2018	9/6/2018	9/6/2018	9/6/2018	7/25/2018
Metals										
Aluminum	mg/kg	1,100,000	12,000	34,400	15,700	12,000	8,200	8,180	6,560	40,800
Antimony	mg/kg	470	2.4 U	2.7 UJ	2.8 UJ	4.3	2.6	2.2 J	2.1 J	2.5 UJ
Arsenic	mg/kg	3	11.7	2.9	6.4	9.1	11.3	7.9	7.2	2.6
Barium	mg/kg	220,000	225	366 J	133 J	127	75.3	63.4	90.5	382 J
Beryllium	mg/kg	2,300	1.2	6	1.4	0.83 U	0.83 U	0.83 U	0.81 U	6.7
Cadmium	mg/kg	980	0.79 J	1.3 U	1.4 U	0.85 J	1.2 J	0.91 J	1.2 J	1.3 U
Chromium	mg/kg	120,000	1,270	213	468	1,070	976	980	675	158
Chromium VI	mg/kg	6.3	1 U	1.1 R	1.2 R	1.1 U	1.1 U	1.1 U	1.1 U	1.1 R
Cobalt	mg/kg	350	4 J	2.2 J	3.2 J	6.8	6.3	4.9	6.8	4.2 U
Copper	mg/kg	47,000	54.7	55 J	51 J	28.4	68.2	28.2	45.8	12.5 J
Iron	mg/kg	820,000	166,000	42,300 J	109,000 J	133,000	124,000	172,000	110,000	24,300 J
Lead	mg/kg	800	164	58.5 J	65.3 J	120	123	58.7	97.4	11.8 J
Manganese	mg/kg	26,000	41,100	7,490 J	14,800 J	30,200	25,200	34,200	21,300	5,300 J
Mercury	mg/kg	350	0.017 J	0.068 J	0.036 J	0.052 J	1.8	0.022 J	0.0063 J	0.11 U
Nickel	mg/kg	22,000	22.5	13.5 J	15.3 J	13.2	26	14.5	21	3.4 J
Selenium	mg/kg	5,800	3.2 U	3.5 UJ	3.8 UJ	6.5	4	5.4	3 J	3.4 UJ
Silver	mg/kg	5,800	1.5 J	2.7 U	2.8 U	96.4	74.4	91.2	66.3	2.5 U
Thallium	mg/kg	12	64.5	5.9 J	12.6	8.3 U	8.3 U	8.3 U	8.1 U	5 J
Vanadium	mg/kg	5,800	4,550	449	894	3,540	2,280	3,980	2,250	271
Zinc	mg/kg	350,000	586	132 J	271 J	234	423	285	402	37 J
Other										
Cyanide	mg/kg	150	0.61 J	1.3 J-	2.4 J-	0.28 J	0.76 J	0.4 J	1.1	2.3 J-

# Values in red indicate an exceedance of the Project Action Limit (PAL)

N/A indicates that the parameter was not analyzed for this sample

- U: This analyte was not detected in the sample. The numeric value represents the ample quantitation/detection limit.
- UJ: This analyte was not detected in the sample. The actual quantitation/detection limit may be higher than reported.
- R: The result for this analyte is unreliable. Additional data is needed to confirm or disprove the presence of this analyte in the sample.
- J: The positive result reported for this analyte is a quantitative estimate.
- J+: The positive result reported for this analyte is a quantitative estimate but may be biased high.
- J-: The positive result reported for this analyte is a quantitative estimate but may be biased low.
- B: This analyte was not detected substantially above the level of the associated method blank or field blank.

<sup>\*</sup> indicates non-validated data

Table 2 - Sub-Parcel B22-2 Summary of Inorganics Detected in Soil

	11 1	ı	D21 025 GD 5	D21 010 GD 14	D21 010 GD 51	D21 010 GD 10	D21 050 GD 24	D21 050 GD 04	D01 050 0D 0±	D21 051 0D 14
Parameter	Units	PAL	B21-035-SB-5	B21-049-SB-1*	B21-049-SB-5*	B21-049-SB-10	B21-050-SB-2*	B21-050-SB-8*	B21-053-SB-2*	B21-054-SB-1*
			7/25/2018	7/24/2018	7/24/2018	7/24/2018	7/24/2018	7/24/2018	9/6/2018	7/24/2018
Metals										
Aluminum	mg/kg	1,100,000	41,700	8,790	5,630	N/A	18,400	14,400	15,800	24,700
Antimony	mg/kg	470	2.7 UJ	2.5 U	2.8 U	N/A	2.6 U	2.8 U	2.5 U	2.9 U
Arsenic	mg/kg	3	2.2 U	12.3	7.9	5.1	6	7.4	5.3	11.3
Barium	mg/kg	220,000	401 J	116	107	N/A	200	57.3	154	345
Beryllium	mg/kg	2,300	7.3	0.77 J	0.3 J	N/A	1.9	0.66 J	1.5	2.7
Cadmium	mg/kg	980	1.3 U	1.2 U	1.4 U	N/A	0.32 J	1.4 U	1.1 J	1.5 U
Chromium	mg/kg	120,000	105	1,990	411	N/A	357	34.4	835	523
Chromium VI	mg/kg	6.3	1.2 R	1 U	1.2 U	N/A	1.1 U	0.82 J	1 U	1.2 U
Cobalt	mg/kg	350	4.5 U	4.1 U	19.7	N/A	4.5	4.8	9.8	25.5
Copper	mg/kg	47,000	3.1 J	36.3	111	N/A	56.1	12.6	46.9	69.6
Iron	mg/kg	820,000	13,100 J	133,000	59,100	N/A	54,300	22,000	123,000	154,000
Lead	mg/kg	800	2.6 J	51.4	112	N/A	188	25.5	58.6	133
Manganese	mg/kg	26,000	3,140 J	45,100	5,050	N/A	15,600	194	21,200	19,600
Mercury	mg/kg	350	0.11 U	0.022 J	0.16	N/A	0.044 J	0.024 J	0.098 U	0.11 J
Nickel	mg/kg	22,000	1.5 J	16.2	121	N/A	14.8	9.1 J	25.7	49.2
Selenium	mg/kg	5,800	3.6 UJ	3.3 U	3.8 U	N/A	3.4 U	3.7 U	3.5	3.9 U
Silver	mg/kg	5,800	2.7 U	1.5 J	2.8 U	N/A	2.6 U	2.8 U	22.9	2.9 U
Thallium	mg/kg	12	9 U	55.9	12.8	9.8 U	18.4	9.3 U	8.3 U	25.8
Vanadium	mg/kg	5,800	90.1	4,030	859	N/A	1,280	107	656	1,740
Zinc	mg/kg	350,000	1.2 J	152	411	N/A	1,190	43.5	216	174
Other										
Cyanide	mg/kg	150	1.1 J-	1.5	1.9	N/A	0.82 J	0.19 J	0.92 J	0.62 J

# Values in red indicate an exceedance of the Project Action Limit (PAL)

N/A indicates that the parameter was not analyzed for this sample

- U: This analyte was not detected in the sample. The numeric value represents the ample quantitation/detection limit.
- UJ: This analyte was not detected in the sample. The actual quantitation/detection limit may be higher than reported.
- R: The result for this analyte is unreliable. Additional data is needed to confirm or disprove the presence of this analyte in the sample.
- J: The positive result reported for this analyte is a quantitative estimate.
- J+: The positive result reported for this analyte is a quantitative estimate but may be biased high.
- J-: The positive result reported for this analyte is a quantitative estimate but may be biased low.
- B: This analyte was not detected substantially above the level of the associated method blank or field blank.

<sup>\*</sup> indicates non-validated data

Table 2 - Sub-Parcel B22-2 Summary of Inorganics Detected in Soil

			B21-054-SB-5*	B21-059-SB-1*	B21-060-SB-1	B21-060-SB-4	B21-063-SB-1	B21-063-SB-5	B21-064-SB-2.5	B21-064-SB-5	B21-073-SB-1
Parameter	Units	PAL	7/24/2018	9/6/2018	7/25/2018	7/25/2018	9/7/2018	9/7/2018	9/5/2018	9/5/2018	7/25/2018
Metals	Ш		,,_,,_,	37.07.20.20	,,,,,,,,,,,,,,,,,,,,,,,,,,,,,,,,,,,,,,,	,,,	27112333	2717233	3,0,233	3,0,000	,,,
Aluminum	mg/kg	1,100,000	22,300	36,400	7,610	14,200	38,000	465	19,200	12,700	9,790
Antimony	mg/kg	470	2.7 U	2.5 U	2.5 UJ	2.6 UJ	2.5 UJ	2.4 UJ	2.6 UJ	2.5 UJ	2.5 UJ
Arsenic	mg/kg	3	10.4	2.1 U	5.8	8.1	4.3	2 U	9.9	10.3	10.1
Barium	mg/kg	220,000	245	331	79.9 J	136 J	445	3.7 J	232 J	137 J	73.6 J
Beryllium	mg/kg	2,300	1.6	6.4	0.71 J	0.72 J	5.7	0.81 U	1.1	0.85 U	0.84 J
Cadmium	mg/kg	980	1.3 U	0.43 J	1.2 U	1.3 U	1.2 J	1.2 U	1.2 J	1.8	1.3 U
Chromium	mg/kg	120,000	1,630	179	734	1,120	106	3.9	698	850	1,260
Chromium VI	mg/kg	6.3	1.1 U	1.1 U	1 R	1.1 R	1.1 U	1 U	1.1 U	1.1 U	1.1 R
Cobalt	mg/kg	350	4.4 U	3.7 J	12.3	2.3 J	4.8	4 U	17	14.8	23.3
Copper	mg/kg	47,000	33.6	8	50.4 J	43.9 J	34.8	4 U	65.9	338	82.5 J
Iron	mg/kg	820,000	114,000	34,800	86,400 J	101,000 J	37,300	1,080	80,500	130,000	142,000 J
Lead	mg/kg	800	76.7	18	28.3 J	41.5 J	60	2 U	88.8	262	77.7 J
Manganese	mg/kg	26,000	53,900	6,000	46,900 J	49,300 J	3,850	26.9	29,700	24,500	35,800 J
Mercury	mg/kg	350	0.1 U	0.11 U	0.013 J-	0.11 UJ	0.013 J	0.097 U	0.059 J	0.11	0.063 J
Nickel	mg/kg	22,000	10.3	4.1 J	12.2 J	10.2 J	19.2	2.1 J	15.9	32.2	66.6 J
Selenium	mg/kg	5,800	3.5 U	4.4	3.3 UJ	3.4 UJ	5.1	3.2 U	4.5	3.4 U	3.4 UJ
Silver	mg/kg	5,800	4.3	12	2.8	3.6	13.9	0.49 J	55.6	47.2	2.5 U
Thallium	mg/kg	12	14.1	8.5 U	55.2	24.7	8.5 U	8.1 U	8.7 UJ	8.5 UJ	74.4
Vanadium	mg/kg	5,800	1,530	110	2,390	1,360	184	6.6	1,290	1,100	3,010
Zinc	mg/kg	350,000	145	17.7	90.4 J	184 J	228	6.4	234	1,010	156 J
Other											
Cyanide	mg/kg	150	0.19 J	6.6	16.8 J-	1.8 J-	1.2	0.95 U	1.1 J-	1 J-	3.4 J-

#### Values in red indicate an exceedance of the Project Action Limit (PAL)

N/A indicates that the parameter was not analyzed for this sample

- U: This analyte was not detected in the sample. The numeric value represents the ample quantitation/detection limit.
- UJ: This analyte was not detected in the sample. The actual quantitation/detection limit may be higher than reported.
- R: The result for this analyte is unreliable. Additional data is needed to confirm or disprove the presence of this analyte in the sample.
- J: The positive result reported for this analyte is a quantitative estimate.
- J+: The positive result reported for this analyte is a quantitative estimate but may be biased high.
- J-: The positive result reported for this analyte is a quantitative estimate but may be biased low.
- B: This analyte was not detected substantially above the level of the associated method blank or field blank.

<sup>\*</sup> indicates non-validated data

Table 2 - Sub-Parcel B22-2 Summary of Inorganics Detected in Soil

Parameter	Units	PAL	B21-073-SB-5	B21-073-SB-10*	B21-074-SB-1	B21-074-SB-9	B22-023-SB-1*	B22-023-SB-9*	B22-023-SB-10*	B22-024-SB-1*
Farameter	Units	FAL	7/25/2018	7/25/2018	7/25/2018	7/25/2018	5/23/2016	5/23/2016	5/23/2016	5/23/2016
Metals										
Aluminum	mg/kg	1,100,000	13,700	N/A	10,100	11,000	16,800	8,220	N/A	18,600
Antimony	mg/kg	470	2.5 UJ	N/A	2.5 UJ	2.8 UJ	2.6 U	2.4 U	N/A	2.5 U
Arsenic	mg/kg	3	10.5	6.9	10.8	7.9	21.4	10.5	2.1 U	5.9
Barium	mg/kg	220,000	111 J	N/A	84.8 J	87.3 J	315	47.4	N/A	427
Beryllium	mg/kg	2,300	0.95	N/A	0.65 J	0.76 J	1.1	0.82 U	N/A	1.9
Cadmium	mg/kg	980	1.3 U	N/A	1.3 U	1.4 U	0.86 B	1.9 B	N/A	1.2 B
Chromium	mg/kg	120,000	897	N/A	795	907	915	857	N/A	517
Chromium VI	mg/kg	6.3	1.1 R	N/A	1.1 R	1.2 R	0.38 B	1 B	N/A	0.62 B
Cobalt	mg/kg	350	4.6	N/A	3.8 J	1.5 J	15	15.9	N/A	6.2
Copper	mg/kg	47,000	1,540 J	N/A	66.8 J	59.1 J	183	170	N/A	105
Iron	mg/kg	820,000	146,000 J	N/A	164,000 J	142,000 J	109,000	133,000	N/A	50,200
Lead	mg/kg	800	358 J	N/A	89.3 J	94.3 J	336	86.9	N/A	237
Manganese	mg/kg	26,000	18,200 J	N/A	29,400 J	29,000 J	17,400	13,200	N/A	14,000
Mercury	mg/kg	350	0.11	N/A	6.6	0.055 J	0.08 J	0.025 J	N/A	0.0079 J
Nickel	mg/kg	22,000	48.1 J	N/A	19.3 J	53.6 J	33.3	43.5	N/A	21.6
Selenium	mg/kg	5,800	3.3 UJ	N/A	3.4 UJ	3.7 UJ	3.4 U	3.3 U	N/A	3.4 U
Silver	mg/kg	5,800	0.96 J	N/A	1 J	0.45 J	2.6 U	2.4 U	N/A	2.5 U
Thallium	mg/kg	12	28.3	24	30.3	38.6	8.6 U	8.2 U	N/A	8.4 U
Vanadium	mg/kg	5,800	1,740	N/A	2,210	2,730	3,370	4,100	N/A	2,050
Zinc	mg/kg	350,000	348 J	N/A	313 J	221 J	275	1,040	N/A	353
Other										
Cyanide	mg/kg	150	1.5 J-	N/A	4 J-	2.6 J-	0.85	0.14 B	N/A	0.68

# Values in red indicate an exceedance of the Project Action Limit (PAL)

 $\ensuremath{N/A}$  indicates that the parameter was not analyzed for this sample

- U: This analyte was not detected in the sample. The numeric value represents the ample quantitation/detection limit.
- UJ: This analyte was not detected in the sample. The actual quantitation/detection limit may be higher than reported.
- R: The result for this analyte is unreliable. Additional data is needed to confirm or disprove the presence of this analyte in the sample.
- J: The positive result reported for this analyte is a quantitative estimate.
- J+: The positive result reported for this analyte is a quantitative estimate but may be biased high.
- J-: The positive result reported for this analyte is a quantitative estimate but may be biased low.
- B: This analyte was not detected substantially above the level of the associated method blank or field blank.

<sup>\*</sup> indicates non-validated data

Table 2 - Sub-Parcel B22-2 Summary of Inorganics Detected in Soil

Parameter	1		1		T	T	T				
	Parameter	Units	PAI	B22-024-SB-4*	B22-025-SB-4*	B22-026-SB-1*	B22-026-SB-9*	B22-027-SB-1*	B22-027-SB-5*	B22-028-SB-1*	B22-029-SB-1*
Aluminum         mg/kg         1,100,000         18,100         27,600         17,400         4,410         24,800         43,700         26,000         40           Antimony         mg/kg         470         2.8 U         2.6 U         2.9 U         2.8 U         2.6 U         2.7 U         2.8 U         2           Arsenic         mg/kg         3         15.2         3.8         16.3         11.7         2.8         2.2 J         3         3         3           Barium         mg/kg         220,000         296         271         581         102         214         320         363         2           Cadmium         mg/kg         2,300         1.5         4.2         1         0.38 J         4.3         7         2.1         0           Cadmium         mg/kg         980         0.96 B         0.95 B         4.8         3.5         0.3 B         0.29 B         3.1         0.           Chromium         mg/kg         980         0.96 B         0.95 B         4.8         3.5         0.3 B         0.29 B         3.1         0.           Chromium WI         mg/kg         6.3         0.75 B         0.43 B         29.5         0.36 B <td>1 drumeter</td> <td>Omts</td> <td>TAL</td> <td>5/23/2016</td> <td>5/23/2016</td> <td>5/23/2016</td> <td>5/23/2016</td> <td>5/24/2016</td> <td>5/24/2016</td> <td>5/24/2016</td> <td>5/24/2016</td>	1 drumeter	Omts	TAL	5/23/2016	5/23/2016	5/23/2016	5/23/2016	5/24/2016	5/24/2016	5/24/2016	5/24/2016
Antimony         mg/kg         470         2.8 U         2.6 U         2.9 U         2.8 U         2.6 U         2.7 U         2.8 U         2           Arsenic         mg/kg         3         15.2         3.8         16.3         11.7         2.8         2.2 J         3         3           Barium         mg/kg         220,000         296         271         581         102         214         320         363         2           Beryllium         mg/kg         2300         1.5         4.2         1         0.38 J         4.3         7         2.1         0.0           Cadmium         mg/kg         980         0.96 B         0.95 B         4.8         3.5         0.3 B         0.29 B         3.1         0.0           Chromium         mg/kg         980         0.96 B         0.95 B         4.8         3.5         0.3 B         0.29 B         3.1         0.0           Chromium Mg/kg         120,000         414         283         225         88.2         24         13.1         63.6         1           Chromium VI         mg/kg         6.3         0.75 B         0.43 B         29.5         0.36 B         0.33 B         0.3 B	Metals										
Arsenic         mg/kg         3         15.2         3.8         16.3         11.7         2.8         2.2 J         3           Barium         mg/kg         220,000         296         271         581         102         214         320         363         2           Beryllium         mg/kg         2300         1.5         4.2         1         0.38 J         4.3         7         2.1         9           Cadmium         mg/kg         980         0.96 B         0.95 B         4.8         3.5         0.3 B         0.29 B         3.1         0.           Chromium         mg/kg         120,000         414         283         225         88.2         24         13.1         63.6         1           Chromium VI         mg/kg         6.3         0.75 B         0.43 B         29.5         0.36 B         0.33 B         0.39 B         0.69 B         0.           Cobalt         mg/kg         350         14.6         9.4         25         11.1         1.1 J         4.5 U         4.6 J         0.           Copper         mg/kg         820,000         146,000         53,200         122,000         57,400         39,900         4,290	Aluminum	mg/kg	1,100,000	18,100	27,600	17,400	4,410	24,800	43,700	26,000	40,600
Barium   mg/kg   220,000   296   271   581   102   214   320   363   284   285   284   285   284   285   2	Antimony	mg/kg	470	2.8 U	2.6 U	2.9 U	2.8 U	2.6 U	2.7 U	2.8 U	2.5 U
Beryllium         mg/kg         2,300         1.5         4.2         1         0.38 J         4.3         7         2.1         6           Cadmium         mg/kg         980         0.96 B         0.95 B         4.8         3.5         0.3 B         0.29 B         3.1         0.           Chromium         mg/kg         120,000         414         283         225         88.2         24         13.1         63.6         1           Chromium VI         mg/kg         6.3         0.75 B         0.43 B         29.5         0.36 B         0.33 B         0.69 B         0.           Cobalt         mg/kg         350         14.6         9.4         25         11.1         1.1 J         4.5 U         4.6 J         0.           Copper         mg/kg         47,000         229         37.9         366         315         11.8         2.6 J         149         1           Iron         mg/kg         820,000         146,000         53,200         122,000         57,400         39,900         4,290         22,400         2           Lead         mg/kg         800         186         85.2         6,870         522         4.2         2.3 U	Arsenic	mg/kg	3	15.2	3.8	16.3	11.7	2.8	2.2 J	3	2.4
Cadmium         mg/kg         980         0.96 B         0.95 B         4.8         3.5         0.3 B         0.29 B         3.1         0.           Chromium         mg/kg         120,000         414         283         225         88.2         24         13.1         63.6         1           Chromium VI         mg/kg         6.3         0.75 B         0.43 B         29.5         0.36 B         0.33 B         0.3 B         0.69 B         0.           Cobalt         mg/kg         350         14.6         9.4         25         11.1         1.1 J         4.5 U         4.6 J         0.           Copper         mg/kg         47,000         229         37.9         366         315         11.8         2.6 J         149         1           Iron         mg/kg         820,000         146,000         53,200         122,000         57,400         39,900         4,290         22,400         2           Lead         mg/kg         800         186         85.2         6,870         522         4.2         2.3 U         816         2           Marganese         mg/kg         26,000         9,390         8,920         4,980         1,810 <td< td=""><td>Barium</td><td>mg/kg</td><td>220,000</td><td>296</td><td>271</td><td>581</td><td>102</td><td>214</td><td>320</td><td>363</td><td>296</td></td<>	Barium	mg/kg	220,000	296	271	581	102	214	320	363	296
Chromium         mg/kg         120,000         414         283         225         88.2         24         13.1         63.6         1           Chromium VI         mg/kg         6.3         0.75 B         0.43 B         29.5         0.36 B         0.33 B         0.3 B         0.69 B         0.           Cobalt         mg/kg         350         14.6         9.4         25         11.1         1.1 J         4.5 U         4.6 J         0.           Copper         mg/kg         47,000         229         37.9         366         315         11.8         2.6 J         149         1           Iron         mg/kg         820,000         146,000         53,200         122,000         57,400         39,900         4,290         22,400         2           Lead         mg/kg         800         186         85.2         6,870         522         4.2         2.3 U         816         2           Manganese         mg/kg         26,000         9,390         8,920         4,980         1,810         2,860         3,650         1,370         3           Mercury         mg/kg         350         0.1 J         0.06 J         0.079 J         0.012 J	Beryllium	mg/kg	2,300	1.5	4.2	1	0.38 J	4.3	7	2.1	6.4
Chromium VI         mg/kg         6.3         0.75 B         0.43 B         29.5         0.36 B         0.33 B         0.3 B         0.69 B         0.           Cobalt         mg/kg         350         14.6         9.4         25         11.1         1.1 J         4.5 U         4.6 J         0.           Copper         mg/kg         47,000         229         37.9         366         315         11.8         2.6 J         149         1           Iron         mg/kg         820,000         146,000         53,200         122,000         57,400         39,900         4,290         22,400         2           Lead         mg/kg         800         186         85.2         6,870         522         4.2         2.3 U         816         2           Manganese         mg/kg         26,000         9,390         8,920         4,980         1,810         2,860         3,650         1,370         3           Mercury         mg/kg         350         0.1 J         0.06 J         0.079 J         0.012 J         0.0038 J         0.1 U         0.11 U         0.11 U         0.11 U         0         149         0         1         0         1         0.079 J	Cadmium	mg/kg	980	0.96 B	0.95 B	4.8	3.5	0.3 B	0.29 B	3.1	0.25 B
Cobalt         mg/kg         350         14.6         9.4         25         11.1         1.1 J         4.5 U         4.6 J         0.           Copper         mg/kg         47,000         229         37.9         366         315         11.8         2.6 J         149         1           Iron         mg/kg         820,000         146,000         53,200         122,000         57,400         39,900         4,290         22,400         2           Lead         mg/kg         800         186         85.2         6,870         522         4.2         2.3 U         816         2           Manganese         mg/kg         26,000         9,390         8,920         4,980         1,810         2,860         3,650         1,370         3           Mercury         mg/kg         350         0.1 J         0.06 J         0.079 J         0.012 J         0.0038 J         0.1 U         0.11 U         0.11 U         0.11 U         0           Nickel         mg/kg         22,000         39.8         15.2         92.8         38.3         10.9         9 U         26.2         8           Selenium         mg/kg         5,800         3.7 U         3.5 U	Chromium	mg/kg	120,000	414	283	225	88.2	24	13.1	63.6	12.9
Copper         mg/kg         47,000         229         37.9         366         315         11.8         2.6 J         149         1           Iron         mg/kg         820,000         146,000         53,200         122,000         57,400         39,900         4,290         22,400         2           Lead         mg/kg         800         186         85.2         6,870         522         4.2         2.3 U         816         2           Manganese         mg/kg         26,000         9,390         8,920         4,980         1,810         2,860         3,650         1,370         3           Mercury         mg/kg         350         0.1 J         0.06 J         0.079 J         0.012 J         0.0038 J         0.1 U         0.11 U         0.11 U         0.11 U         0.11 U         0.11 U         0.01 J         0.06 J         0.079 J         0.012 J         0.0038 J         0.1 U         0.11 U         0.11 U         0.11 U         0.01 U         0.11 U         0.11 U         0.01 U         0.01 U         0.01 U         0.0038 J         0.1 U         0.11 U         0.01 U         0.0038 J         0.1 U         0.01 U         0.0038 J         0.1 U         0.0038 J         0.0038 J	Chromium VI	mg/kg	6.3	0.75 B	0.43 B	29.5	0.36 B	0.33 B	0.3 B	0.69 B	0.35 B
Iron         mg/kg         820,000         146,000         53,200         122,000         57,400         39,900         4,290         22,400         2           Lead         mg/kg         800         186         85.2         6,870         522         4.2         2.3 U         816         2           Manganese         mg/kg         26,000         9,390         8,920         4,980         1,810         2,860         3,650         1,370         3           Mercury         mg/kg         350         0.1 J         0.06 J         0.079 J         0.012 J         0.0038 J         0.1 U         0.11 U         0.11 U         0.11 U         0.11 U         0.11 U         0.11 U         0.01 J         0.079 J         0.012 J         0.0038 J         0.1 U         0.11 U         0.11 U         0.01 U         0.11 U         0.11 U         0.01 U         0.00 U	Cobalt	mg/kg	350	14.6	9.4	25	11.1	1.1 J	4.5 U	4.6 J	0.43 J
Iron         mg/kg         820,000         146,000         53,200         122,000         57,400         39,900         4,290         22,400         2           Lead         mg/kg         800         186         85.2         6,870         522         4.2         2.3 U         816         2           Manganese         mg/kg         26,000         9,390         8,920         4,980         1,810         2,860         3,650         1,370         3           Mercury         mg/kg         350         0.1 J         0.06 J         0.079 J         0.012 J         0.0038 J         0.1 U         0.11 U         0.011 U         0.01 U	Copper	mg/kg	47,000	229	37.9	366	315	11.8	2.6 J	149	1.6 J
Manganese         mg/kg         26,000         9,390         8,920         4,980         1,810         2,860         3,650         1,370         3,000           Mercury         mg/kg         350         0.1 J         0.06 J         0.079 J         0.012 J         0.0038 J         0.1 U         0.11 U         0.11 U         0.11 U         0.11 U         0.11 U         0.11 U         0.011 U         0.012 J         0.0038 J         0.1 U         0.11 U         0.11 U         0.11 U         0.01 U         0.11 U         0.01 U         0.11 U         0.01 U		mg/kg	820,000	146,000	53,200	122,000	57,400	39,900	4,290	22,400	2,370
Mercury         mg/kg         350         0.1 J         0.06 J         0.079 J         0.012 J         0.0038 J         0.1 U         0.11 U         0.012 J         0.0038 J         0.1 U         0.11 U         0.11 U         0.012 J         0.0038 J         0.1 U         0.013 U         26.2         8           Selenium         mg/kg         5,800         3.7 U         3.5 U         3.8 U         3.7 U         3.5 U         2.7 J         3.4 J         3           Silver         mg/kg         5,800         2.8 U         2.6 U         2.9 J         1.1 J         2.6 U         2.7 U         2.8 U         2           Thallium         mg/kg         12         9.3 U         8.7 U         9.6 U         9.2 U         8.7 U         9 U         9.2 U         8           Vanadium         mg/kg         5,800         1,850         819         262         112         16.6         13         57.3         1           Zinc<	Lead	mg/kg	800	186	85.2	6,870	522	4.2	2.3 U	816	2.1 U
Nickel         mg/kg         22,000         39.8         15.2         92.8         38.3         10.9         9 U         26.2         8           Selenium         mg/kg         5,800         3.7 U         3.5 U         3.7 U         3.5 U         2.7 J         3.4 J         3           Silver         mg/kg         5,800         2.8 U         2.6 U         2.9 J         1.1 J         2.6 U         2.7 U         2.8 U         2           Thallium         mg/kg         12         9.3 U         8.7 U         9.6 U         9.2 U         8.7 U         9 U         9.2 U         8           Vanadium         mg/kg         5,800         1,850         819         262         112         16.6         13         57.3         1           Zinc         mg/kg         350,000         314         335         3,420         1,300         4.4 B         4 B         5,060         3	Manganese	mg/kg	26,000	9,390	8,920	4,980	1,810	2,860	3,650	1,370	3,720
Selenium         mg/kg         5,800         3.7 U         3.5 U         3.8 U         3.7 U         3.5 U         2.7 J         3.4 J         3           Silver         mg/kg         5,800         2.8 U         2.6 U         2.9 J         1.1 J         2.6 U         2.7 U         2.8 U         2           Thallium         mg/kg         12         9.3 U         8.7 U         9.6 U         9.2 U         8.7 U         9 U         9.2 U         8           Vanadium         mg/kg         5,800         1,850         819         262         112         16.6         13         57.3         1           Zinc         mg/kg         350,000         314         335         3,420         1,300         4.4 B         4 B         5,060         3	Mercury	mg/kg	350	0.1 J	0.06 J	0.079 J	0.012 J	0.0038 J	0.1 U	0.11 U	0.1 U
Silver         mg/kg         5,800         2.8 U         2.6 U         2.9 J         1.1 J         2.6 U         2.7 U         2.8 U         2           Thallium         mg/kg         12         9.3 U         8.7 U         9.6 U         9.2 U         8.7 U         9 U         9.2 U         8           Vanadium         mg/kg         5,800         1,850         819         262         112         16.6         13         57.3         1           Zinc         mg/kg         350,000         314         335         3,420         1,300         4.4 B         4 B         5,060         3	Nickel	mg/kg	22,000	39.8	15.2	92.8	38.3	10.9	9 U	26.2	8.3 U
Thallium         mg/kg         12         9.3 U         8.7 U         9.6 U         9.2 U         8.7 U         9 U         9.2 U         8           Vanadium         mg/kg         5,800         1,850         819         262         112         16.6         13         57.3         1           Zinc         mg/kg         350,000         314         335         3,420         1,300         4.4 B         4 B         5,060         3	Selenium	mg/kg	5,800	3.7 U	3.5 U	3.8 U	3.7 U	3.5 U	2.7 J	3.4 J	3.2 J
Vanadium         mg/kg         5,800         1,850         819         262         112         16.6         13         57.3         1           Zinc         mg/kg         350,000         314         335         3,420         1,300         4.4 B         4 B         5,060         3	Silver	mg/kg	5,800	2.8 U	2.6 U	2.9 J	1.1 J	2.6 U	2.7 U	2.8 U	2.5 U
Zinc mg/kg 350,000 314 335 3,420 1,300 4.4 B 4 B 5,060 3	Thallium	mg/kg	12	9.3 U	8.7 U	9.6 U	9.2 U	8.7 U	9 U	9.2 U	8.3 U
	Vanadium	mg/kg	5,800	1,850	819	262	112	16.6	13	57.3	17.7
Other	Zinc	mg/kg	350,000	314	335	3,420	1,300	4.4 B	4 B	5,060	3.3 B
O MICE	Other										
Cyanide mg/kg 150 0.33 B 3.6 6.4 0.55 B 0.87 B 0.15 B 3 0.	Cyanide	mg/kg	150	0.33 B	3.6	6.4	0.55 B	0.87 B	0.15 B	3	0.75 B

# Values in red indicate an exceedance of the Project Action Limit (PAL)

N/A indicates that the parameter was not analyzed for this sample

- U: This analyte was not detected in the sample. The numeric value represents the ample quantitation/detection limit.
- UJ: This analyte was not detected in the sample. The actual quantitation/detection limit may be higher than reported.
- R: The result for this analyte is unreliable. Additional data is needed to confirm or disprove the presence of this analyte in the sample.
- J: The positive result reported for this analyte is a quantitative estimate.
- J+: The positive result reported for this analyte is a quantitative estimate but may be biased high.
- J-: The positive result reported for this analyte is a quantitative estimate but may be biased low.
- B: This analyte was not detected substantially above the level of the associated method blank or field blank.

<sup>\*</sup> indicates non-validated data

Table 2 - Sub-Parcel B22-2 Summary of Inorganics Detected in Soil

Parameter	Units	PAL	B22-029-SB-6*	B22-030-SB-1*	B22-030-SB-5*	B22-030-SB-10*	B22-031-SB-1*	B22-031-SB-4*	B22-031-SB-10*	B22-032-SB-1*
1 arameter	Cints	TAL	5/24/2016	5/24/2016	5/24/2016	5/24/2016	5/19/2016	5/19/2016	5/19/2016	5/23/2016
Metals										
Aluminum	mg/kg	1,100,000	34,900	17,100	36,800	N/A	11,900	17,200	N/A	10,000
Antimony	mg/kg	470	2.4 U	2.5 U	2.4 U	N/A	3.2 U	2.8 U	N/A	2.3 U
Arsenic	mg/kg	3	3.1	6.7	5.9	2.2 U	11.4	9.8	22.8	8.7
Barium	mg/kg	220,000	272	186	437	N/A	248	248	N/A	197
Beryllium	mg/kg	2,300	5.5	1.5	1.9	N/A	0.37 J	1.5	N/A	0.77 U
Cadmium	mg/kg	980	0.35 B	0.93 B	1 B	N/A	2.1	1.9	N/A	3.3
Chromium	mg/kg	120,000	31.5	219	288	N/A	1,040	542	N/A	1,180
Chromium VI	mg/kg	6.3	0.35 B	0.53 B	0.49 B	N/A	0.51 B	0.5 B	N/A	0.47 B
Cobalt	mg/kg	350	1.6 J	10.1	8.7	N/A	7.8	12.8	N/A	6.1
Copper	mg/kg	47,000	28.8	153	105	N/A	132	125	N/A	71.5
Iron	mg/kg	820,000	21,700	71,100	55,500	N/A	118,000	144,000	N/A	134,000
Lead	mg/kg	800	29.2	235	476	N/A	159	212	N/A	89
Manganese	mg/kg	26,000	3,400	4,370	5,500	N/A	51,900	22,800	N/A	46,600
Mercury	mg/kg	350	0.11 U	0.069 J	0.022 J	N/A	0.032 J	0.08 J	N/A	0.045 J
Nickel	mg/kg	22,000	6.9 J	29.2	34.5	N/A	68.2	51.5	N/A	24.1
Selenium	mg/kg	5,800	2.6 J	2.3 J	3.2 U	N/A	4.3 U	3.7 U	N/A	3.1 U
Silver	mg/kg	5,800	2.4 U	2.5 U	2.4 U	N/A	3.2 U	2.8 U	N/A	2.3 U
Thallium	mg/kg	12	7.9 U	8.3 U	7.9 U	N/A	10.7 U	9.2 U	N/A	7.7 U
Vanadium	mg/kg	5,800	48.1	816	951	N/A	3,090	1,250	N/A	3,820
Zinc	mg/kg	350,000	50.7	432	7,540	N/A	667	712	N/A	522
Other										
Cyanide	mg/kg	150	0.41 B	0.78 B	4.2	N/A	1.9	0.54 B	N/A	1.7
-		•	-							

# Values in red indicate an exceedance of the Project Action Limit (PAL)

N/A indicates that the parameter was not analyzed for this sample

- U: This analyte was not detected in the sample. The numeric value represents the ample quantitation/detection limit.
- UJ: This analyte was not detected in the sample. The actual quantitation/detection limit may be higher than reported.
- R: The result for this analyte is unreliable. Additional data is needed to confirm or disprove the presence of this analyte in the sample.
- J: The positive result reported for this analyte is a quantitative estimate.
- J+: The positive result reported for this analyte is a quantitative estimate but may be biased high.
- J-: The positive result reported for this analyte is a quantitative estimate but may be biased low.
- B: This analyte was not detected substantially above the level of the associated method blank or field blank.

<sup>\*</sup> indicates non-validated data

Table 2 - Sub-Parcel B22-2 Summary of Inorganics Detected in Soil

Parameter	Units	PAL	B22-032-SB-4*	B22-032-SB-10*	B22-033-SB-1*	B22-034-SB-1*	B22-059-SB-1*	B22-059-SB-4*	B22-060-SB-1*	B22-060-SB-4*
Parameter	Units	PAL	5/23/2016	5/23/2016	5/24/2016	5/25/2016	5/23/2016	5/23/2016	5/23/2016	5/23/2016
Metals										
Aluminum	mg/kg	1,100,000	29,900	N/A	11,100	12,700	29,900	31,800	38,300	14,700
Antimony	mg/kg	470	2.6 U	N/A	2.5 U	2.3 U	2.8 U	2.7 U	1.7 J	2.3 U
Arsenic	mg/kg	3	3.8	5.3	4.8	3.7	13.1	18.6	2.1 J	8.7
Barium	mg/kg	220,000	605	N/A	63.3	69.2	722	434	468	281
Beryllium	mg/kg	2,300	2.3	N/A	0.82 U	0.77 U	2.4	2.3	5.3	0.46 J
Cadmium	mg/kg	980	0.57 B	N/A	0.78 B	0.88 B	5.6	7.1	0.31 B	1.1 B
Chromium	mg/kg	120,000	377	N/A	1,160	1,200	168	149	63.2	1,240
Chromium VI	mg/kg	6.3	0.43 B	N/A	12.5	10.8	0.38 B	0.42 B	0.35 B	0.57 B
Cobalt	mg/kg	350	4.2 J	N/A	2.3 J	1.1 J	33.9	34.7	1.8 J	5.9
Copper	mg/kg	47,000	30.7	N/A	55.3	41.3	359	301	14.3	55.1
Iron	mg/kg	820,000	47,300	N/A	243,000	191,000	104,000	84,700	22,400	88,700
Lead	mg/kg	800	22.5	N/A	7.2	36.1	1,230	976	57	245
Manganese	mg/kg	26,000	20,000	N/A	29,400	27,500	11,900	14,200	7,240	43,800
Mercury	mg/kg	350	0.1 U	N/A	0.048 J	0.07 J	0.11 U	0.0082 J	0.11 U	0.085 J
Nickel	mg/kg	22,000	10.7 B	N/A	49.2	28.5	169	130	4.2 B	17.7
Selenium	mg/kg	5,800	2.5 J	N/A	3.3 U	3.1 U	3.7 U	3.7 U	3.5 U	3.1 U
Silver	mg/kg	5,800	2.6 U	N/A	4.7	2.8	2.6 J	2.2 J	2.6 U	2.3 U
Thallium	mg/kg	12	8.8 U	N/A	8.2 U	7.7 U	9.2 U	9.2 U	8.6 U	7.7 U
Vanadium	mg/kg	5,800	1,430	N/A	621	633	160	118	214	2,400
Zinc	mg/kg	350,000	96.9	N/A	149	162	3,400	3,650	217	592
Other										
Cyanide	mg/kg	150	0.58 B	N/A	0.32 B	0.15 B	2.5	2.5	0.72	1.5

# Values in red indicate an exceedance of the Project Action Limit (PAL)

N/A indicates that the parameter was not analyzed for this sample

- U: This analyte was not detected in the sample. The numeric value represents the ample quantitation/detection limit.
- UJ: This analyte was not detected in the sample. The actual quantitation/detection limit may be higher than reported.
- R: The result for this analyte is unreliable. Additional data is needed to confirm or disprove the presence of this analyte in the sample.
- J: The positive result reported for this analyte is a quantitative estimate.
- J+: The positive result reported for this analyte is a quantitative estimate but may be biased high.
- J-: The positive result reported for this analyte is a quantitative estimate but may be biased low.
- B: This analyte was not detected substantially above the level of the associated method blank or field blank.

<sup>\*</sup> indicates non-validated data

Table 2 - Sub-Parcel B22-2 Summary of Inorganics Detected in Soil

	1 1		B22-062-SB-1*	B22-062-SB-4*	B22-067-SB-1*	B22-067-SB-7*	B22-067-SB-10*	B22-069-SB-1*	B22-069-SB-4*	B22-069-SB-10*
Parameter	Units	PAL	5/18/2016	5/18/2016	5/20/2016	5/20/2016	5/20/2016	5/25/2016	5/25/2016	5/25/2016
Metals			2,10,2010	2, 10, 2010	5/20/2010	0,20,2010	5/20/2010	272072010	5/25/2010	5,25,2010
Aluminum	mg/kg	1,100,000	26,700	22,000	23,500	14,800	N/A	28,900	14,600	N/A
Antimony	mg/kg	470	3.3 U	3.4 U	2.9 U	3.1 U	N/A	2.7 U	2.7 U	N/A
Arsenic	mg/kg	3	3.5	4.9	2.4 U	5.2	5	2.3 U	7.5	39.8
Barium	mg/kg	220,000	369	303	315	209	N/A	407	20.8	N/A
Beryllium	mg/kg	2,300	3.9	1.4	3.2	1	N/A	4	0.78 J	N/A
Cadmium	mg/kg	980	2.4	3	0.4 B	0.51 B	N/A	0.35 B	1.4 U	N/A
Chromium	mg/kg	120,000	375	1,090	66.1	107	N/A	25.2	24	N/A
Chromium VI	mg/kg	6.3	0.43 B	0.5 B	0.41 B	0.37 B	N/A	0.39 B	0.9 B	N/A
Cobalt	mg/kg	350	4.9 J	6	11.5	12	N/A	2 J	4.3 J	N/A
Copper	mg/kg	47,000	51.4	60.7	23.9 B	282	N/A	10.2	12.7	N/A
Iron	mg/kg	820,000	59,700	104,000	149,000	24,700	N/A	14,900	26,500	N/A
Lead	mg/kg	800	149	205	11.8	280	N/A	2.3 U	13.8	N/A
Manganese	mg/kg	26,000	14,500	29,400	7,410	1,180	N/A	3,910	92	N/A
Mercury	mg/kg	350	0.11 U	0.11 U	0.1 U	0.04 J	N/A	0.11 U	0.015 J	N/A
Nickel	mg/kg	22,000	17.3	25.2	9.7	18.1	N/A	3.6 B	11.7 B	N/A
Selenium	mg/kg	5,800	4.4 U	4.6 U	3.2 J	2.6 J	N/A	3.5 J	3.7 U	N/A
Silver	mg/kg	5,800	3.3 U	3.4 U	0.71 J	3.1 U	N/A	2.7 U	2.7 U	N/A
Thallium	mg/kg	12	10.9 U	11.5 U	9.7 U	10.2 U	N/A	9 U	9.2 U	N/A
Vanadium	mg/kg	5,800	717	1,730	207	170	N/A	47.2	33.4	N/A
Zinc	mg/kg	350,000	400	408	14.4 B	229	N/A	42.1	31.2	N/A
Other										
Cyanide	mg/kg	150	0.84	0.64 B	0.25 B	0.15 B	N/A	0.095 B	0.13 B	N/A

# Values in red indicate an exceedance of the Project Action Limit (PAL)

N/A indicates that the parameter was not analyzed for this sample

- U: This analyte was not detected in the sample. The numeric value represents the ample quantitation/detection limit.
- UJ: This analyte was not detected in the sample. The actual quantitation/detection limit may be higher than reported.
- R: The result for this analyte is unreliable. Additional data is needed to confirm or disprove the presence of this analyte in the sample.
- J: The positive result reported for this analyte is a quantitative estimate.
- J+: The positive result reported for this analyte is a quantitative estimate but may be biased high.
- J-: The positive result reported for this analyte is a quantitative estimate but may be biased low.
- B: This analyte was not detected substantially above the level of the associated method blank or field blank.

<sup>\*</sup> indicates non-validated data

Table 2 - Sub-Parcel B22-2 Summary of Inorganics Detected in Soil

Parameter	Units	PAL	B22-071-SB-1*	B22-071-SB-4*	B22-097-SB-1*	B22-097-SB-9*	B22-099-SB-1*	B22-099-SB-7*	B22-099-SB-9.5*	B22-100-SB-1*
rarameter	Units	TAL	5/18/2016	5/18/2016	5/24/2016	5/24/2016	5/19/2016	5/19/2016	5/19/2016	5/18/2016
Metals										
Aluminum	mg/kg	1,100,000	32,700	11,400	15,700	8,660	15,700	12,700	N/A	13,100
Antimony	mg/kg	470	3.2 U	3.1 U	2.3 U	2.7 U	3.1 U	2.9 U	N/A	2.9 U
Arsenic	mg/kg	3	4.8	6.6	8.1	20.9	16.7	5.5	16	9.1
Barium	mg/kg	220,000	251	223	255	720	294	92.5	N/A	152
Beryllium	mg/kg	2,300	4.9	0.55 J	1	0.63 J	1.5	0.42 J	N/A	0.92 J
Cadmium	mg/kg	980	2.5	8.9	0.83 B	4.9	2.9	2.4	N/A	2
Chromium	mg/kg	120,000	536	1,460	1,010	218	634	391	N/A	887
Chromium VI	mg/kg	6.3	0.5 B	0.45 B	0.56 B	0.48 B	0.65 B	0.56 B	N/A	0.45 B
Cobalt	mg/kg	350	3.4 J	10.2	29.3	17.2	14.9	6.2	N/A	24.4
Copper	mg/kg	47,000	61.5	114	963	769	367	47.4	N/A	158
Iron	mg/kg	820,000	78,400	126,000	86,400	97,200	99,800	45,500	N/A	246,000
Lead	mg/kg	800	128	465	448	1,960	658	153	N/A	147
Manganese	mg/kg	26,000	15,300	40,800	5,790	16,200	8,670	7,480	N/A	22,300
Mercury	mg/kg	350	0.28	0.043 J	0.035 J	0.014 J	0.19	0.035 J	N/A	0.058 J
Nickel	mg/kg	22,000	16.7	48.1	239	66.7	186	21.1	N/A	58.9
Selenium	mg/kg	5,800	4.3 U	4.2 U	3 U	3.6 U	4.1 U	3.8 U	N/A	3.9 U
Silver	mg/kg	5,800	3.2 U	3.1 U	2.3 U	3	3.1 U	2.9 U	N/A	2.9 U
Thallium	mg/kg	12	10.7 U	10.5 U	7.6 U	8.9 U	10.4 U	9.5 U	N/A	9.8 U
Vanadium	mg/kg	5,800	337	3,600	1,690	1,230	1,080	1,230	N/A	725
Zinc	mg/kg	350,000	539	995	1,490	2,400	1,930	505	N/A	582
Other										
Cyanide	mg/kg	150	2.7	0.47 B	0.95	1	0.63 B	0.29 B	N/A	0.55 B

# Values in red indicate an exceedance of the Project Action Limit (PAL)

N/A indicates that the parameter was not analyzed for this sample

- U: This analyte was not detected in the sample. The numeric value represents the ample quantitation/detection limit.
- UJ: This analyte was not detected in the sample. The actual quantitation/detection limit may be higher than reported.
- R: The result for this analyte is unreliable. Additional data is needed to confirm or disprove the presence of this analyte in the sample.
- J: The positive result reported for this analyte is a quantitative estimate.
- J+: The positive result reported for this analyte is a quantitative estimate but may be biased high.
- J-: The positive result reported for this analyte is a quantitative estimate but may be biased low.
- B: This analyte was not detected substantially above the level of the associated method blank or field blank.

<sup>\*</sup> indicates non-validated data

Table 2 - Sub-Parcel B22-2 Summary of Inorganics Detected in Soil

Parameter	Units	PAL	B22-100-SB-6*	B22-100-SB-10	B22-101-SB-1*	B22-101-SB-5*	B22-102-SB-1*	B22-102-SB-5*	B22-106-SB-1*	B22-106-SB-8.5*
Farameter	Units	FAL	5/18/2016	5/18/2016	5/20/2016	5/20/2016	5/20/2016	5/20/2016	5/25/2016	5/25/2016
Metals										
Aluminum	mg/kg	1,100,000	11,800	N/A	17,700	13,500	16,600	15,600	35,600	19,300
Antimony	mg/kg	470	2.7 U	N/A	2.9 U	3.2 U	2.9 U	3.1 U	2.7 U	2.7 U
Arsenic	mg/kg	3	2.8	N/A	7.5	3.6	7.7	4.7	3	4.3
Barium	mg/kg	220,000	119	N/A	277	54	310	59.5	357	82.6
Beryllium	mg/kg	2,300	0.2 J	N/A	1.7	0.43 J	1.6	0.98 J	2.7	0.61 J
Cadmium	mg/kg	980	5.5	N/A	9.6	1.6 U	79.5	0.25 B	1.8 B	1.3 U
Chromium	mg/kg	120,000	1,950	N/A	51.2	21.2	902	28.8	52.4	26.6
Chromium VI	mg/kg	6.3	0.64 B	N/A	0.41 B	0.63 B	0.44 B	0.34 B	0.37 B	0.34 B
Cobalt	mg/kg	350	4.9	N/A	17.5	3 J	21.2	17.3	3.5 J	4.5
Copper	mg/kg	47,000	72.5	N/A	205	20.4	177	373	25.2	15.3
Iron	mg/kg	820,000	118,000	N/A	124,000	12,500	142,000	29,500	13,100	15,300
Lead	mg/kg	800	174	N/A	726	12.4	590	47.4	27.9	13.7
Manganese	mg/kg	26,000	29,100	9,320	3,620	81	13,700	379	5,890	264
Mercury	mg/kg	350	0.1 J	N/A	0.6	0.0067 J	1.1	0.034 J	0.11 U	0.07 J
Nickel	mg/kg	22,000	29.5	N/A	53.5	6.1 J	84	23.6	7.1 J	10.9
Selenium	mg/kg	5,800	3.6 U	N/A	3.5 B	4.3 U	3.9 U	4.2 U	3.6 U	3.6 U
Silver	mg/kg	5,800	2.7 U	N/A	1.2 J	3.2 U	0.84 J	3.1 U	2.7 U	2.7 U
Thallium	mg/kg	12	10.5	N/A	9.8 U	10.6 U	9.7 U	10.5 U	9 U	8.9 U
Vanadium	mg/kg	5,800	4,270	N/A	138	44.9	1,280	53.4	141	39.8
Zinc	mg/kg	350,000	739	N/A	151	20.5	401	64	59.5	44.7
Other										
Cyanide	mg/kg	150	0.74	N/A	0.31 B	0.088 B	2.1	0.16 B	0.63 B	0.35 B

# Values in red indicate an exceedance of the Project Action Limit (PAL)

N/A indicates that the parameter was not analyzed for this sample

- U: This analyte was not detected in the sample. The numeric value represents the ample quantitation/detection limit.
- UJ: This analyte was not detected in the sample. The actual quantitation/detection limit may be higher than reported.
- R: The result for this analyte is unreliable. Additional data is needed to confirm or disprove the presence of this analyte in the sample.
- J: The positive result reported for this analyte is a quantitative estimate.
- J+: The positive result reported for this analyte is a quantitative estimate but may be biased high.
- J-: The positive result reported for this analyte is a quantitative estimate but may be biased low.
- B: This analyte was not detected substantially above the level of the associated method blank or field blank.

<sup>\*</sup> indicates non-validated data

Table 2 - Sub-Parcel B22-2 Summary of Inorganics Detected in Soil

Parameter	Units	PAL	B22-109-SB-1*	B22-109-SB-4.5*	B22-110-SB-1*	B22-110-SB-4*	B22-111-SB-1*	B22-111-SB-8*	B22-112-SB-1*	B22-112-SB-4*
rarameter	Units	FAL	5/20/2016	5/20/2016	5/20/2016	5/20/2016	5/25/2016	5/25/2016	5/20/2016	5/20/2016
Metals										
Aluminum	mg/kg	1,100,000	16,700	17,600	14,700	15,100	23,100	16,900	17,400	8,260
Antimony	mg/kg	470	3.6 U	3.5 U	3.2 U	3.1 U	2.7 U	1.9 J	2.9 U	3 U
Arsenic	mg/kg	3	4.5	3.2	5.2	33.5	5.6	3.2	2.8	4.2
Barium	mg/kg	220,000	146	81.8	209	301	301	41.9	235	78.7
Beryllium	mg/kg	2,300	0.88 J	0.6 J	1.3	0.6 J	1.9	0.6 J	1.5	0.48 J
Cadmium	mg/kg	980	1.5 B	0.21 B	14	10.4	0.52 B	0.29 B	0.66 B	0.56 B
Chromium	mg/kg	120,000	20.3	25.1	588	206	49.2	28.1	798	415
Chromium VI	mg/kg	6.3	0.73 B	0.82 B	0.31 B	0.42 B	0.41 B	0.34 B	0.58 B	1.3 B
Cobalt	mg/kg	350	5.1 J	7.3	6.6	44.1	6.5	7	5.8	9.8
Copper	mg/kg	47,000	86.1	24.2	347	401	22	12.6	87	111
Iron	mg/kg	820,000	15,600	22,800	46,200	206,000	22,400	15,000	163,000	82,900
Lead	mg/kg	800	29.4	22.6	1,270	997	58	26.4	166	78.3
Manganese	mg/kg	26,000	900	198	2,220	6,060	3,110	121	21,800	7,360
Mercury	mg/kg	350	1.8	0.1 J	10.2	0.08 J	0.035 J	0.016 J	0.79	0.07 J
Nickel	mg/kg	22,000	10.5 J	18.3	145	128	12.8	15	66.6	23.5
Selenium	mg/kg	5,800	2.8 B	4.7 U	4.3 U	4.2 U	2.4 B	3.8 U	3.9 U	4 U
Silver	mg/kg	5,800	3.6 U	3.5 U	3.2 U	4.6	2.7 U	2.8 U	1.6 J	3 U
Thallium	mg/kg	12	11.9 U	11.8 U	10.8 U	10.4 U	8.9 U	9.4 U	9.8 U	10.5
Vanadium	mg/kg	5,800	47.4	28.7	71.3	615	130	30.8	1,170	2,840
Zinc	mg/kg	350,000	761	98.6	711	9,230	103	56	258	208
Other										
Cyanide	mg/kg	150	0.5 B	1.1	2.2	0.67 B	0.34 B	0.12 B	0.77	0.51 B

# Values in red indicate an exceedance of the Project Action Limit (PAL)

N/A indicates that the parameter was not analyzed for this sample

- U: This analyte was not detected in the sample. The numeric value represents the ample quantitation/detection limit.
- UJ: This analyte was not detected in the sample. The actual quantitation/detection limit may be higher than reported.
- R: The result for this analyte is unreliable. Additional data is needed to confirm or disprove the presence of this analyte in the sample.
- J: The positive result reported for this analyte is a quantitative estimate.
- J+: The positive result reported for this analyte is a quantitative estimate but may be biased high.
- J-: The positive result reported for this analyte is a quantitative estimate but may be biased low.
- B: This analyte was not detected substantially above the level of the associated method blank or field blank.

<sup>\*</sup> indicates non-validated data

Table 2 - Sub-Parcel B22-2 Summary of Inorganics Detected in Soil

D (	TT .	DAT	B22-112-SB-10*	B22-113-SB-1*	B22-113-SB-4*	B22-114-SB-1*	B22-114-SB-8*	B22-114-SB-10*	B22-115-SB-1	B22-115-SB-8.5
Parameter	Units	PAL	5/20/2016	5/20/2016	5/20/2016	5/19/2016	5/19/2016	5/19/2016	5/19/2016	5/19/2016
Metals										
Aluminum	mg/kg	1,100,000	N/A	13,200	17,400	17,700	15,900	N/A	13,300	15,900
Antimony	mg/kg	470	N/A	3.4 U	3.1 U	2.8 U	3.6 U	N/A	3.4 UJ	3.1 UJ
Arsenic	mg/kg	3	6	2.9 U	6.8	2.2 J	13.3	5.6	8.8	13.3
Barium	mg/kg	220,000	N/A	81.2	261	77.4	172	N/A	95.2 J+	107 J+
Beryllium	mg/kg	2,300	N/A	1.1 U	1	0.94 U	0.94 J	N/A	1.1 U	0.86 J
Cadmium	mg/kg	980	N/A	0.52 B	0.45 B	0.47 B	1.1 B	N/A	0.43 J	0.26 J
Chromium	mg/kg	120,000	N/A	933	227	1,000	178	N/A	1,210	30
Chromium VI	mg/kg	6.3	N/A	8.5	0.58 B	0.39 B	0.51 B	N/A	1.1 B	0.19 B
Cobalt	mg/kg	350	N/A	1.6 J	6.8	2.6 J	10.5	N/A	2.5 J	7.1
Copper	mg/kg	47,000	N/A	32.4	222	51.8	218	N/A	46.2	30.1
Iron	mg/kg	820,000	N/A	168,000	30,200	192,000	60,600	N/A	190,000 J	20,500 J
Lead	mg/kg	800	N/A	40.7	45.9	24.9	100	N/A	16.4	37.2
Manganese	mg/kg	26,000	N/A	24,700	6,340	22,900	4,280	N/A	31,600 J-	740 J-
Mercury	mg/kg	350	N/A	0.0052 J	0.029 J	0.019 J	0.088 J	N/A	0.12 UJ	0.036 J-
Nickel	mg/kg	22,000	N/A	16	27.8	24.7	51.5	N/A	21.5	25.5
Selenium	mg/kg	5,800	N/A	4.6 U	4.1 U	3.8 U	3.1 J	N/A	4.5 U	4.2 U
Silver	mg/kg	5,800	N/A	3.3 J	3.1 U	3.1	3.6 U	N/A	3.2 J	3.1 U
Thallium	mg/kg	12	N/A	11.4 U	10.2 U	9.4 U	11.9 U	N/A	11.2 U	10.4 U
Vanadium	mg/kg	5,800	N/A	613	1,420	523	148	N/A	723	45.6
Zinc	mg/kg	350,000	N/A	206	113	415	346	N/A	183	190
Other										
Cyanide	mg/kg	150	N/A	0.26 B	0.22 B	0.29 B	0.23 B	N/A	0.25 B	0.49 B

# Values in red indicate an exceedance of the Project Action Limit (PAL)

N/A indicates that the parameter was not analyzed for this sample

- U: This analyte was not detected in the sample. The numeric value represents the ample quantitation/detection limit.
- UJ: This analyte was not detected in the sample. The actual quantitation/detection limit may be higher than reported.
- R: The result for this analyte is unreliable. Additional data is needed to confirm or disprove the presence of this analyte in the sample.
- J: The positive result reported for this analyte is a quantitative estimate.
- J+: The positive result reported for this analyte is a quantitative estimate but may be biased high.
- J-: The positive result reported for this analyte is a quantitative estimate but may be biased low.
- B: This analyte was not detected substantially above the level of the associated method blank or field blank.

<sup>\*</sup> indicates non-validated data

Table 2 - Sub-Parcel B22-2 Summary of Inorganics Detected in Soil

	** .	D.1.	B22-116-SB-1*	B22-116-SB-8.5*	B22-117-SB-1*	B22-117-SB-4*	B22-117-SB-10	B22-118-SB-1*	B22-118-SB-9*	B22-118-SB-10*
Parameter	Units	PAL	5/19/2016	5/19/2016	5/18/2016	5/18/2016	5/18/2016	5/18/2016	5/18/2016	5/18/2016
Metals										
Aluminum	mg/kg	1,100,000	8,840	26,700	17,300	10,900	N/A	21,500	14,000	N/A
Antimony	mg/kg	470	3.1 U	3.1 U	3 U	2.9 U	N/A	3.1 U	3.1 U	N/A
Arsenic	mg/kg	3	6.3	3.4	9.9	10.4	8.4	8.4	4.3	4.3
Barium	mg/kg	220,000	66.2	542	377	176	N/A	270	191	N/A
Beryllium	mg/kg	2,300	1 U	2.5	1	0.89 J	N/A	2.6	0.49 J	N/A
Cadmium	mg/kg	980	0.47 B	0.45 B	3.8	3	N/A	1.5 B	1.2 B	N/A
Chromium	mg/kg	120,000	1,010	52.5	552	511	N/A	340	1,810	N/A
Chromium VI	mg/kg	6.3	2.9 B	0.39 B	0.56 B	0.57 B	N/A	0.49 B	0.78 B	N/A
Cobalt	mg/kg	350	2 J	4.2 J	11.2	17	N/A	8.2	5.1 J	N/A
Copper	mg/kg	47,000	37	103	167	157	N/A	131	112	N/A
Iron	mg/kg	820,000	170,000	21,100	94,700	177,000	N/A	101,000	137,000	N/A
Lead	mg/kg	800	31	2,850	372	338	N/A	292	63.6	N/A
Manganese	mg/kg	26,000	27,200	5,130	20,000	19,500	N/A	12,500	41,400	45,400
Mercury	mg/kg	350	0.0071 J	0.12 U	0.26	0.11	N/A	0.16	0.085 J	N/A
Nickel	mg/kg	22,000	20.6	11.4 B	85.3	46.7	N/A	27.7	17.8	N/A
Selenium	mg/kg	5,800	4.1 U	4.2 U	4 U	3.9 U	N/A	4.2 U	4.1 U	N/A
Silver	mg/kg	5,800	2.6 J	3.1 U	3 U	2.9 U	N/A	3.1 U	3.1 U	N/A
Thallium	mg/kg	12	10.3 U	10.4 U	10.1 U	9.8 U	N/A	10.5 U	10.3 U	N/A
Vanadium	mg/kg	5,800	577	95.8	1,240	1,070	N/A	728	1,870	N/A
Zinc	mg/kg	350,000	196	91.8	1,380	1,110	N/A	444	283	N/A
Other										
Cyanide	mg/kg	150	0.27 B	0.3 B	2	4.9	N/A	0.43 B	0.69 B	N/A

#### Values in red indicate an exceedance of the Project Action Limit (PAL)

N/A indicates that the parameter was not analyzed for this sample

- U: This analyte was not detected in the sample. The numeric value represents the ample quantitation/detection limit.
- UJ: This analyte was not detected in the sample. The actual quantitation/detection limit may be higher than reported.
- R: The result for this analyte is unreliable. Additional data is needed to confirm or disprove the presence of this analyte in the sample.
- J: The positive result reported for this analyte is a quantitative estimate.
- J+: The positive result reported for this analyte is a quantitative estimate but may be biased high.
- J-: The positive result reported for this analyte is a quantitative estimate but may be biased low.
- B: This analyte was not detected substantially above the level of the associated method blank or field blank.

<sup>\*</sup> indicates non-validated data

Table 2 - Sub-Parcel B22-2 Summary of Inorganics Detected in Soil

	1		B22-119-SB-1	B22-119-SB-9	B22-119-SB-10*	B22-120-SB-1*	B22-120-SB-8*	B22-121-SB-1*	B22-121-SB-9*	B22-121-SB-10*
Parameter	Units	PAL	5/19/2016	5/19/2016	5/19/2016	5/19/2016			5/19/2016	
35.13			5/19/2016	5/19/2016	5/19/2016	3/19/2016	5/19/2016	5/19/2016	5/19/2016	5/19/2016
Metals										
Aluminum	mg/kg	1,100,000	8,780	17,500	N/A	12,800	15,100	19,100	15,400	N/A
Antimony	mg/kg	470	3.1 UJ	4 UJ	N/A	2.8 U	3.1 U	3.1 U	3.7 U	N/A
Arsenic	mg/kg	3	2.5 J	4.1	6.2	23.9	3.2	11	10.2	20.5
Barium	mg/kg	220,000	81.1 J+	103 J+	N/A	244	90.5	229	175	N/A
Beryllium	mg/kg	2,300	1.1	1.1 J	N/A	0.88 J	0.81 J	1.1	0.98 J	N/A
Cadmium	mg/kg	980	1.1 J	2 U	N/A	2.9	0.19 B	1.6 B	0.61 J	N/A
Chromium	mg/kg	120,000	226	32	N/A	1,020	30.5	920	85.9	N/A
Chromium VI	mg/kg	6.3	0.43 B	1.5 UJ	N/A	0.64 B	0.64 B	0.39 B	1.3 B	N/A
Cobalt	mg/kg	350	3 J	13.4	N/A	20.2	5.9	11.1	10	N/A
Copper	mg/kg	47,000	33.5	16.2	N/A	528	105	128	106	N/A
Iron	mg/kg	820,000	49,700 J	25,600 J	N/A	193,000	21,200	77,500	32,500	N/A
Lead	mg/kg	800	76.5	12	N/A	246	59.4	163	101	N/A
Manganese	mg/kg	26,000	16,100 J-	204 J-	N/A	25,700	559	17,100	1,980	N/A
Mercury	mg/kg	350	0.012 J-	0.023 J-	N/A	0.18	0.09 J	0.086 J	0.11 J	N/A
Nickel	mg/kg	22,000	14.5	25.2	N/A	451	15.8	36.7	29.6	N/A
Selenium	mg/kg	5,800	4.1 U	5.3 U	N/A	3.7 U	4.1 U	4.1 U	4.9 U	N/A
Silver	mg/kg	5,800	3.1 U	4 U	N/A	1.8 J	3.1 U	3.1 U	3.7 U	N/A
Thallium	mg/kg	12	10.2 U	10.6 U	N/A	9.3 U	10.2 U	10.3 U	9.8 U	N/A
Vanadium	mg/kg	5,800	477	38.2	N/A	1,310	52.7	2,890	180	N/A
Zinc	mg/kg	350,000	300	69.6	N/A	1,010	169	449	294	N/A
Other										
Cyanide	mg/kg	150	7.2 J-	0.57 B	N/A	0.42 B	0.35 B	0.8 B	0.38 B	N/A

# Values in red indicate an exceedance of the Project Action Limit (PAL)

N/A indicates that the parameter was not analyzed for this sample

- U: This analyte was not detected in the sample. The numeric value represents the ample quantitation/detection limit.
- UJ: This analyte was not detected in the sample. The actual quantitation/detection limit may be higher than reported.
- R: The result for this analyte is unreliable. Additional data is needed to confirm or disprove the presence of this analyte in the sample.
- J: The positive result reported for this analyte is a quantitative estimate.
- J+: The positive result reported for this analyte is a quantitative estimate but may be biased high.
- J-: The positive result reported for this analyte is a quantitative estimate but may be biased low.
- B: This analyte was not detected substantially above the level of the associated method blank or field blank.

<sup>\*</sup> indicates non-validated data

Table 2 - Sub-Parcel B22-2 Summary of Inorganics Detected in Soil

			D22 125 CD 1*	D22 125 CD 4*	D22 127 CD 10	D22 124 CD 1#	D22 124 CD 6#	D22 124 CD 10#	D22 127 CD 1#	D22 127 CD 7*
Parameter	Units	PAL	B22-125-SB-1*	B22-125-SB-4*	B22-125-SB-10	B22-126-SB-1*	B22-126-SB-6*	B22-126-SB-10*	B22-127-SB-1*	B22-127-SB-7*
			5/18/2016	5/18/2016	5/18/2016	5/18/2016	5/18/2016	5/18/2016	5/18/2016	5/18/2016
Metals										
Aluminum	mg/kg	1,100,000	19,100	17,000	N/A	10,500	17,000	N/A	33,300	11,400
Antimony	mg/kg	470	3 U	3.6 U	N/A	3.2 U	3.6 U	N/A	3.1 U	3.3 U
Arsenic	mg/kg	3	6.2	6.5	6.2	2.7 U	6.8	7.1	3.7	2.9
Barium	mg/kg	220,000	478	218	N/A	274	62.8	N/A	548	55.5
Beryllium	mg/kg	2,300	1.6	2.3	N/A	1.6	0.89 J	N/A	4.9	0.83 J
Cadmium	mg/kg	980	1.2 J	1.1 J	N/A	0.2 B	1.8 U	N/A	1.4 J	1.7 U
Chromium	mg/kg	120,000	205	131	N/A	28	41.9	N/A	157	19.9
Chromium VI	mg/kg	6.3	0.41 B	0.55 B	N/A	0.35 B	0.4 B	N/A	0.39 B	0.35 B
Cobalt	mg/kg	350	5.5	9.9	N/A	1.1 J	6.1	N/A	6.3	9.8
Copper	mg/kg	47,000	105	1,740	N/A	14.5	16.8	N/A	64	13.8
Iron	mg/kg	820,000	70,200	56,700	N/A	25,300	16,200	N/A	59,600	18,800
Lead	mg/kg	800	139	311	N/A	39.1	48.8	N/A	116	11
Manganese	mg/kg	26,000	8,380	6,420	N/A	598	95.2	N/A	12,100	252
Mercury	mg/kg	350	0.11 U	0.16	N/A	0.036 J	0.016 J	N/A	0.0038 J	0.015 J
Nickel	mg/kg	22,000	16.5	31.1	N/A	5 J	13.2	N/A	31.4	18.6
Selenium	mg/kg	5,800	4 U	4.8 U	N/A	3.7 B	4.8 U	N/A	4.2 U	4.4 U
Silver	mg/kg	5,800	3 U	3.6 U	N/A	3.2 U	3.6 U	N/A	3.1 U	3.3 U
Thallium	mg/kg	12	9.9 U	11.9 U	N/A	10.6 U	11.9 U	N/A	10.4 U	11.1 U
Vanadium	mg/kg	5,800	1,240	512	N/A	32.8	53.7	N/A	526	24.7
Zinc	mg/kg	350,000	405	433	N/A	41.6	47.3	N/A	271	53.8
Other										
Cyanide	mg/kg	150	0.21 B	0.8	N/A	0.96	0.18 B	N/A	0.23 B	0.1 B

# Values in red indicate an exceedance of the Project Action Limit (PAL)

N/A indicates that the parameter was not analyzed for this sample

- U: This analyte was not detected in the sample. The numeric value represents the ample quantitation/detection limit.
- UJ: This analyte was not detected in the sample. The actual quantitation/detection limit may be higher than reported.
- R: The result for this analyte is unreliable. Additional data is needed to confirm or disprove the presence of this analyte in the sample.
- J: The positive result reported for this analyte is a quantitative estimate.
- J+: The positive result reported for this analyte is a quantitative estimate but may be biased high.
- J-: The positive result reported for this analyte is a quantitative estimate but may be biased low.
- B: This analyte was not detected substantially above the level of the associated method blank or field blank.

<sup>\*</sup> indicates non-validated data

Table 2 - Sub-Parcel B22-2 Summary of Inorganics Detected in Soil

			B22-144-SB-1*	B22-144-SB-7*	B22-145-SB-1*	B22-145-SB-4*	B22-145-SB-10*	B22-148-SB-1*	B22-148-SB-6*	B22-148-SB-10*
Parameter	Units	PAL	5/20/2016	5/20/2016	5/20/2016	5/20/2016	5/20/2016	5/19/2016	5/19/2016	5/19/2016
Metals			2,20,200	2,20,200	2.20,200	0.23,233	0.20,200	2, 2, 2, 2, 2	2,2,7,2000	0,0,0,0
Aluminum	mg/kg	1,100,000	3,300	25,700	15,300	15,900	N/A	8,910	2,410	N/A
Antimony	mg/kg	470	4.3 U	3.1 U	2.8 U	3 U	N/A	3 U	3.4 U	N/A
Arsenic	mg/kg	3	2.9 U	2.6 U	5.9	4.2	3.3	8.2	40.8	7.5
Barium	mg/kg	220,000	584	86.8	269	291	N/A	152	584	N/A
Beryllium	mg/kg	2,300	1.4 U	1.1	1.6	0.97 J	N/A	0.54 J	1.1 U	N/A
Cadmium	mg/kg	980	2.2 U	0.43 B	2.3 B	2.2 B	N/A	5.1	2.5	N/A
Chromium	mg/kg	120,000	55.5	79.5	329	58.5	N/A	411	2,020	N/A
Chromium VI	mg/kg	6.3	0.45 B	0.72 B	0.53 B	0.62 B	N/A	0.62 B	0.57 B	N/A
Cobalt	mg/kg	350	1.2 J	4.7 J	8.2	10.2	N/A	11.5	41.1	N/A
Copper	mg/kg	47,000	17.6 B	13 B	136	87.4	N/A	134	365	N/A
Iron	mg/kg	820,000	12,500	10,400	99,800	29,000	N/A	90,600	158,000	N/A
Lead	mg/kg	800	114	97.3	900	578	N/A	1,030	282	N/A
Manganese	mg/kg	26,000	759	281	6,480	2,370	N/A	9,980	1,430	N/A
Mercury	mg/kg	350	0.062 J	0.2	0.9	0.044 J	N/A	0.065 J	0.27	N/A
Nickel	mg/kg	22,000	6.3 J	18	55.3	24.8	N/A	95.1	3,320	N/A
Selenium	mg/kg	5,800	5.7 U	4.2 U	3.8 U	4 U	N/A	4 U	4.5 U	N/A
Silver	mg/kg	5,800	4.3 U	3.1 U	1.6 J	3 U	N/A	3 U	2.2 J	N/A
Thallium	mg/kg	12	11.5 U	10.5 U	9.4 U	10 U	N/A	9.9 U	11.3 U	N/A
Vanadium	mg/kg	5,800	31.4	209	162	144	N/A	925	163	N/A
Zinc	mg/kg	350,000	88.3	158	671	1,170	N/A	1,130	1,990	N/A
Other										
Cyanide	mg/kg	150	0.35 B	1.1	0.61 B	0.58 B	N/A	1 B	0.57 B	N/A

# Values in red indicate an exceedance of the Project Action Limit (PAL)

N/A indicates that the parameter was not analyzed for this sample

- U: This analyte was not detected in the sample. The numeric value represents the ample quantitation/detection limit.
- UJ: This analyte was not detected in the sample. The actual quantitation/detection limit may be higher than reported.
- R: The result for this analyte is unreliable. Additional data is needed to confirm or disprove the presence of this analyte in the sample.
- J: The positive result reported for this analyte is a quantitative estimate.
- J+: The positive result reported for this analyte is a quantitative estimate but may be biased high.
- J-: The positive result reported for this analyte is a quantitative estimate but may be biased low.
- B: This analyte was not detected substantially above the level of the associated method blank or field blank.

<sup>\*</sup> indicates non-validated data

Table 2 - Sub-Parcel B22-2 Summary of Inorganics Detected in Soil

	11 1		B22-149-SB-1*	B22-149-SB-8*	B22-152-SB-1*	B22-152-SB-6*	B22-153-SB-1	B22-153-SB-4	B22-156-SB-1*	B22-156-SB-4.5*
Parameter	Units	PAL								
			5/19/2016	5/19/2016	5/19/2016	5/19/2016	5/19/2016	5/19/2016	5/20/2016	5/20/2016
Metals										
Aluminum	mg/kg	1,100,000	10,400	7,360	16,100	11,600	19,000	18,700	16,600	14,400
Antimony	mg/kg	470	2.7 U	3 U	3.1 U	3 U	3.7 UJ	2.8 UJ	2.8 U	3.3 U
Arsenic	mg/kg	3	16.3	24	11.1	13.7	5.1	9.8	2.3 U	5.8
Barium	mg/kg	220,000	190	123	167	183	83.4 J+	317 J+	76	51.3
Beryllium	mg/kg	2,300	0.59 J	0.27 J	0.79 J	1 U	0.97 J	0.4 J	0.94 U	1 J
Cadmium	mg/kg	980	5.2	4.6	2.8	5.4	1.6 J	10.3	1.4 B	1.7 U
Chromium	mg/kg	120,000	657	564	979	1,660	66	1,270	999	19.5
Chromium VI	mg/kg	6.3	0.54 B	0.67 B	0.59 B	0.68 B	1.3 UJ	0.7 B	0.52 B	0.39 B
Cobalt	mg/kg	350	15.2	24.4	22.7	6.3	9.3	8.6	1.3 J	15.5
Copper	mg/kg	47,000	320	341	126	106	45.9	96.1	32	11.9
Iron	mg/kg	820,000	106,000	201,000	137,000	101,000	28,600 J	124,000 J	184,000	20,500
Lead	mg/kg	800	396	449	120	276	866	232	62.2	18.8
Manganese	mg/kg	26,000	11,600	12,600	31,900	37,900	849 J-	27,400 J-	31,400	162
Mercury	mg/kg	350	0.25	0.11 J	0.043 J	0.3	0.099 J-	0.022 J-	0.21	0.043 J
Nickel	mg/kg	22,000	202	126	26.9	30.7	31.1	42.8	13.8	14.1
Selenium	mg/kg	5,800	3.6 U	4 U	4.2 U	4 U	4.9 U	3.8 U	3.8 U	4.5 U
Silver	mg/kg	5,800	2.7 U	1.6 J	3.1 U	3 U	3.7 U	2.8 U	5.9	3.3 U
Thallium	mg/kg	12	9 U	10 U	10.4 U	10 U	9.8 U	9.5 U	9.4 U	11.1 U
Vanadium	mg/kg	5,800	1,380	1,580	1,300	4,520	85.3	3,240	490	33.5
Zinc	mg/kg	350,000	1,410	927	834	1,170	758	658	149	47
Other										
Cyanide	mg/kg	150	1.1 B	0.84 B	0.27 B	1.3	0.36 B	0.81 J-	0.63 B	0.13 B

# Values in red indicate an exceedance of the Project Action Limit (PAL)

N/A indicates that the parameter was not analyzed for this sample

- U: This analyte was not detected in the sample. The numeric value represents the ample quantitation/detection limit.
- UJ: This analyte was not detected in the sample. The actual quantitation/detection limit may be higher than reported.
- R: The result for this analyte is unreliable. Additional data is needed to confirm or disprove the presence of this analyte in the sample.
- J: The positive result reported for this analyte is a quantitative estimate.
- J+: The positive result reported for this analyte is a quantitative estimate but may be biased high.
- J-: The positive result reported for this analyte is a quantitative estimate but may be biased low.
- B: This analyte was not detected substantially above the level of the associated method blank or field blank.

<sup>\*</sup> indicates non-validated data

Table 2 - Sub-Parcel B22-2 Summary of Inorganics Detected in Soil

_	1		B22-157-SB-1*	B22-158-SB-1*	B22-158-SB-8*	B22-158-SB-10*	B22-159-SB-1	B22-167-SB-1*
Parameter	Units	PAL	5/20/2016	5/18/2016	5/18/2016	5/18/2016	5/19/2016	5/18/2016
Metals								
Aluminum	mg/kg	1,100,000	40,400	17,500	9,890	9,030	16,000	29,400
Antimony	mg/kg	470	2.9 U	3.1 U	2.7 U	2.5 U	3 UJ	2.9 U
Arsenic	mg/kg	3	5.1	7.9	9.7	4.9	11.7	3.8
Barium	mg/kg	220,000	406	246	112	110	116 J+	568
Beryllium	mg/kg	2,300	3	2	0.55 J	0.22 J	0.19 J	3.2
Cadmium	mg/kg	980	0.9 B	4.1	6.7	1.5 B	0.68 J	0.28 J
Chromium	mg/kg	120,000	32.2	679	1,200	1,300	2,360	377
Chromium VI	mg/kg	6.3	0.46 B	0.43 B	0.43 B	N/A	0.7 B	0.3 B
Cobalt	mg/kg	350	5	11	10.7	7.1	8.5	3.6 J
Copper	mg/kg	47,000	48.9	92	107	67.8	56.2	20
Iron	mg/kg	820,000	11,600	78,900	123,000	147,000	176,000 J	49,400
Lead	mg/kg	800	97.1	250	520	86.5	23.3	4.1
Manganese	mg/kg	26,000	3,050	17,600	41,100	51,000	59,500 J-	25,600
Mercury	mg/kg	350	0.029 J	0.063 J	0.052 J	N/A	0.0055 J-	0.11 U
Nickel	mg/kg	22,000	11.7	45.6	30.5	19.8	12.5	9.1 J
Selenium	mg/kg	5,800	2.6 B	4.2 U	3.6 U	3.3 U	4 U	3.8 B
Silver	mg/kg	5,800	2.9 U	3.1 U	2.7 U	2.5 U	3 U	2.9 U
Thallium	mg/kg	12	9.6 U	10.4 U	8.9 U	8.2 U	10.1 U	9.7 U
Vanadium	mg/kg	5,800	81.6	1,730	1,690	2,730	2,380	317
Zinc	mg/kg	350,000	206	766	1,280	386	203	6.7
Other								
Cyanide	mg/kg	150	0.69 B	0.64 B	0.49 B	N/A	0.39 B	0.24 B

#### Values in red indicate an exceedance of the Project Action Limit (PAL)

N/A indicates that the parameter was not analyzed for this sample

- U: This analyte was not detected in the sample. The numeric value represents the ample quantitation/detection limit.
- UJ: This analyte was not detected in the sample. The actual quantitation/detection limit may be higher than reported.
- R: The result for this analyte is unreliable. Additional data is needed to confirm or disprove the presence of this analyte in the sample.
- J: The positive result reported for this analyte is a quantitative estimate.
- J+: The positive result reported for this analyte is a quantitative estimate but may be biased high.
- J-: The positive result reported for this analyte is a quantitative estimate but may be biased low.
- B: This analyte was not detected substantially above the level of the associated method blank or field blank.

<sup>\*</sup> indicates non-validated data

Table 2 - Sub-Parcel B22-2 Summary of Inorganics Detected in Soil

	п	1	D00 1 (F 0D 5)	D00 1 (F 0D 10	D00 151 0D 14	D00 151 0D 14	D00 154 0D 14	D00 15 CD 04
Parameter	Units	PAL	B22-167-SB-5*	B22-167-SB-10	B22-174-SB-1*	B22-174-SB-4*	B22-176-SB-1*	B22-176-SB-8*
	0.1111		5/18/2016	5/18/2016	6/3/2016	6/3/2016	6/6/2016	6/6/2016
Metals								
Aluminum	mg/kg	1,100,000	14,500	N/A	19,900	25,700	37,900	33,600
Antimony	mg/kg	470	2.9 U	N/A	2.6 U	2.8 U	2.3 U	5.7
Arsenic	mg/kg	3	2.5 U	12.3	6.5	9.8	4.4	7.2
Barium	mg/kg	220,000	48.3	N/A	227	386	418	918
Beryllium	mg/kg	2,300	0.82 J	N/A	2.8	2.7	5.9	4.6
Cadmium	mg/kg	980	1.5 U	N/A	1.3	1.8	2.1	12.8
Chromium	mg/kg	120,000	18	N/A	565	463	39.2	85.2
Chromium VI	mg/kg	6.3	0.7 B	N/A	0.6 B	0.63 B	0.39 B	0.5 B
Cobalt	mg/kg	350	2.5 J	N/A	4.9	19.9	3.3 J	5.8
Copper	mg/kg	47,000	7.8	N/A	112	174	72.8	905
Iron	mg/kg	820,000	6,980	N/A	102,000	178,000	20,500	46,800
Lead	mg/kg	800	5.6	N/A	300	195	126	687
Manganese	mg/kg	26,000	367	65.2	12,500	11,600	3,310	5,610
Mercury	mg/kg	350	0.0024 J	N/A	0.02 J	0.012 J	0.1 U	0.0038 J
Nickel	mg/kg	22,000	6.7 J	N/A	31.6	58.6	12.1	28.6
Selenium	mg/kg	5,800	3.9 U	N/A	3.5 U	3.8 U	2.3 B	3.4 U
Silver	mg/kg	5,800	2.9 U	N/A	2.6 U	2.8 U	2.3 U	2.5 U
Thallium	mg/kg	12	9.8 U	N/A	8.8 U	9.4 U	7.8 U	8.4 U
Vanadium	mg/kg	5,800	16.5	N/A	346	1,080	110	139
Zinc	mg/kg	350,000	15.9	N/A	1,030	668	121	908
Other								
Cyanide	mg/kg	150	0.22 B	N/A	0.082 J	1	0.27 J	0.34 J

#### Values in red indicate an exceedance of the Project Action Limit (PAL)

N/A indicates that the parameter was not analyzed for this sample

- U: This analyte was not detected in the sample. The numeric value represents the ample quantitation/detection limit.
- UJ: This analyte was not detected in the sample. The actual quantitation/detection limit may be higher than reported.
- R: The result for this analyte is unreliable. Additional data is needed to confirm or disprove the presence of this analyte in the sample.
- J: The positive result reported for this analyte is a quantitative estimate.
- J+: The positive result reported for this analyte is a quantitative estimate but may be biased high.
- J-: The positive result reported for this analyte is a quantitative estimate but may be biased low.
- B: This analyte was not detected substantially above the level of the associated method blank or field blank.

<sup>\*</sup> indicates non-validated data

Table 3 - Sub-Parcel B22-2 Summary of Organics Detected in Groundwater

Parameter	Units	PAL	FM-004-PZS	FM-005-PZS*	FM-006-PZS	FM-007-PZS*	FM-013-PZS	TM09-PZM007*	TM11-PZM007*	TM13-PZM007	TM15-PZM007*	TM15-PZM011*
	Ullits	PAL	6/16/2016	5/25/2016	6/9/2016	5/25/2016	6/9/2016	6/28/2016	6/29/2016	6/27/2016	6/24/2016	6/24/2016
Volatile Organic Compounds		1										
1,1-Dichloroethane	μg/L	2.7	1 U	0.45 J	1 U	1 U	0.75 J	2.5	1	1 U	1 U	1 U
1,1-Dichloroethene	μg/L	7	0.72 J	1 U	1 U	1 U	1 U	1 U	1 U	1 U	1 U	1 U
2-Butanone (MEK)	μg/L	5,600	10 U	10 U	10 U	10 U	10 U	10 U	10 U	10 U	10 U	3 J
4-Methyl-2-pentanone (MIBK)	μg/L	1,200	10 U	10 U	10 U	10 U	10 U	10 U	10 U	10 U	10 U	1.3 J
Acetone	μg/L	14,000	10 U	10 U	10 U	10 U	10 U	3.8 J	10 U	10 U	2.5 J	13.3
Benzene	μg/L	5	1 U	1 U	1 U	1 U	1 U	0.71 B	0.41 J	2.6	2	1.2
Carbon disulfide	μg/L	810	1 U	1 U	1 U	1 U	1 U	1.5	0.99 B	0.48 J	1.2	1.5
Chloroform	μg/L	0.22	1 U	1 U	1 U	0.67 J	0.87 J	1 U	1 U	1 U	1 U	1 U
Cyclohexane	μg/L	13,000	10 U	10 U	10 U	10 U	10 U	10 U	10 U	10 U	0.27 J	0.19 J
Ethylbenzene	μg/L	700	1 U	1 U	1 U	1 U	0.75 J	1 U	1 U	1 U	0.58 J	1 U
Isopropylbenzene	μg/L	450	1 U	1 U	1 U	1 U	1 U	1 U	1 U	1 U	0.18 J	1 U
Tetrachloroethene	μg/L	5	1 U	1 U	1 U	1 U	1 U	1.2	1 U	1 U	1 U	1 U
Toluene	μg/L	1,000	1 U	1 U	1 U	1 U	1.5	0.48 J	0.18 J	1	0.95 J	0.69 J
Trichloroethene	μg/L	5	1 U	1 U	1 U	1 U	1 U	2.1	1 U	1 U	1 U	1 U
Xylenes	μg/L	10,000	3 U	3 U	3 U	3 U	4.6	0.77 J	3 U	3 U	3.9	2.1 J
Semi-Volatile Organic Compounds^		T		T		T						
1,1-Biphenyl	μg/L	0.83	1 U	1 U	1 U	1 U	1 U	1 U	1 U	1 U	3.6	0.35 J
1,4-Dioxane	μg/L	0.46	10.3	0.94	0.091 J	0.1 U	0.85	1.9	2.1	0.1 U	0.1 U	0.17
2,4-Dimethylphenol	μg/L	360	1 U	0.53 J	1 U	1 U	1 U	261	0.55 J	1	2.4	5.1
2-Chlorophenol	μg/L	91	1 U	1 U	1 U	1 U	1 U	1 U	1 U	1 U	1 U	0.41 J
2-Methylnaphthalene	μg/L	36	0.064 J	0.36	0.1 U	0.026 J	0.21	0.71 J	0.18 B	1.5	18.1	1.9
2-Methylphenol	μg/L	930	1 U	1 U	1 U	1 U	1 U	1 U	1 U	1 U	1.7	5.1
3&4-Methylphenol(m&p Cresol)	μg/L	930	2.1 U	2.1 U	2 U	2.1 U	2.1 U	145	2.1 U	1.6 J	4.9	21.5
Acenaphthene	μg/L	530	0.1 J	0.15	0.21	0.026 J	0.1 U	0.68	0.52	0.38	17.1	2.4
Acenaphthylene	μg/L	530	0.1 U	0.1 U	0.1 U	0.1 U	0.1 U	0.099 J	0.16	0.72	5.1	0.17
Acetophenone	μg/L	1,900	1 U	1 U	1 U	1 U	0.43 J	1 U	1 U	1 U	1 U	0.43 J
Anthracene	μg/L	1,800	0.56	0.055 J	0.013 J	0.1 U	0.023 J	0.27	0.12	0.47	1.3	0.38
Benz[a]anthracene	μg/L	0.03	0.11	0.1 U	0.1 U	0.1 U	0.1 U	0.024 J	0.1 U	0.073 J	0.078 J	0.04 J
Benzo[a]pyrene	μg/L	0.2	0.07 J	0.1 U	0.1 U	0.1 U	0.1 U	0.1 U	0.1 U	0.1 U	0.0081 J	0.1 U
Benzo[b]fluoranthene	μg/L	0.25	0.12 J	0.1 U	0.1 U	0.1 U	0.1 U	0.1 U	0.1 U	0.019 J	0.017 J	0.1 U
Benzo[g,h,i]perylene	μg/L		0.032 J	0.1 U	0.1 U	0.1 U	0.1 U	0.1 U	0.1 U	0.1 U	0.1 U	0.1 U
Benzo[k]fluoranthene	μg/L	2.5	0.057 J	0.1 U	0.1 U	0.1 U	0.1 U	0.1 U	0.1 U	0.016 J	0.1 U	0.1 U
bis(2-chloroethoxy)methane	μg/L	59	1 U	1 U	1 U	1 U	1 U	10.2 U	1 U	1 U	0.55 J	1 U
bis(2-Ethylhexyl)phthalate	μg/L	6	0.33 J	1 U	1 U	0.24 J	1 U	1 U	0.29 J	1 U	0.23 J	0.34 J
Caprolactam	μg/L	9,900	2.6 U	2.6 U	2.6 U	2.6 U	2.6 U	25.5 U	2.6 U	1.4 J	2.6 U	2.6 U
Carbazole	μg/L		1 U	0.22 J	1 U	1 U	1 U	0.73 J	1 U	1.6	24.5	3.1
Chrysene	μg/L	25	0.086 J	0.1 U	0.1 U	0.1 U	0.1 U	0.1 U	0.1 U	0.037 J	0.045 J	0.03 J
Di-n-butylphthalate	μg/L	900	1 U	1 U	1 U	1 U	0.12 J	1 U	1 U	1 U	1 U	1 U
Fluoranthene	μg/L	800	0.2	0.1 U	0.064 J	0.039 J	0.1 U	0.23	0.071 J	1.1	1.6	0.36
Fluorene	μg/L	290	0.11	0.26	0.035 J	0.033 J	0.1 U	0.92	0.064 J	1.2	11.9	1.4
Naphthalene	μg/L	0.12	0.2	3	0.03 B	0.059 B	0.23	6.2	4.6	23.3	113	29.5
Pentachlorophenol	μg/L	1	2.6 U	2.6 U	2.6 U	2.6 U	2.6 U	2.6 U	2.6 U	1.1 J	1 J	0.97 J
Phenanthrene	μg/L	<b>7</b> 000	0.32	0.4	0.062 J	0.082 J	0.021 J	1.6	0.16	3.3	12.5	1.9
Phenol	μg/L	5,800	1 U	0.28 J	1 U	0.23 J	0.22 J	4.7	1 U	1 U	0.9 J	38
Pyrene	μg/L	120	0.15	0.1 U	0.048 J	0.028 J	0.1 U	0.14	0.053 J	0.67	1	0.22
PCBs	1			·		·		I '				
Dichlorobiphenyl	μg/L	0.044	N/A	N/A	N/A	N/A	N/A	0.005 U	0.00521 U	0.145	0.005 U	0.005 U
Trichlorobiphenyl	μg/L	0.044	N/A	N/A	N/A	N/A	N/A	0.005 U	0.00521 U	0.542	0.005 U	0.005 U
Tetrachlorobiphenyl	μg/L	0.0004	N/A	N/A	N/A	N/A	N/A	0.01 U	0.0104 U	0.062	0.01 U	0.01 U
In on the state of						37/4	NT/A	0.025 11	0.026 11	0.740	0.005.11	0.005.11
PCBs (total)	μg/L	0.5	N/A	N/A	N/A	N/A	N/A	0.025 U	0.026 U	0.748	0.025 U	0.025 U
PCBs (total) TPH		0.5	N/A	N/A	N/A	N/A	N/A	0.023 0	0.028 U	0.748	0.025 U	0.025 U
		0.5	N/A 3,380 J	N/A 4,480	N/A 410 J	N/A 131	1,020 J	2,580	658	0.748 264 J	1,870	4,180

Values in red indicate an exceedance of the Project Action Limit (PAL)

N/A indicates that the parameter was not analyzed for this sample

 $\ U: This \ analyte \ was \ not \ detected \ in \ the \ sample. \ The \ numeric \ value \ represents \ the \ sample \ quantitation/detection \ limit.$ 

<sup>\*</sup> indicates non-validated data

<sup>^</sup> PAH compounds were analyzed via SIM

J: The positive result reported for this analyte is a quantitative estimate.

B: The analyte was not detected substantially above the level of the associtaed method blank or field blank.

Table 4 - Sub-Parcel B22-2 Summary of Inorganics Detected in Groundwater

			FM-004-PZS	FM-005-PZS*	FM-006-PZS	FM-007-PZS*	FM-013-PZS	TM09-PZM007*	TM11-PZM007*	TM13-PZM007	TM15-PZM007*	TM15-PZM011*
Parameter	Units	PAL	6/16/2016	5/25/2016	6/9/2016	5/25/2016	6/9/2016	6/28/2016	6/29/2016	6/27/2016	6/24/2016	6/24/2016
<b>Total Metals</b>		"										
Aluminum	μg/L	20,000	N/A	N/A	N/A	N/A	N/A	551	101	150	538	549
Arsenic	μg/L	10	N/A	N/A	N/A	N/A	N/A	5.1	5 U	5 U	6.7	12.8
Barium	μg/L	2,000	N/A	N/A	N/A	N/A	N/A	71.8	22	43.8	46	44.2
Chromium	μg/L	100	N/A	N/A	N/A	N/A	N/A	2.2 J	2.3 J	1.1 J	1.1 J	1.5 J
Iron	μg/L	14,000	N/A	N/A	N/A	N/A	N/A	217	93.8	21.1 J	68.9 J	60 J
Manganese	μg/L	430	N/A	N/A	N/A	N/A	N/A	10.1	151	0.98 J	5 U	1.4 J
Nickel	μg/L	390	N/A	N/A	N/A	N/A	N/A	1.8 J	0.79 J	10 U	1.2 J	4.8 J
Selenium	μg/L	50	N/A	N/A	N/A	N/A	N/A	8 U	8 U	8 U	6.4 J	3.5 J
Thallium	μg/L	2	N/A	N/A	N/A	N/A	N/A	10 U	10 U	10 U	9.3 J	10 U
Vanadium	μg/L	86	N/A	N/A	N/A	N/A	N/A	217	1 J	135	806	76.3
Dissolved Metals												
Aluminum, Dissolved	μg/L	20,000	50 U	38.7 J	50 U	59.4	50 U	516	104	154	514	505
Arsenic, Dissolved	μg/L	10	5 U	5 U	5 U	3.7 J	5 U	5 U	5 U	5 U	5.1	6.5
Barium, Dissolved	μg/L	2,000	72	45.8	264	25.8	30.2	70.6	25.3	45	42.7	41.7
Chromium, Dissolved	μg/L	100	5 U	5.9	1.5 J	2.2 J	1.7 J	1.4 J	1.6 J	0.99 J	1.1 J	1.1 J
Cobalt, Dissolved	μg/L	6	5 U	5 U	0.77 J	0.67 J	32.2	5 U	5 U	5 U	5 U	5 U
Copper, Dissolved	μg/L	1,300	5 U	5 U	1.6 J	2.5 J	5 U	5 U	5 U	5 U	5 U	5 U
Iron, Dissolved	μg/L	14,000	3,030	20 J	12,600	31,200	243,000	45.7 J	82.4	70 U	40.4 J	20.1 J
Lead, Dissolved	μg/L	15	5 U	5 U	5 U	5 U	5 U	5 U	4.1 J	5 U	5 U	5 U
Manganese, Dissolved	μg/L	430	2,460	37.7	1,900	503	11,400	1.4 J	170	5 U	5 U	5 U
Nickel, Dissolved	μg/L	390	7 B	2 J	2.7 J	1.3 J	65.2	1.7 J	1.8 B	10 U	1.8 J	4.3 J
Selenium, Dissolved	μg/L	50	8 U	3.3 B	8 U	10.9 B	8 U	8 U	8 U	8 U	8 U	3.7 J
Silver, Dissolved	μg/L	94	6 U	6 U	6 U	6 U	2.6 J	6 U	6 U	6 U	6 U	6 U
Thallium, Dissolved	μg/L	2	10 U	10 U	4.7 J	10 U	10 U	10 U	10 U	10 U	10.6	10 U
Vanadium, Dissolved	μg/L	86	3 J	731	29.3	7.4	5 U	212	1.3 J	131	853	67.1
Zinc, Dissolved	μg/L	6,000	58.3	10 U	3.6 B	1.3 J	8.5 B	0.88 B	1.3 J	1.7 B	10 U	0.92 B
Other												
Cyanide	μg/L	200	8.1 J	33.5	4.9 J+	3.6 J	10 U	45.8	58.3	18	73.6	33.3

Values in red indicate an exceedance of the Project Action Limit (PAL)

<sup>\*</sup> indicates non-validated data

U: This analyte was not detected in the sample. The numeric value represents the sample quantitation/detection limit.

J: The positive result reported for this analyte is a quantitative estimate.

J+: The positive result reported for this analyte is a quantitative estimate but may be biased high.

B: This analyte was not detected substantially above the level of the associated method blank or field blank.

Table 5 - Sub-Parcel B22-2 PORI Lagoon Characterization Summary of Organics Detected in Soil (Soil Borings)

			B22-119-SB-1	B22-119-SB-9	B22-119-SB-10*	B22-119-SB-5*	B22-119-SB-15*	B22-119A-SB-5*	B22-119A-SB-9*	B22-119B-SB-5*	B22-119B-SB-9.5*	B22-119B-SB-15*	B22-119C-SB-5*
Parameter	Units	PAL	5/19/2016	5/19/2016	5/19/2016	5/8/2018	5/8/2018	5/7/2018	5/7/2018	5/7/2018	5/7/2018	5/7/2018	5/7/2018
Volatile Organic Compounds	<u>                                     </u>		<i>5.13.2</i> 010	0.13.2010	0.13.2010	2, 0, 2010	27 07 2010	<i>5.11.</i> <b>2</b> 010	0.7.2010	27772010	27,72010	0,7,2010	0.7.2010
2-Butanone (MEK)	mg/kg	190,000	0.011 U	0.0061 J	N/A	0.0097 U	0.0098 U	0.013	0.0096 U	0.012 U	0.012 U	0.0098 U	0.011 U
Acetone	mg/kg	670,000	0.011 U	0.023 J	N/A	0.0097 U	0.02	0.33	0.072	0.039	0.049	0.23	0.038
Benzene	mg/kg	5.1	0.0056 U	3.9 J	N/A	0.0049 U	0.14	0.0056 U	0.0048 U	0.0059 U	0.0062 U	0.0049 U	0.0056 U
Carbon disulfide	mg/kg	3,500	0.0056 U	0.007 U	N/A	0.0049 U	0.0053	0.0056 U	0.0048 U	0.0059 U	0.0062 U	0.0049 U	0.0056 U
Ethylbenzene	mg/kg	25	0.0056 U	0.096 J	N/A	0.0049 U	0.0049 U	0.0056 U	0.0048 U	0.0059 U	0.0062 U	0.0049 U	0.0056 U
Isopropylbenzene	mg/kg	9,900	0.0056 U	0.018	N/A	0.0049 U	0.0049 U	0.0056 U	0.0048 U	0.0059 U	0.0062 U	0.0049 U	0.0056 U
Methyl Acetate	mg/kg	1,200,000	0.056 U	0.07 U	N/A	0.049 U	0.049 U	0.073	0.023 J	0.0025 J	0.23	0.079	0.012 J
Methyl tert-butyl ether (MTBE)	mg/kg	210	0.0056 U	0.007 U	N/A	0.0049 U	0.0049 U	0.0056 U	0.0048 U	0.0059 U	0.0062 U	0.0049 U	0.0056 U
Styrene	mg/kg	35,000	0.0056 U	0.032 J	N/A	0.0049 U	0.0049 U	0.0056 U	0.0048 U	0.0059 U	0.0062 U	0.0049 U	0.0056 U
Toluene	mg/kg	47,000	0.0056 U	1.4 J	N/A	0.0049 U	0.0062	0.0056 U	0.0048 U	0.0059 U	0.0062 U	0.0016 J	0.0056 U
Xylenes	mg/kg	2,800	0.017 U	0.75 J	N/A	0.015 U	0.0078 J	0.017 U	0.014 U	0.018 U	0.019 U	0.015 U	0.017 U
Semi-Volatile Organic Comounds^		,											
1,1-Biphenyl	mg/kg	200	0.07 U	0.18 J	N/A	N/A	N/A	N/A	N/A	N/A	N/A	N/A	N/A
2,4-Dimethylphenol	mg/kg	16,000	0.07 U	0.96	N/A	N/A	N/A	N/A	N/A	N/A	N/A	N/A	N/A
2-Methylnaphthalene	mg/kg	3,000	0.072 U	1.7	N/A	0.067	0.79	0.15	0.013	0.36	0.013	2.7	0.086
2-Methylphenol	mg/kg	41,000	0.07 U	1.5	N/A	N/A	N/A	N/A	N/A	N/A	N/A	N/A	N/A
3&4-Methylphenol(m&p Cresol)	mg/kg	41,000	0.14 U	1.4 J	N/A	N/A	N/A	N/A	N/A	N/A	N/A	N/A	N/A
Acenaphthene	mg/kg	45,000	0.072 U	0.38 J	N/A	0.012	0.89	0.024	0.0031 J	0.053	0.00095 J	2.1	0.018
Acenaphthylene	mg/kg	45,000	0.011 J	0.72 J	N/A	0.019	0.14	0.035	0.035	0.092	0.0039 J	0.31	0.054
Anthracene	mg/kg	230,000	0.025 J	0.42 J	N/A	0.07	1.3	0.2	0.034	0.78	0.011	3.1	0.13
Benz[a]anthracene	mg/kg	21	0.2	0.35 J	N/A	0.28	2.9	0.86	0.28	8.2	0.14	3.2	0.84
Benzaldehyde	mg/kg	120,000	0.07 R	0.099 R	N/A	N/A	N/A	N/A	N/A	N/A	N/A	N/A	N/A
Benzo[a]pyrene	mg/kg	2.1	0.16	0.26 J	84.9	0.26	2.7	0.84	0.28	6.9	0.17	1.7	0.8
Benzo[b]fluoranthene	mg/kg	21	0.4	0.57 J	N/A	0.55	4.3	1.1	0.43	12.8	0.28	2.6	1.3
Benzo[g,h,i]perylene	mg/kg		0.058 J	0.082 J	N/A	0.087	0.54	0.43	0.14	1.2	0.098	0.63	0.28
Benzo[k]fluoranthene	mg/kg	210	0.33	0.47 J	N/A	0.43	3.3	0.41	0.12	3.1	0.095	2.1	0.34
bis(2-Ethylhexyl)phthalate	mg/kg	160	0.028 B	0.099 U	N/A	N/A	N/A	N/A	N/A	N/A	N/A	N/A	N/A
Carbazole	mg/kg		0.07 U	1.8	N/A	N/A	N/A	N/A	N/A	N/A	N/A	N/A	N/A
Chrysene	mg/kg	2,100	0.21	0.27 J	N/A	0.26	2.2	0.66	0.21	6.4	0.12	2.7	0.64
Dibenz[a,h]anthracene	mg/kg	2.1	0.018 J	0.03 J	N/A	0.039	0.24	0.2	0.06	0.94	0.04	0.21	0.15
Diethylphthalate	mg/kg	660,000	0.07 U	0.099 U	N/A	N/A	N/A	N/A	N/A	N/A	N/A	N/A	N/A
Fluoranthene	mg/kg	30,000	0.27	1.5 J	N/A	0.45	5.9	1.1	0.33	9.2	0.097	9.5	1.1
Fluorene	mg/kg	30,000	0.072 U	1.2	N/A	0.0091	1.3	0.031	0.0051 J	0.078	0.0017 J	4.2	0.017
Indeno[1,2,3-c,d]pyrene	mg/kg	21	0.049 J	0.086 J	N/A	0.091	0.59	0.46	0.15	3.2	0.1	0.68	0.34
Naphthalene	mg/kg	8.6	0.072 U	32.8	2,040	0.064	2.8	0.084	0.018	0.23	0.026	0.48	0.082
Phenanthrene	mg/kg		0.046 J	2.5	N/A	0.31	6.5	0.93	0.12	4.9	0.081	13.8	0.45
Phenol	mg/kg	250,000	0.07 U	1.1	N/A	N/A	N/A	N/A	N/A	N/A	N/A	N/A	N/A
Pyrene	mg/kg	23,000	0.25	1 J	N/A	0.45	4.7	0.93	0.29	7.7	0.091	7.3	0.96
TPH/Oil & Grease													
Diesel Range Organics	mg/kg	6,200	20.5 J	124 J	N/A	71	287	46.9	32.1	498	22.2	4,090	75.5
Gasoline Range Organics	mg/kg	6,200	13 U	11.1 J	N/A	10 U	11 U	10.6 U	10.2 U	18.3 U	9.8 U	10.8 U	12.2 U
Oil & Grease	mg/kg	6,200	N/A	N/A	N/A	302	1,200	224	186	644	218	35,800	242

Values in red indicate an exceedance of the Project Action Limit (PAL)

<sup>\*</sup> indicates non-validated data

<sup>^</sup> PAH compounds were analyzed via SIM

U: This analyte was not detected in the sample. The numeric value represents the sample quantitation/detection limit.

B: This analyte was not detected substantially above the level of the associate method blank or field blank.

R: The result for this analyte is unreliable. Additional data is needed to confirm or disprove the presence of this analyte in the sample.

J: The positive result reported for this analyte is a quantitative estimate.

# Table 5 - Sub-Parcel B22-2 PORI Lagoon Characterization Summary of Organics Detected in Soil (Soil Borings)

_			B22-119C-SB-9.5*	B22-119D-SB-5*	B22-119D-SB-9*	B22-119E-SB-5*	B22-119E-SB-10*	B22-119E-SB-15*	B22-119F-SB-5*	B22-119F-SB-10*	B22-119F-SB-15*	B22-119G-SB-5*
Parameter	Units	PAL	5/7/2018	5/7/2018	5/7/2018	5/7/2018	5/7/2018	5/7/2018	5/8/2018	5/8/2018	5/8/2018	5/8/2018
Volatile Organic Compounds	<u> </u>											
2-Butanone (MEK)	mg/kg	190,000	0.01 U	0.012 U	0.0088 U	0.011 U	0.0094 U	0.0091 U	0.011 U	0.0092 U	0.0093 U	0.0086 U
Acetone	mg/kg	670,000	0.06	0.15	0.067	0.11	0.051	0.051	0.059	0.0092 U	0.012	0.056
Benzene	mg/kg	5.1	0.0052 U	0.006 U	0.0044 U	0.0053 U	0.14	0.43	0.0054 U	0.0046 U	0.0046 U	0.0043 U
Carbon disulfide	mg/kg	3,500	0.0052 U	0.006 U	0.0044 U	0.0053 U	0.0063	0.0022 J	0.0054 U	0.0046 U	0.0046 U	0.0043 U
Ethylbenzene	mg/kg	25	0.0052 U	0.006 U	0.0044 U	0.0053 U	0.007	0.014	0.0054 U	0.0046 U	0.0046 U	0.0043 U
Isopropylbenzene	mg/kg	9,900	0.0052 U	0.006 U	0.0044 U	0.0053 U	0.0019 J	0.002 J	0.0054 U	0.0046 U	0.0046 U	0.0043 U
Methyl Acetate	mg/kg	1,200,000	0.12	0.019 J	0.038 J	0.053 U	0.021 J	0.21	0.0084 J	0.046 U	0.046 U	0.013 J
Methyl tert-butyl ether (MTBE)	mg/kg	210	0.0052 U	0.006 U	0.0044 U	0.0053 U	0.0047 U	0.0045 U	0.0054 U	0.0046 U	0.0046 U	0.0043 U
Styrene	mg/kg	35,000	0.0052 U	0.006 U	0.0044 U	0.0053 U	0.0013 J	0.002 J	0.0054 U	0.0046 U	0.0046 U	0.0043 U
Toluene	mg/kg	47,000	0.0052 U	0.002 J	0.0044 U	0.0053 U	0.041	0.13	0.0054 U	0.0046 U	0.0046 U	0.0043 U
Xylenes	mg/kg	2,800	0.016 U	0.018 U	0.013 U	0.016 U	0.067	0.12	0.016 U	0.014 U	0.014 U	0.013 U
Semi-Volatile Organic Comounds^												
1,1-Biphenyl	mg/kg	200	N/A	N/A	N/A	N/A	N/A	N/A	N/A	N/A	N/A	N/A
2,4-Dimethylphenol	mg/kg	16,000	N/A	N/A	N/A	N/A	N/A	N/A	N/A	N/A	N/A	N/A
2-Methylnaphthalene	mg/kg	3,000	0.036	0.028	0.031	0.034	5.3	13.7	0.066	0.8	0.0035 J	0.028
2-Methylphenol	mg/kg	41,000	N/A	N/A	N/A	N/A	N/A	N/A	N/A	N/A	N/A	N/A
3&4-Methylphenol(m&p Cresol)	mg/kg	41,000	N/A	N/A	N/A	N/A	N/A	N/A	N/A	N/A	N/A	N/A
Acenaphthene	mg/kg	45,000	0.019	0.003 J	0.022	0.013	1.1	3.4	0.073	3.7	0.0014 J	0.31
Acenaphthylene	mg/kg	45,000	0.013	0.0082	0.022	0.053	2.6	5.7	0.054	0.55	0.0086 U	0.092
Anthracene	mg/kg	230,000	0.067	0.024	0.11	0.13	6.4	7.6	0.4	9.9	0.001 J	1.5
Benz[a]anthracene	mg/kg	21	0.2	0.091	0.41	0.45	9.7	8.7	1.3	13.4	0.0027 J	10.3
Benzaldehyde	mg/kg	120,000	N/A	N/A	N/A	N/A	N/A	N/A	N/A	N/A	N/A	N/A
Benzo[a]pyrene	mg/kg	2.1	0.17	0.079	0.34	0.36	8.6	7.7	1.3	10.3	0.0011 J	6.9
Benzo[b]fluoranthene	mg/kg	21	0.35	0.19	0.68	0.85	11.5	10.7	2.3	18.3	0.0014 J	10
Benzo[g,h,i]perylene	mg/kg		0.056	0.034	0.11	0.097	1.6	1.2	0.48	2	0.0086 U	2.8
Benzo[k]fluoranthene	mg/kg	210	0.25	0.14	0.5	0.63	3.5	3.4	1.8	16	0.0086 U	4.2
bis(2-Ethylhexyl)phthalate	mg/kg	160	N/A	N/A	N/A	N/A	N/A	N/A	N/A	N/A	N/A	N/A
Carbazole	mg/kg		N/A	N/A	N/A	N/A	N/A	N/A	N/A	N/A	N/A	N/A
Chrysene	mg/kg	2,100	0.16	0.09	0.3	0.35	6.2	5.2	0.99	7.9	0.0012 J	7.6
Dibenz[a,h]anthracene	mg/kg	2.1	0.028	0.015	0.054	0.057	1.1	0.69	0.2	0.89	0.0086 U	1.4
Diethylphthalate	mg/kg	660,000	N/A	N/A	N/A	N/A	N/A	N/A	N/A	N/A	N/A	N/A
Fluoranthene	mg/kg	30,000	0.35	0.18	0.67	0.74	24.9	25.7	3	23.4	0.0047 J	17
Fluorene	mg/kg	30,000	0.026	0.0032 J	0.028	0.021	8.5	15.5	0.064	5.3	0.0017 J	0.1
Indeno[1,2,3-c,d]pyrene	mg/kg	21	0.064	0.036	0.13	0.13	2.5	1.6	0.53	2.2	0.0086 U	3.4
Naphthalene	mg/kg	8.6	0.055	0.043	0.039	0.047	36.3	131	0.15	1.3	0.013	0.025
Phenanthrene	mg/kg		0.32	0.1	0.44	0.47	33.1	42.9	1.4	29.6	0.0052 J	8.9
Phenol	mg/kg	250,000	N/A	N/A	N/A	N/A	N/A	N/A	N/A	N/A	N/A	N/A
Pyrene	mg/kg	23,000	0.27	0.16	0.53	0.69	14	14.8	2.5	17.8	0.0036 J	12.9
TPH/Oil & Grease												
Diesel Range Organics	mg/kg	6,200	49.3	59.2	37.6	229	395	246	177	370	8.7	38.4
Gasoline Range Organics	mg/kg	6,200	14.2 U	9.9 U	15.7 U	11.5 U	11.5 U	12 U	22.9 U	10.8 U	10.3 U	14 U
Oil & Grease	mg/kg	6,200	253	130	230 J	847	1,790	1,710	1,150	2,840	207 J	316

# **Detections in bold**

Values in red indicate an exceedance of the Project Action Limit (PAL)

- U: This analyte was not detected in the sample. The numeric value represents the sample quantitation/detection limit.
- B: This analyte was not detected substantially above the level of the associate method blank or field blank.
- R: The result for this analyte is unreliable. Additional data is needed to confirm or disprove the presence of this analyte in the sample.
- J: The positive result reported for this analyte is a quantitative estimate.

<sup>\*</sup> indicates non-validated data

<sup>^</sup> PAH compounds were analyzed via SIM

# Table 5 - Sub-Parcel B22-2 PORI Lagoon Characterization Summary of Organics Detected in Soil (Soil Borings)

			B22-119G-SB-10*	B22-119G-SB-15*	B22-119H-SB-5*	B22-119H-SB-11*	B22-119H-SB-14*	B22-119I-SB-5*	B22-119I-SB-10*	B22-119I-SB-15*	B22-119J-SB-5*	B22-119J-SB-10*
Parameter	Units	PAL	5/8/2018	5/8/2018	5/8/2018	5/8/2018	5/8/2018	5/8/2018	5/8/2018	5/8/2018	5/9/2018	5/9/2018
Volatile Organic Compounds			27 07 2010	<i>5, 6,</i> <b>2</b> 6 1 6	0,0,2010	2, 0, 2010	0.0.2010	2.0.2010	27072010	0.0.2010	0,7,2010	0.7.2010
2-Butanone (MEK)	mg/kg	190,000	0.0097 U	0.009 U	0.01 U	0.013 U	0.0095 U	0.0094 U	0.0089 U	0.011 U	0.0096 U	0.01 U
Acetone (MER)	mg/kg	670,000	0.19	0.031	0.018	0.047	0.0095 U	0.022	0.011	0.011	0.015	0.025
Benzene	mg/kg	5.1	0.0049 U	0.0045 U	0.0052 U	0.0063 J	0.004 J	0.0047 U	0.0044 U	0.0029 J	0.0048 U	0.005 U
Carbon disulfide	mg/kg	3,500	0.0044 J	0.0053	0.0052 U	0.0065 J	0.0056	0.008	0.0027 J	0.013	0.0048 U	0.005 U
Ethylbenzene	mg/kg	25	0.0049 U	0.0045 U	0.0052 U	0.0031 J	0.0048 U	0.0047 U	0.0044 U	0.0053 U	0.0048 U	0.005 U
Isopropylbenzene	mg/kg	9,900	0.0049 U	0.0045 U	0.0052 U	0.0065 U	0.0048 U	0.0047 U	0.0044 U	0.0053 U	0.0048 U	0.005 U
Methyl Acetate	mg/kg	1,200,000	0.049 U	0.0014 J	0.0016 J	0.021 J	0.048 U	0.0034 J	0.044 U	0.053 U	0.048 U	0.05 U
Methyl tert-butyl ether (MTBE)	mg/kg	210	0.0013 J	0.0045 U	0.0052 U	0.0065 U	0.0048 U	0.0047 U	0.0044 U	0.0053 U	0.0048 U	0.005 U
Styrene	mg/kg	35,000	0.0049 U	0.0045 U	0.0052 U	0.0065 U	0.0048 U	0.0047 U	0.0044 U	0.0053 U	0.0048 U	0.005 U
Toluene	mg/kg	47,000	0.0049 U	0.0045 U	0.0052 U	0.0065 U	0.0016 J	0.0015 J	0.0044 U	0.0023 J	0.0048 U	0.005 U
Xylenes	mg/kg	2,800	0.015 U	0.014 U	0.016 U	0.019 U	0.0067 J	0.0081 J	0.013 U	0.0086 J	0.014 U	0.015 U
Semi-Volatile Organic Comounds^	88	,,,,,,,,,,,,,,,,,,,,,,,,,,,,,,,,,,,,,,,										
1,1-Biphenyl	mg/kg	200	N/A	N/A	N/A	N/A	N/A	N/A	N/A	N/A	N/A	N/A
2,4-Dimethylphenol	mg/kg	16,000	N/A	N/A	N/A	N/A	N/A	N/A	N/A	N/A	N/A	N/A
2-Methylnaphthalene	mg/kg	3,000	0.12	0.02	0.096	12.3	0.28	5.3	0.0084 J	0.16	0.026	0.023
2-Methylphenol	mg/kg	41,000	N/A	N/A	N/A	N/A	N/A	N/A	N/A	N/A	N/A	N/A
3&4-Methylphenol(m&p Cresol)	mg/kg	41,000	N/A	N/A	N/A	N/A	N/A	N/A	N/A	N/A	N/A	N/A
Acenaphthene	mg/kg	45,000	0.25	0.035	0.0098	63.1	0.5	7.3	0.013	0.17	0.0031 J	0.0019 J
Acenaphthylene	mg/kg	45,000	0.027	0.011	0.018	1.1 J	0.048 J	0.63	0.0017 J	0.031	0.0058 J	0.0047 J
Anthracene	mg/kg	230,000	0.21	0.048	0.087	232	1.5	6.7	0.016	0.3	0.023	0.019
Benz[a]anthracene	mg/kg	21	0.48	0.25	0.37	305	3.1	7.9	0.03	0.51	0.082	0.071
Benzaldehyde	mg/kg	120,000	N/A	N/A	N/A	N/A	N/A	N/A	N/A	N/A	N/A	N/A
Benzo[a]pyrene	mg/kg	2.1	0.48	0.26	0.34	252	2.7	7	0.026	0.48	0.077	0.054
Benzo[b]fluoranthene	mg/kg	21	0.83	0.45	0.71	409	4.5	12.3	0.046	0.84	0.19	0.16
Benzo[g,h,i]perylene	mg/kg		0.15	0.083	0.081	54	0.74	1.6	0.0098	0.12	0.025	0.019
Benzo[k]fluoranthene	mg/kg	210	0.65	0.35	0.56	109	3.5	9.7	0.036	0.66	0.15	0.12
bis(2-Ethylhexyl)phthalate	mg/kg	160	N/A	N/A	N/A	N/A	N/A	N/A	N/A	N/A	N/A	N/A
Carbazole	mg/kg		N/A	N/A	N/A	N/A	N/A	N/A	N/A	N/A	N/A	N/A
Chrysene	mg/kg	2,100	0.45	0.23	0.31	230	2.2	5.5	0.023	0.39	0.099	0.083
Dibenz[a,h]anthracene	mg/kg	2.1	0.065	0.033	0.043	26.1	0.3	0.63	0.0029 J	0.05	0.011	0.0076
Diethylphthalate	mg/kg	660,000	N/A	N/A	N/A	N/A	N/A	N/A	N/A	N/A	N/A	N/A
Fluoranthene	mg/kg	30,000	0.78	0.56	0.49	1,490	5.1	20.6	0.059	0.96	0.15	0.14
Fluorene	mg/kg	30,000	0.24	0.032	0.0072	140	0.78	9.6	0.01	0.37	0.0035 J	0.0019 J
Indeno[1,2,3-c,d]pyrene	mg/kg	21	0.16	0.084	0.094	61.4	0.77	1.7	0.0091	0.13	0.026	0.02
Naphthalene	mg/kg	8.6	0.43	0.033	0.076	47.1	1.1	6.2	0.058	0.82	0.027	0.026
Phenanthrene	mg/kg		1.2	0.31	0.33	1,890	5	34.8	0.054	1.6	0.1	0.088
Phenol	mg/kg	250,000	N/A	N/A	N/A	N/A	N/A	N/A	N/A	N/A	N/A	N/A
Pyrene	mg/kg	23,000	0.72	0.51	0.41	1,090	4	13.8	0.048	0.74	0.14	0.12
TPH/Oil & Grease												
Diesel Range Organics	mg/kg	6,200	275	5.3 J	64.5	3,120	276	247	25.2	95.7	44.1	120
Gasoline Range Organics	mg/kg	6,200	11.4 U	9.2 U	12.7 U	14.4 U	11.4 U	10.8 U	9.9 U	11.8 U	10.5 U	12 U
Oil & Grease	mg/kg	6,200	2,540	284	205	5,930	1,600	446	380	1,370	198	370

# **Detections in bold**

Values in red indicate an exceedance of the Project Action Limit (PAL)

- U: This analyte was not detected in the sample. The numeric value represents the sample quantitation/detection limit.
- B: This analyte was not detected substantially above the level of the associate method blank or field blank.
- R: The result for this analyte is unreliable. Additional data is needed to confirm or disprove the presence of this analyte in the sample.
- J: The positive result reported for this analyte is a quantitative estimate.

<sup>\*</sup> indicates non-validated data

<sup>^</sup> PAH compounds were analyzed via SIM

Table 5 - Sub-Parcel B22-2 PORI Lagoon Characterization Summary of Organics Detected in Soil (Soil Borings)

Daniero etc.	Units	DAI	B22-119K-SB-5*	B22-119K-SB-9*	B22-119K-SB-15*	B22-120-SB-1*	B22-120-SB-8*	B22-121-SB-1*	B22-121-SB-9*	B22-121-SB-10*	B22-174-SB-1*	B22-174-SB-4*
Parameter	Units	PAL	5/9/2018	5/9/2018	5/9/2018	5/19/2016	5/19/2016	5/19/2016	5/19/2016	5/19/2016	6/3/2016	6/3/2016
Volatile Organic Compounds												
2-Butanone (MEK)	mg/kg	190,000	0.011 U	0.0076 U	0.009 U	0.011 U	0.011 U	0.0097 U	0.0056 J	N/A	0.013 U	0.011 U
Acetone	mg/kg	670,000	0.023	0.0076 U	0.016	0.011 U	0.011 U	0.0097 U	0.022	N/A	0.013 J	0.0063 J
Benzene	mg/kg	5.1	0.0057 U	0.0038 U	0.0045 U	0.0053 U	0.0056 U	0.0049 U	0.0061 U	N/A	0.0065 U	0.0053 U
Carbon disulfide	mg/kg	3,500	0.0057 U	0.0038 U	0.006	0.0053 U	0.0056 U	0.0049 U	0.0061 U	N/A	0.0065 U	0.0053 U
Ethylbenzene	mg/kg	25	0.0057 U	0.0038 U	0.0045 U	0.0053 U	0.0056 U	0.0049 U	0.0061 U	N/A	0.0065 U	0.0053 U
Isopropylbenzene	mg/kg	9,900	0.0057 U	0.0038 U	0.0045 U	0.0053 U	0.0056 U	0.0049 U	0.0061 U	N/A	0.0065 U	0.0053 U
Methyl Acetate	mg/kg	1,200,000	0.057 U	0.038 U	0.045 U	0.053 U	0.056 U	0.049 U	0.061 U	N/A	0.065 U	0.053 U
Methyl tert-butyl ether (MTBE)	mg/kg	210	0.0057 U	0.0038 U	0.0045 U	0.0053 U	0.0056 U	0.0049 U	0.0061 U	N/A	0.0065 U	0.0053 U
Styrene	mg/kg	35,000	0.0057 U	0.0038 U	0.0045 U	0.0053 U	0.0056 U	0.0049 U	0.0061 U	N/A	0.0065 U	0.0053 U
Toluene	mg/kg	47,000	0.0057 U	0.0038 U	0.0045 U	0.0053 U	0.0056 U	0.0049 U	0.0061 U	N/A	0.0065 U	0.0053 U
Xylenes	mg/kg	2,800	0.017 U	0.011 U	0.014 U	0.016 U	0.017 U	0.015 U	0.018 U	N/A	0.019 U	0.016 U
Semi-Volatile Organic Comounds^												
1,1-Biphenyl	mg/kg	200	N/A	N/A	N/A	0.055 J	0.023 J	0.017 J	0.025 J	N/A	0.16	0.019 J
2,4-Dimethylphenol	mg/kg	16,000	N/A	N/A	N/A	0.07 U	0.08 U	0.07 U	0.081 U	N/A	0.076 U	0.082 U
2-Methylnaphthalene	mg/kg	3,000	0.022	0.044	0.021	0.069 J	0.081 U	0.11	0.061 J	N/A	0.024 J	0.081 U
2-Methylphenol	mg/kg	41,000	N/A	N/A	N/A	0.07 U	0.08 U	0.07 U	0.081 U	N/A	0.076 U	0.082 U
3&4-Methylphenol(m&p Cresol)	mg/kg	41,000	N/A	N/A	N/A	0.14 U	0.16 U	0.14 U	0.057 J	N/A	0.15 U	0.16 U
Acenaphthene	mg/kg	45,000	0.005 J	0.0065 J	0.017	0.015 J	0.11	0.027	0.1	N/A	0.077 U	0.0082 J
Acenaphthylene	mg/kg	45,000	0.017	0.019	0.0049 J	0.58	0.026 J	0.052	0.054 J	N/A	0.02 J	0.031 J
Anthracene	mg/kg	230,000	0.058	0.049	0.031	0.21	0.68	0.13	0.21	N/A	0.051 J	0.058 J
Benz[a]anthracene	mg/kg	21	0.37	0.2	0.087	0.51	1.5	0.52	0.43	N/A	0.52	0.44
Benzaldehyde	mg/kg	120,000	N/A	N/A	N/A	0.017 J	0.08 U	0.021 J	0.023 J	N/A	0.017 J	0.082 U
Benzo[a]pyrene	mg/kg	2.1	0.35	0.18	0.091	0.57	1.3	0.47	0.39	0.9	0.57	0.52
Benzo[b]fluoranthene	mg/kg	21	0.71	0.37	0.17	1.3	2.8	1.1	0.86	N/A	1.2	1.1
Benzo[g,h,i]perylene	mg/kg		0.094	0.042	0.021	0.36	0.42	0.16	0.15	N/A	0.38	0.27
Benzo[k]fluoranthene	mg/kg	210	0.55	0.29	0.13	1.1	2.3	0.92	0.71	N/A	0.93	0.96
bis(2-Ethylhexyl)phthalate	mg/kg	160	N/A	N/A	N/A	0.038 J	0.08 U	0.018 J	0.081 U	N/A	0.062 J	0.082 U
Carbazole	mg/kg		N/A	N/A	N/A	0.032 J	0.26	0.04 J	0.11	N/A	0.076 U	0.082 U
Chrysene	mg/kg	2,100	0.32	0.14	0.097	0.47	1.2	0.48	0.38	N/A	0.44	0.44
Dibenz[a,h]anthracene	mg/kg	2.1	0.043	0.019	0.0069 J	0.091	0.16	0.073	0.048 J	N/A	0.12	0.089
Diethylphthalate	mg/kg	660,000	N/A	N/A	N/A	0.17	0.08 U	0.07 U	0.081 U	N/A	0.076 U	0.082 U
Fluoranthene	mg/kg	30,000	0.57	0.25	0.18	0.8	3.2	1	1.3	N/A	0.52	0.38
Fluorene	mg/kg	30,000	0.0036 J	0.0082	0.025	0.038 J	0.15	0.036	0.12	N/A	0.077 U	0.01 J
Indeno[1,2,3-c,d]pyrene	mg/kg	21	0.11	0.046	0.019	0.28	0.42	0.17	0.14	N/A	0.33	0.25
Naphthalene	mg/kg	8.6	0.034	0.06	0.038	0.2	0.031 J	0.092	0.11	N/A	0.022 J	0.033 J
Phenanthrene	mg/kg		0.23	0.18	0.15	0.44	1.9	0.62	0.8	N/A	0.14	0.16
Phenol	mg/kg	250,000	N/A	N/A	N/A	0.019 J	0.08 U	0.07 U	0.081 U	N/A	0.076 U	0.082 U
Pyrene	mg/kg	23,000	0.48	0.24	0.16	0.66	2.7	0.85	0.94	N/A	0.5	0.34
TPH/Oil & Grease												
Diesel Range Organics	mg/kg	6,200	78.6	60.4	113	151	124	105	557	N/A	149	257
Gasoline Range Organics	mg/kg	6,200	11.6 U	10.1 U	9.4 U	10.8 U	11.1 U	10.7 U	7.8 J	N/A	11.2 U	11.2 U
Oil & Grease	mg/kg	6,200	308	279	1,430	N/A	N/A	N/A	N/A	N/A	N/A	N/A

Values in red indicate an exceedance of the Project Action Limit (PAL)

- U: This analyte was not detected in the sample. The numeric value represents the sample quantitation/detection limit.
- B: This analyte was not detected substantially above the level of the associate method blank or field blank.
- R: The result for this analyte is unreliable. Additional data is needed to confirm or disprove the presence of this analyte in the sample.
- J: The positive result reported for this analyte is a quantitative estimate.

<sup>\*</sup> indicates non-validated data

<sup>^</sup> PAH compounds were analyzed via SIM

# Table 6 - Sub-Parcel B22-2 PORI Lagoon Characterization Summary of Organics Detected in Soil (Test Pits)

D	TT :	DAI	B22 Test Pit 1-12*	B22 Test Pit 2-12*	B22-TP-1-1*	B22-TP-1-3*	B22-TP-1-5*	B22-TP-2-1*	B22-TP-2-3*	B22-TP-2-5*	B22-TP-3-1*
Parameter	Units	PAL	6/5/2018	6/5/2018	6/17/2020	6/17/2020	6/17/2020	6/17/2020	6/17/2020	6/17/2020	6/17/2020
Volatile Organic Compounds											
1,2,4-Trichlorobenzene	mg/kg	110	0.0077 U	0.0066 U	0.31 U	0.077 J	0.37 U	0.33 U	0.32 U	0.46 U	0.0098 U
1,2-Dichlorobenzene	mg/kg	9,300	0.0077 U	0.0066 U	0.31 U	0.15 J	0.37 U	0.15 J	0.086 J	0.46 U	0.0098 U
1,4-Dichlorobenzene	mg/kg	11	0.0077 U	0.031	0.26 J	0.71	0.17 J	1.4	0.93	0.51	0.0093 J
2-Butanone (MEK)	mg/kg	190,000	0.015 U	0.02	0.63 U	0.18 J	0.75 U	0.32 J	0.63 U	0.92 U	0.02 U
Acetone	mg/kg	670,000	0.06	0.08	0.63 U	0.18 J	0.27 J	0.32 J	0.22 J	0.33 J	0.02 U
Carbon disulfide	mg/kg	3,500	0.0077 U	0.024	0.18 J	0.37	0.17 J	0.24 J	0.32	0.14 J	0.0098 U
Chloromethane	mg/kg	460	0.0077 U	0.0066 U	0.31 U	0.24 U	0.37 U	0.33 U	0.32 U	0.46 U	0.0091 J
Ethylbenzene	mg/kg	25	0.0077 U	0.0066 U	0.31 U	0.24 U	0.37 U	0.33 U	0.32 U	0.46 U	0.0098 U
Isopropylbenzene	mg/kg	9,900	0.0077 U	0.0066 U	0.31 U	0.24 U	0.37 U	0.33 U	0.32 U	0.46 U	0.0098 U
Methyl Acetate	mg/kg	1,200,000	0.077 U	0.066 U	1.3 J	0.42 J	0.16 J	0.8 J	0.26 J	0.33 J	0.098 U
Toluene	mg/kg	47,000	0.0077 U	0.0066 U	0.31 U	0.24 U	0.37 U	0.33 U	0.32 U	0.46 U	0.0098 U
Xylenes	mg/kg	2,800	0.023 U	0.02 U	0.94 U	0.72 U	1.1 U	1 U	0.95 U	1.4 U	0.029 U
Semi-Volatile Organic Compounds^											
2-Methylnaphthalene	mg/kg	3,000	0.13 J	0.24 J	0.046 J	0.25 J	0.039 J	0.49 U	0.075	1.8 U	2.4 U
Acenaphthene	mg/kg	45,000	0.068 J	0.82	0.14	0.54 J	0.22	0.59	0.35	0.69 J	2.4
Acenaphthylene	mg/kg	45,000	0.13 J	0.25 J	0.14	0.32 J	0.061 J	0.13 J	0.15	1.8 U	0.3 J
Anthracene	mg/kg	230,000	0.15 J	0.48	0.18	0.39 J	0.13	0.36 J	0.49	0.84 J	2.9
Benz[a]anthracene	mg/kg	21	0.68	0.84	0.63	0.63 J	0.37	0.49	1	1.5 J	4.2
Benzo[a]pyrene	mg/kg	2.1	0.62	0.71	0.64	2.2	0.35	2,2	1	1.2 J	3.2
Benzo[b]fluoranthene	mg/kg	21	0.92	1.3	0.9	2.8	0.66	2.5	0.8	2	4.7
Benzo[g,h,i]perylene	mg/kg		0.32 J	0.5	0.5	0.66 J	0.32	0.34 J	0.58	0.64 J	2.2 J
Benzo[k]fluoranthene	mg/kg	210	0.35 J	1.2	0.16	0.18 J	0.17	0.14 J	0.84	0.4 J	1.3 J
Chrysene	mg/kg	2,100	0.88	1.2	1.1	1.3	0.82	1.2	1.9	5.8	8.1
Dibenz[a,h]anthracene	mg/kg	2.1	0.45 U	0.43 U	0.13	0.69 U	0.097 J	0.49 U	0.16	1.8 U	2.4 U
Fluoranthene	mg/kg	30,000	1.4	3.6	1.6	1.8	1.1	1.5	4.2	3.7	11
Fluorene	mg/kg	30,000	0.14 J	0.35 J	0.047 J	0.28 J	0.057 J	0.53	0.52	0.93 J	3.6
Indeno[1,2,3-c,d]pyrene	mg/kg	21	0.27 J	0.28 J	0.44	0.44 J	0.3	0.21 J	0.62	0.6 J	1.8 J
Naphthalene	mg/kg	8.6	0.31 J	0.26 J	0.11	0.18 J	0.069 J	0.49 U	0.12	1.8 U	2.4 U
Phenanthrene	mg/kg		0.55	0.83	0.27	0.52 J	0.22	0.2 J	0.51	3	12
Pyrene	mg/kg	23,000	1.3	4.1	1.4	2.2	1.4	1.6	3.1	3.6	11
TPH/Oil & Grease											
Diesel Range Organics	mg/kg	6,200	14,800	23,700	6,380	27,600	4,940	29,600	18,400	8,300	18,800
Gasoline Range Organics	mg/kg	6,200	14.8 U	14.7 U	13.1 U	10.2 U	15.7 U	15.1 U	8.9 J	19.9 U	18.4 U
Oil & Grease	mg/kg	6,200	32,100	44,100	41,700	77,900	40,500	116,000	103,000	38,600	113,000

# **Detections in bold**

Values in red indicate an exceedance of the Projet Action Limit (PAL)

U: This analyte was not detected in the sample. The numeric value represents the sample quantitation/detection limit.

<sup>\*</sup> indicates non-validated data

 $<sup>^{\</sup>wedge}\,\text{PAH}$  compounds were analyzed via SIM

J: The positive result reported for this analyte is a quantitative estimate.

# Table 6 - Sub-Parcel B22-2 PORI Lagoon Characterization Summary of Organics Detected in Soil (Test Pits)

D	T.T:4-	DAI	B22-TP-3-3*	B22-TP-3-5*	B22-TP-4-1*	B22-TP-4-3*	B22-TP-5-1*	B22-TP-5-3*	B22-TP-5-5*	B22-TP-6-1*	B22-TP-6-3*	B22-TP-6-5*
Parameter	Units	PAL	6/17/2020	6/17/2020	6/17/2020	6/17/2020	6/17/2020	6/17/2020	6/17/2020	6/17/2020	6/17/2020	6/17/2020
Volatile Organic Compounds												
1,2,4-Trichlorobenzene	mg/kg	110	0.42 U	0.46 U	0.41 U	0.089 J	0.35 U	0.41 U	0.51 U	0.45 U	0.77 U	0.0048 U
1,2-Dichlorobenzene	mg/kg	9,300	0.42 U	0.46 U	0.41 U	0.33 U	0.35 U	0.41 U	0.51 U	0.45 U	0.77 U	0.0048 U
1,4-Dichlorobenzene	mg/kg	11	0.42 U	0.16 J	0.41 U	0.13 J	0.35 U	0.41 U	0.51 U	0.45 U	0.77 U	0.0048 U
2-Butanone (MEK)	mg/kg	190,000	0.85 U	0.92 U	0.83 U	0.67 U	0.095 J	0.82 U	0.42 J	0.9 U	1.5 U	0.0021 J
Acetone	mg/kg	670,000	0.85 U	0.92 U	0.52 J	0.67 U	0.34 J	0.38 J	0.6 J	0.43 J	0.7 J	0.0096 U
Carbon disulfide	mg/kg	3,500	1	0.46 U	0.41 U	0.14 J	0.35 U	0.41 U	0.31 J	0.45 U	0.77 U	0.002 J
Chloromethane	mg/kg	460	0.42 U	0.46 U	0.41 U	0.33 U	0.35 U	0.41 U	0.51 U	0.45 U	0.77 U	0.0048 U
Ethylbenzene	mg/kg	25	0.42 U	0.46 U	0.41 U	0.33 U	0.35 U	0.41 U	0.51 U	0.45 U	0.77 U	0.0013 J
Isopropylbenzene	mg/kg	9,900	0.42 U	0.46 U	0.41 U	0.091 J	0.35 U	0.41 U	0.34 J	0.45 U	0.77 U	0.0053
Methyl Acetate	mg/kg	1,200,000	0.24 J	0.11 J	3.4 J	0.71 J	2.2 J	2.3 J	0.88 J	0.97 J	1.1 J	0.048 U
Toluene	mg/kg	47,000	0.42 U	0.46 U	0.41 U	0.33 U	0.073 J	0.41 U	0.51 U	0.45 U	0.77 U	0.0048 U
Xylenes	mg/kg	2,800	1.3 U	1.4 U	1.2 U	1 U	1.1 U	1.2 U	1.5 U	1.3 U	2.3 U	0.0047 J
Semi-Volatile Organic Compounds^												
2-Methylnaphthalene	mg/kg	3,000	0.13	0.038 J	1.7	6.4	0.73	0.86	1.8	0.16	0.58	0.44
Acenaphthene	mg/kg	45,000	0.41	0.24	5.5	9.9	0.38 J	0.14	5.8	0.18	3.4	6.2
Acenaphthylene	mg/kg	45,000	0.051	0.05 J	0.69	4.8	0.56 U	0.1	6.2	0.062 J	0.14 J	0.32
Anthracene	mg/kg	230,000	0.81	0.2	2.8	9.3	0.22 J	0.1	3.8	0.068	0.43	2.9
Benz[a]anthracene	mg/kg	21	1.6	0.36	2.2	10	0.32 J	0.22	4.5	0.15	0.57	1.5
Benzo[a]pyrene	mg/kg	2.1	1.3	0.31	2	11	0.38 J	0.22	4.9	0.19	0.53	1
Benzo[b]fluoranthene	mg/kg	21	1.6	0.42	2	11	0.4 J	0.24	5	0.17	0.7	0.94
Benzo[g,h,i]perylene	mg/kg		0.57	0.17	1.1	5.7	0.28 J	0.16	3.4	0.096	0.33 J	0.37
Benzo[k]fluoranthene	mg/kg	210	0.49	0.087 J	1.1	4.1	0.1 J	0.063	2	0.037 J	0.16 J	0.36
Chrysene	mg/kg	2,100	1.6	1	1.8	9.3	0.72	0.26	4.1	0.36	0.94	1.2
Dibenz[a,h]anthracene	mg/kg	2.1	0.22	0.11 U	0.11	1.5	0.56 U	0.04 J	0.87 J	0.064 U	0.11 J	0.11 J
Fluoranthene	mg/kg	30,000	3.6	0.8	5.1	25	0.6	0.36	9.6	0.18	1.2	5.2
Fluorene	mg/kg	30,000	0.38	0.14	3.6	10	0.43 J	0.18	5.6	0.08	0.26 J	3.7
Indeno[1,2,3-c,d]pyrene	mg/kg	21	0.71	0.15	1	6.1	0.19 J	0.14	2.4	0.07	0.24 J	0.39
Naphthalene	mg/kg	8.6	0.16	0.028 J	0.62	3.2	0.4 J	0.37	1.3 J	0.26	0.53	1
Phenanthrene	mg/kg		3.6	0.5	10	31	1.3	0.59	18	0.17	0.73	11
Pyrene	mg/kg	23,000	2.8	0.89	4.1	19	1.3	0.42	8.2	0.57	2	4.1
TPH/Oil & Grease												
Diesel Range Organics	mg/kg	6,200	18,800	5,500	17,200	46,900	18,400	9,220	26,800	7,070	5,470	1,030
Gasoline Range Organics	mg/kg	6,200	17.9 U	19.8 U	17.4 U	14 U	10.4 J	17.1 U	20.8 U	19.2 U	32.6 U	13.2
Oil & Grease	mg/kg	6,200	119,000	63,200	92,100	198,000	170,000	61,600	163,000	97,400	91,900	8,720

# **Detections in bold**

Values in red indicate an exceedance of the Projet Action Limit (PAL)

U: This analyte was not detected in the sample. The numeric value represents the sample quantitation/detection limit.

J: The positive result reported for this analyte is a quantitative estimate.

<sup>\*</sup> indicates non-validated data

<sup>^</sup> PAH compounds were analyzed via SIM

# Table 7 - Sub-Parcel B22-2 PORI Lagoon Characterization Summary of Organics Detected in Groundwater

ъ.	TT 1	DAT	B22-119-PZ*	B22-119-PZ*	B22-119I-PZ*	B22-119I-PZ*	B22-119J-PZ*	B22-119M-PZ*	B22-119N-PZ*	B22-119Q-PZ*	B22-119R-PZ*	B22-119S-PZ*
Parameter	Units	PAL	5/31/2018	5/28/2020	5/31/2018	6/1/2018	5/31/2018	5/27/2020	5/27/2020	5/28/2020	5/27/2020	5/27/2020
Volatile Organic Compounds												
Acetone	μg/L	14,000	58.3	37.4 J	58.3	18.9	6.9 J	6.3 J	10 U	10 U	10 U	8.2 J
Benzene	μg/L	5	859	835	1 U	1 U	1 U	0.75 J	1.6	3.2	0.63 J	50.5
Carbon disulfide	μg/L	810	5 U	5 U	1 U	1 U	1 U	1 U	1 U	1.5	1 U	1 U
Chloromethane	μg/L	190	5 U	5 U	1 U	2	1 U	1 U	1 U	1 U	1 U	1 U
Ethylbenzene	μg/L	700	5 U	5 U	1 U	1 U	1 U	1 U	1 U	1 U	1 U	0.64 J
Methyl tert-butyl ether (MTBE)	μg/L	14	5 U	5 U	1 U	1 U	1 U	1 U	1 U	1 U	0.61 J	1 U
Toluene	μg/L	1,000	124	79.4	0.36 J	1 U	1 U	0.34 J	0.63 J	0.8 J	0.32 J	9.7
Xylenes	μg/L	10,000	49.3	24.6	3 U	3 U	3 U	3 U	3 U	3 U	3 U	4.4
Semi-Volatile Organic Compounds^												
1,1-Biphenyl	μg/L	0.83	24.4 J	N/A	N/A	1 U	0.98 U	N/A	N/A	N/A	N/A	N/A
1,4-Dioxane	μg/L	0.46	0.87	0.69	N/A	0.1 U	0.098 U	0.18	0.1 U	0.21	3	0.1 U
2,4-Dimethylphenol	μg/L	360	673	N/A	N/A	1 U	0.98 U	N/A	N/A	N/A	N/A	N/A
2-Methylnaphthalene	μg/L	36	75.6	31.3	N/A	0.074 J	0.098 U	5.2	2	0.27	1.6	3.7
2-Methylphenol	μg/L	930	1,820	N/A	N/A	1 U	0.98 U	N/A	N/A	N/A	N/A	N/A
3&4-Methylphenol(m&p Cresol)	μg/L	930	1,260	N/A	N/A	2 U	2 U	N/A	N/A	N/A	N/A	N/A
Acenaphthene	μg/L	530	29.7	36.6	N/A	0.49	0.098 U	8	0.99	0.19	1.8	2.9
Acenaphthylene	μg/L	530	38.4	4.9	N/A	0.1 U	0.098 U	0.3	0.61	0.069 J	0.081 J	0.68
Anthracene	μg/L	1,800	72.7	18.9	N/A	0.19	0.066 J	2.7	1.8	0.096 J	0.46	2
Benz[a]anthracene	μg/L	0.03	65.8	4.4	N/A	0.14	0.098 U	0.3	4.2	0.21	0.11	2
Benzo[a]pyrene	μg/L	0.2	57.3	3	N/A	0.12	0.098 U	0.037 J	3.8	0.2	0.038 J	1.7
Benzo[b]fluoranthene	μg/L	0.25	77.9	5.4	N/A	0.19	0.098 U	0.07 J	6.5	0.44	0.057 J	1.8
Benzo[g,h,i]perylene	μg/L		18.7	1.3	N/A	0.06 J	0.098 U	0.095 U	1.9	0.13	0.095 U	0.78
Benzo[k]fluoranthene	μg/L	2.5	27.7	4.4	N/A	0.07 J	0.098 U	0.095 U	5.6	0.36	0.095 U	0.69
bis(2-Ethylhexyl)phthalate	μg/L	6	98 U	N/A	N/A	0.32 J	0.98 U	N/A	N/A	N/A	N/A	N/A
Caprolactam	μg/L	9,900	245 U	N/A	N/A	0.4 J	2.5 U	N/A	N/A	N/A	N/A	N/A
Carbazole	μg/L		208	N/A	N/A	1.8	0.98 U	N/A	N/A	N/A	N/A	N/A
Chrysene	μg/L	25	63.8	3.6	N/A	0.13	0.098 U	0.15	4.4	0.23	0.07 J	1.6
Dibenz[a,h]anthracene	μg/L	0.025	6.5	0.43 J	N/A	0.1 U	0.098 U	0.095 U	0.82	0.043 J	0.095 U	0.27
Fluoranthene	μg/L	800	181	20.1	N/A	0.52	0.098 U	5.8	7.7	0.42	0.53	5.7
Fluorene	μg/L	290	96.6	41.9	N/A	0.43	0.098 U	8.8	1.7	0.22	1.9	4.8
Indeno[1,2,3-c,d]pyrene	μg/L	0.25	20.5	1.3	N/A	0.051 J	0.098 U	0.095 U	2	0.11	0.095 U	0.83
Naphthalene	μg/L	0.12	2,550	886	N/A	0.15	0.041 J	39	1.1	6.2	5.2	120
Phenanthrene	μg/L		537	73.6	N/A	0.87	0.098 U	18.8	7.4	0.47	1.9	8.7
Phenol	μg/L	5,800	437	N/A	N/A	1 U	0.98 U	N/A	N/A	N/A	N/A	N/A
Pyrene	μg/L	120	126	13.8	N/A	0.39	0.098 U	3.7	6.2	0.42	0.33	3.7
TPH/Oil & Grease												
Diesel Range Organics	μg/L	47	17,200	19,700	N/A	363	282	1,700	12,000	2,770	1,600	1,900
Gasoline Range Organics	μg/L	47	2,460	1,470	200 U	129 J						
Oil & Grease	μg/L	47	1,700 J	1,300 J	N/A	4,750 U	4,770 U	9,000	4,750 U	1,200 J	2,100 J	1,600 J

# **Detections in bold**

Values in red indicate an exceedance of the Project Action Limit (PAL)

 $\ensuremath{\text{N/A}}$  indicates that the parameter was not analyzed for this sample.

<sup>\*</sup> indicates non-validated data

<sup>^</sup> PAH compounds were analyzed via SIM

U: This analyte was not detected in the sample. The numeric value represents the sample quantitation/detection limit.

B: This analyte was not detected substantially above the level of the associated method blank or field blank.

J: The positive result reported for this analyte is a quantitative estimate.

# Table 8 - Sub-Parcel B22-2 Cumulative Vapor Intrusion Comparison

				R22	119-PZ	R22 1	119-PZ	R22 1	19I-PZ	R22 1	19I-PZ	R22 1	19J-PZ	R22 11	9M-PZ	R22 1	19N-PZ	R22 1	19Q-PZ	R22 1	19R-PZ	R22 1	19S-PZ
					/2020		/2018		/2018		2018		/2018	5/27/			/2020		/2020		/2020		7/2020
Parameter	Tuno	Organ Systems	VI Screening	Conc.	Risk/	Conc.	Risk/	Conc.	Risk/	Conc.	Risk/	Conc.	Risk/	Conc.	Risk/	Conc.	Risk/	Conc.	Risk/	Conc.	Risk/	Conc.	Risk/
Farameter	Type	Organ Systems	Criteria (ug/L)	(ug/L)	Hazard	(ug/L)	Hazard	(ug/L)	Hazard	(ug/L)	Hazard	(ug/L)	Hazard	(ug/L)	Hazard	(ug/L)	Hazard	(ug/L)	Hazard	(ug/L)	Hazard	(ug/L)	Hazard
Cancer Risk																							
1,4-Dioxane	SVOC		130,000	0.69	5.3E-11	0.87	6.7E-11	NA	NA	0.1 U	0	0.098 U	0	0.18	1.4E-11	0.1 U	0	0.21	1.6E-11	3	2.3E-10	0.1 U	0
Naphthalene	SVOC		200	886	4.4E-05	2,550	1.3E-04	NA	NA	0.15	7.5E-09	0.041 J	2.1E-09	39	2.0E-06	1.1	5.5E-08	6.2	3.1E-07	5.2	2.6E-07	120	6.0E-06
1,1-Dichloroethane	VOC		330	5 U	0	5 U	0	1 U	0	1 U	0	1 U	0	1 U	0	1 U	0	1 U	0	1 U	0	1 U	0
Benzene	VOC		69	835	1.2E-04	859	1.2E-04	1 U	0	1 U	0	1 U	0	0.75 J	1.1E-07	1.6	2.3E-07	3.2	4.6E-07	0.63 J	9.1E-08	50.5	7.3E-06
Chloroform	VOC		36	5 U	0	5 U	0	1 U	0	1 U	0	1 U	0	1 U	0	1 U	0	1 U	0	1 U	0	1 U	0
Ethylbenzene	VOC		150	5 U	0	5 U	0	1 U	0	1 U	0	1 U	0	1 U	0	1 U	0	1 U	0	1 U	0	0.64 J	4.3E-08
Methyl tert-butyl ether (MTBE)	VOC		20,000	5 U	0	5 U	0	1 U	0	1 U	0	1 U	0	1 U	0	1 U	0	1 U	0	0.61 J	3.1E-10	1 U	0
Cumulative Va	por Intru	sion Cancer Risk			2E-04		3E-04		0		8E-09		2E-09		2E-06		3E-07		8E-07		4E-07		1E-05
Non-Cancer Hazard																							
1,1-Biphenyl	SVOC	Urinary	140	NA	NA	24.4 J	0.2	NA	NA	1 U	0	0.98 U	0	NA	NA								
Cumulative Vapor	Intrusion	Non-Cancer Haza	rd		NA		0		NA		0		0		NA								

				FM-00	)4-PZS	FM-00	)5-PZS	FM-00	)6-PZS	FM-00	7-PZS	FM-0	13-PZS	TM09-l	PZM007	TM11-l	PZM007	TM13-	PZM007	TM15-1	PZM007	TM15-F	PZM011
				6/16	/2016	5/25	/2016	6/9/	2016	5/25/	2016	6/9/	2016	6/28/	/2016	6/29/	2016	6/27	/2016	6/24	/2016	6/24/	/2016
Donomoton	Т	Owner Contours	VI Screening	Conc.	Risk/	Conc.	Risk/	Conc.	Risk/	Conc.	Risk/	Conc.	Risk/	Conc.	Risk/	Conc.	Risk/	Conc.	Risk/	Conc.	Risk/	Conc.	Risk/
Parameter	Type	Organ Systems	Criteria (ug/L)	(ug/L)	Hazard	(ug/L)	Hazard	(ug/L)	Hazard	(ug/L)	Hazard	(ug/L)	Hazard	(ug/L)	Hazard	(ug/L)	Hazard	(ug/L)	Hazard	(ug/L)	Hazard	(ug/L)	Hazard
Cancer Risk																							
1,4-Dioxane	SVOC		130,000	10.3	7.9E-10	0.94	7.2E-11	0.091 J	7.0E-12	0.1 U	0	0.85	6.5E-11	1.9	1.5E-10	2.1	1.6E-10	0.1 U	0	0.1 U	0	0.17	1.3E-11
Naphthalene	SVOC		200	0.2	1.0E-08	3	1.5E-07	0.03 B	0	0.059 B	0	0.23	1.2E-08	6.2	3.1E-07	4.6	2.3E-07	23.3	1.2E-06	113	5.7E-06	29.5	1.5E-06
1,1-Dichloroethane	VOC		330	1 U	0	0.45 J	1.4E-08	1 U	0	1 U	0	0.75 J	2.3E-08	2.5	7.6E-08	1	3.0E-08	1 U	0	1 U	0	1 U	0
Benzene	VOC		69	1 U	0	1 U	0	1 U	0	1 U	0	1 U	0	0.71 B	0	0.41 J	5.9E-08	2.6	3.8E-07	2	2.9E-07	1.2	1.7E-07
Chloroform	VOC		36	1 U	0	1 U	0	1 U	0	0.67 J	1.9E-07	0.87 J	2.4E-07	1 U	0	1 U	0	1 U	0	1 U	0	1 U	0
Ethylbenzene	VOC		150	1 U	0	1 U	0	1 U	0	1 U	0	0.75 J	5.0E-08	1 U	0	1 U	0	1 U	0	0.58 J	3.9E-08	1 U	0
Methyl tert-butyl ether (MTBE)	VOC		20,000	1 U	0	1 U	0	1 U	0	1 U	0	1 U	0	1 U	0	1 U	0	1 U	0	1 U	0	1 U	0
Cumulative Va	por Intru	sion Cancer Risk			1E-08		2E-07		7E-12		2E-07		3E-07		4E-07		3E-07		2E-06		6E-06		2E-06
Non-Cancer Hazard																							
1,1-Biphenyl	SVOC	Urinary	140	1 U	0	1 U	0	1 U	0	1 U	0	1 U	0	1 U	0	1 U	0	1 U	0	3.6	0.03	0.35 J	0.003
Cumulative Vapor	Intrusion	Non-Cancer Haza	ırd		0		0		0		0		0		0		0		0		0		0

Yellow highlighted values indicate exceedances of the cumulative vapor intrusion criteria: TCR>1E-05 or THI>1

Conc. = Concentration

NA = Not Sampled

U: This analyte was not detected in the sample. The numeric value represents the sample quantitation/detection limit.

B: This analyte was not detected substantially above the level of the associated method or field blank.

J: The positive result reported for this analyte is a quantitative estimate.

# Table 9 - Sub-Parcel B22-2 Summary of PCBs Detected in Soil (B22-028 Delineation and Excavation)

Parameter	Units	PAL	B22-028 EAST EXCAVATION BOTTOM*	B22-028 MAIN BOTTOM*	B22-028 MAIN EAST SIDEWALL*	B22-028 MAIN NORTH SIDEWALL*	B22-028A-SB-1*	B22-028A-SB-5*	B22-028B-SB-1*	B22-028B-SB-5*	B22-028C-SB-1*	B22-028C-SB-2*	B22-028C-SB-3*
			9/15/2016	9/15/2016	9/15/2016	9/15/2016	8/5/2016	8/5/2016	8/5/2016	8/5/2016	8/5/2016	8/5/2016	8/5/2016
PCBs													
Aroclor 1248	mg/kg	0.94	0.0655 U	0.0553 U	2.15 U	1.14 U	0.603 U	0.0583 U	2.79 U	0.0556 U	2.69 U	0.0562 U	0.0674 U
Aroclor 1254	mg/kg	0.97	0.0655 U	0.0553 U	2.15 U	1.14 U	0.603 U	0.0583 U	2.79 U	0.0556 U	2.69 U	0.0562 U	0.0674 U
Aroclor 1268	mg/kg		2.73 B	1.34 B	47.9 B	32.4 B	20.8	0.0723	28	0.277	61.9	0.526	0.058 J
PCBs (total)	mg/kg	0.97	2.73	1.34	47.9	32.4	20.8	0.0723	28	0.277	61.9	0.526	0.058 J
						_							

Parameter	Units	PAL	B22-028C-SB-4*	B22-028D-SB-1*	B22-028D-SB-5*	B22-028E-SB-1*	B22-028E-SB-2*	B22-028E-SB-3*	B22-028E-SB-4*	B22-028E-SB-5*	B22-028F-SB-1*	B22-028F-SB-5*	B22-028G-SB-1*
			8/5/2016	8/5/2016	8/5/2016	8/5/2016	8/5/2016	8/5/2016	8/5/2016	8/5/2016	8/5/2016	8/5/2016	8/5/2016
PCBs													
Aroclor 1248	mg/kg	0.94	0.0562 U	0.0646 U	0.0622 U	6.34 U	0.0589 U	0.062 U	0.059 U	0.0578 U	0.277 U	0.0603 U	1.29 U
Aroclor 1254	mg/kg	0.97	0.0562 U	0.19	0.0622 U	6.34 U	0.0589 U	0.062 U	0.059 U	0.0578 U	0.277 U	0.0603 U	1.29 U
Aroclor 1268	mg/kg	·	0.0562 U	1.51	0.0622 U	203	2.01	0.062 U	0.059 U	0.0492 J	7.27	0.0603 U	38
PCBs (total)	mg/kg	0.97	0.0562 U	1.7	0.0622 U	203	2.01	0.062 U	0.059 U	0.0492 J	7.27	0.0603 U	38

Parameter	Units	PAL	B22-028G-SB-5*	B22-028H-SB-1*	B22-028H-SB-2*	B22-028H-SB-3*	B22-028H-SB-4*	B22-028H-SB-5*	B22-028I-SB-1*	B22-028I-SB-5*	B22-028J-SB-1*	B22-028J-SB-5*	B22-028K-SB-1*
			8/5/2016	8/8/2016	8/8/2016	8/8/2016	8/8/2016	8/8/2016	8/29/2016	8/29/2016	8/29/2016	8/29/2016	8/29/2016
PCBs													
Aroclor 1248	mg/kg	0.94	0.0668 U	3.19 U	0.717 U	0.0584 U	0.058 U	0.0558 U	0.0519 U	0.0532 U	0.0606 U	0.055 U	1.24 U
Aroclor 1254	mg/kg	0.97	0.0668 U	3.19 U	0.717 U	0.0584 U	0.058 U	0.0558 U	0.0519 U	0.0532 U	0.0606 U	0.055 U	1.24 U
Aroclor 1268	mg/kg		0.0668 U	159	33.2	0.117	0.058 U	0.0558 U	0.758	0.0532 U	0.53	0.055 U	37.6
PCBs (total)	mg/kg	0.97	0.0668 U	159	33.2	0.117	0.058 U	0.0558 U	0.758	0.0532 U	0.53	0.055 U	37.6

Parameter	Units	PAL	B22-028K-SB-5*	B22-028P-SB-1*	B22-028P-SB-5*	B22-028Q-SB-1*	B22-028Q-SB-5*	B22-028R-SB-1*	B22-028R-SB-5*	B22-028S-SB-1*	B22-028S-SB-5*	B22-028T-SB-1*	B22-028T-SB-5*
			8/29/2016	8/29/2016	8/29/2016	8/29/2016	8/29/2016	8/29/2016	8/29/2016	8/29/2016	8/29/2016	8/29/2016	8/29/2016
PCBs													
Aroclor 1248	mg/kg	0.94	0.0622 U	1.15 U	0.054 U	0.607	0.0668 U	0.283 U	0.0623 U	0.0542 U	0.0572 U	0.387	0.0576 U
Aroclor 1254	mg/kg	0.97	0.0622 U	1.15 U	0.054 U	0.168 U	0.0668 U	0.283 U	0.0623 U	0.0708	0.0572 U	0.186 U	0.0576 U
Aroclor 1268	mg/kg		0.0622 U	31.9	0.0917	3.18	0.0668 U	9.94	0.0623 U	0.934	0.0572 U	4.5	0.0576 U
PCBs (total)	mg/kg	0.97	0.0622 U	31.9	0.0917	3.787	0.0668 U	9.94	0.0623 U	1.0048	0.0572 U	4.887	0.0576 U

# **Detections in bold**

Values in red indicate an exceedance of the Project Action Limit (PAL)

\* indicates non-validated data

Not included in SLRA due to excavation

U: This analyte was not detected in the sample. The numeric value represents the ample quantitation/detection limit.

J: The positive result reported for this analyte is a quantitative estimate.

B: This analyte was not detected substantially above the level of the associated method blank or field blank.

Table 10 - Sub-Parcel B22-2 COPC Screening Analysis

Parameter	CAS#	Location of Max Result	Max Detection (mg/kg)	Final Flag	Min Detection (mg/kg)	Average Detection (mg/kg)	Total Samples	Frequency of Detection (%)	Cancer TR=1E-06 (mg/kg)	Non-Cancer HQ=0.1 (mg/kg)	COPC?
1,1,1-Trichloroethane	71-55-6	B22-024-SB-1	0.087		0.0063	0.03	159	2.52		3,600	no
1,1,2-Trichloro-1,2,2-Trifluoroethane	76-13-1	B22-113-SB-4	0.0091	J	0.0091	0.009	159	0.63		2,800	no
1,1-Biphenyl	92-52-4	B22-116-SB-8.5	5.7		0.015	0.27	142	35.92	410	20	no
1,1-Dichloroethane	75-34-3	B22-102-SB-5	0.32		0.0019	0.09	159	3.14	16	23,000	no
1,1-Dichloroethene	75-35-4	B22-102-SB-5	0.018		0.018	0.02	159	0.63		100	no
1,2,3-Trichlorobenzene	87-61-6	B22-060-SB-1	0.0015	J	0.0015	0.002	159	0.63		93	no
1,2,4,5-Tetrachlorobenzene	95-94-3	B22-097-SB-1	0.1		0.023	0.06	142	1.41		35	no
1,2,4-Trichlorobenzene	120-82-1	B22-TP-4-3	0.089	J	0.077	0.08	159	1.26	110	26	no
1,2-Dichlorobenzene	95-50-1	B22-TP-2-1 & B22-TP-1-3	0.15	J	0.086	0.13	159	1.89		930	no
1,2-Dichloroethane	107-06-2	B21-014-SB-8	0.0011	J	0.0011	0.001	159	0.63	2	14	no
1,4-Dichlorobenzene	106-46-7	B22-TP-2-1	1.4		0.0093	0.43	159	6.29	11	2,500	no
2,4-Dimethylphenol	105-67-9	B22-119-SB-9	0.96		0.014	0.24	141	4.26		1,600	no
2-Butanone (MEK)	78-93-3	B22-TP-5-5	0.42	J	0.0021	0.04	159	18.24		19,000	no
2-Chloronaphthalene	91-58-7	B22-026-SB-9	0.06	J	0.051	0.06	142	1.41		6,000	no
2-Hexanone	591-78-6	B22-110-SB-1	0.019		0.0023	0.01	159	1.26		130	no
2-Methylnaphthalene	91-57-6	B22-152-SB-6	66.1		0.0016	1.06	193	82.90		300	no
2-Methylphenol	95-48-7	B22-119-SB-9	1.5		0.03	0.77	141	1.42		4,100	no
3,3'-Dichlorobenzidine	91-94-1	B21-049-SB-5	0.019	J	0.019	0.02	142	0.70	5.1		no
4-Methyl-2-pentanone (MIBK)	108-10-1	B22-110-SB-1	0.0069	J	0.0069	0.007	159	0.63		14,000	no
4-Nitroaniline	100-01-6	B22-112-SB-1	0.69		0.69	0.69	142	0.70	110	330	no
Acenaphthene	83-32-9	B22-119H-SB-11	63.1		0.00049	0.86	193	83.42		4,500	no
Acenaphthylene	208-96-8	B22-149-SB-8	8		0.00095	0.30	193	86.53			no
Acetone	67-64-1	B22-TP-6-3	0.7	J	0.0037	0.11	159	50.94		67,000	no
Acetophenone	98-86-2	B22-110-SB-1	1.9		0.02	0.28	142	8.45		12,000	no
Aluminum	7429-90-5	B21-023-SB-5	53,100		465	18,624	143	100.00		110,000	no
Anthracene	120-12-7	B22-119H-SB-11	232		0.00081	2.04	193	91.19		23,000	no
Antimony	7440-36-0	B22-176-SB-8	5.7		1.7	2.93	143	4.90		47	no
Aroclor 1242	53469-21-9	B22-153-SB-1	1.01		0.028	0.44	122	2.46	0.95		YES (C)
Aroclor 1248	12672-29-6	B22-032-SB-1	14.9		0.024	1.09	122	14.75	0.95		YES (C)
Aroclor 1254	11097-69-1	B22-174-SB-1	6.63		0.0287	0.50	122	15.57	0.97	1.5	YES (C/NC)

Table 10 - Sub-Parcel B22-2 COPC Screening Analysis

Parameter	CAS#	Location of Max Result	Max Detection (mg/kg)	Final Flag	Min Detection (mg/kg)	Average Detection (mg/kg)	Total Samples	Frequency of Detection (%)	Cancer TR=1E-06 (mg/kg)	Non-Cancer HQ=0.1 (mg/kg)	COPC?
Aroclor 1260	11096-82-5	B21-032-SB-1	3.8		0.0272	0.89	122	6.56	0.99		YES (C)
Arsenic	7440-38-2	B22-148-SB-6	40.8		2.1	8.62	164	87.80	3	48	YES (C)
Barium	7440-39-3	B22-176-SB-8	918		3.7	235	143	100.00		22,000	no
Benz[a]anthracene	56-55-3	B22-119H-SB-11	305		0.0016	3.25	194	92.78	21		YES (C)
Benzaldehyde	100-52-7	B22-023-SB-1	0.49		0.017	0.10	126	28.57	820	12,000	no
Benzene	71-43-2	B22-119-SB-9	3.9	J	0.0019	0.31	159	9.43	5.1	42	no
Benzo[a]pyrene	50-32-8	B22-119H-SB-11	252		0.00059	3.09	207	93.24	2.1	22	YES (C/NC)
Benzo[b]fluoranthene	205-99-2	B22-119H-SB-11	409		0.0012	4.54	195	95.90	21		YES (C)
Benzo[g,h,i]perylene	191-24-2	B22-119H-SB-11	54		0.00091	0.82	193	91.71			no
Benzo[k]fluoranthene	207-08-9	B22-119H-SB-11	109		0.0018	2.33	193	93.26	210		no
Beryllium	7440-41-7	B21-019-SB-2 & B21-035-SB-5	7.3		0.19	2.02	143	84.62	6,900	230	no
bis(2-Ethylhexyl)phthalate	117-81-7	B22-145-SB-1	1.8		0.014	0.16	142	35.92	160	1,600	no
Cadmium	7440-43-9	B22-102-SB-1	79.5		0.26	4.37	143	44.76	9,300	98	no
Carbazole	86-74-8	B21-050-SB-2	10.4		0.018	0.50	142	42.96			no
Carbon disulfide	75-15-0	B22-TP-3-3	1		0.002	0.13	159	13.84		350	no
Carbon tetrachloride	56-23-5	B21-014-SB-8	0.0033	J	0.0033	0.003	159	0.63	2.9	57	no
Chloroform	67-66-3	B22-149-SB-8	0.0075		0.0075	0.008	159	0.63	1.4	100	no
Chloromethane	74-87-3	B22-TP-3-1	0.0091	J	0.0091	0.009	159	0.63		46	no
Chromium	7440-47-3	B21-014-SB-8	2,570		3	552	143	100.00		180,000	no
Chromium VI	18540-29-9	B22-026-SB-1	29.5		0.82	9.32	132	5.30	6.3	350	YES (C)
Chrysene	218-01-9	B22-119H-SB-11	230		0.00043	2.66	193	95.85	2,100		no
cis-1,2-Dichloroethene	156-59-2	B22-116-SB-8.5	0.055		0.0071	0.03	159	1.26		230	no
Cobalt	7440-48-4	B22-110-SB-4	44.1		0.43	9.46	143	92.31	1,900	35	YES (NC)
Copper	7440-50-8	B22-125-SB-4	1,740		1.6	142	143	95.10		4,700	no
Cyanide	57-12-5	B21-060-SB-1	16.8	J-	0.082	1.75	142	50.00		120	no
Cyclohexane	110-82-7	B22-148-SB-6	0.092		0.0041	0.05	159	1.26		2,700	no
Dibenz[a,h]anthracene	53-70-3	B22-119H-SB-11	26.1		0.0014	0.39	195	81.03	2.1		YES (C)
Diethylphthalate	84-66-2	B22-120-SB-1	0.17		0.15	0.16	142	1.41		66,000	no
Di-n-butylphthalate	84-74-2	B21-059-SB-1	2.6		0.021	0.47	142	5.63		8,200	no
Di-n-ocytlphthalate	117-84-0	B22-110-SB-1	0.27		0.023	0.10	142	4.23		820	no

#### Table 10 - Sub-Parcel B22-2 COPC Screening Analysis

Parameter	CAS#	Location of Max Result	Max Detection (mg/kg)	Final Flag	Min Detection (mg/kg)	Average Detection (mg/kg)	Total Samples	Frequency of Detection (%)	Cancer TR=1E-06 (mg/kg)	Non-Cancer HQ=0.1 (mg/kg)	сорс?
Ethylbenzene	100-41-4	B22-153-SB-4	0.18	J	0.0013	0.04	159	7.55	25	2,000	no
Fluoranthene	206-44-0	B22-119H-SB-11	1,490		0.0012	11.2	193	96.37		3,000	no
Fluorene	86-73-7	B22-119H-SB-11	140		0.00069	1.48	193	84.46		3,000	no
Indeno[1,2,3-c,d]pyrene	193-39-5	B22-119H-SB-11	61.4		0.0012	0.92	193	90.16	21		YES (C)
Iron	7439-89-6	B22-100-SB-1	246,000		1,080	85,856	143	100.00		82,000	YES (NC)
Isopropylbenzene	98-82-8	B22-TP-5-5	0.34	J	0.0019	0.09	159	6.92		990	no
Lead^	7439-92-1	B22-026-SB-1	6,870		2.6	279	143	97.20		800	YES (NC)
Manganese	7439-96-5	B21-022-SB-9	62,300		26.9	15,526	146	100.00		2,600	YES (NC)
Mercury	7439-97-6	B22-110-SB-1	10.2		0.0024	0.28	142	77.46		35	no
Methyl Acetate	79-20-9	B22-TP-4-1	3.4	J	0.0014	0.46	159	24.53		120,000	no
Methyl tert-butyl ether (MTBE)	1634-04-4	B22-119G-SB-10	0.0013	J	0.0013	0.001	159	0.63	210	6,400	no
Naphthalene	91-20-3	B22-119-SB-10	2,040		0.0017	14.0	194	86.60	8.6	59	YES (C/NC)
Nickel	7440-02-0	B22-148-SB-6	3,320		1.1	64.9	143	93.01	64,000	2,200	YES (NC)
N-Nitrosodiphenylamine	86-30-6	B21-053-SB-2	0.27	J	0.21	0.24	142	1.41	470		no
PCBs (total)*	1336-36-3	B22-028E-SB-1	203		0.024	11.1	122	63.11	0.94		YES (C)
Pentachlorophenol	87-86-5	B22-149-SB-8	0.073	J	0.058	0.07	141	1.42	4	280	no
Phenanthrene	85-01-8	B22-119H-SB-11	1,890		0.00074	12.9	193	96.89			no
Phenol	108-95-2	B22-119-SB-9	1.1		0.019	0.11	141	13.48		25,000	no
Pyrene	129-00-0	B22-119H-SB-11	1,090		0.0013	8.41	193	95.85		2,300	no
Selenium	7782-49-2	B21-033-SB-2.5	6.5		2.3	3.64	143	13.99		580	no
Silver	7440-22-4	B21-033-SB-2.5	96.4		0.45	16.0	143	31.47		580	no
Styrene	100-42-5	B22-110-SB-1	0.065		0.0013	0.03	159	2.52		3,500	no
Tetrachloroethene	127-18-4	B22-099-SB-1	0.014		0.0044	0.009	159	1.26	100	39	no
Thallium	7440-28-0	B21-014-SB-8	178		5	37.5	145	15.17		1.2	YES (NC)
Toluene	108-88-3	B22-119-SB-9	1.4	J	0.0015	0.10	159	11.32		4,700	no
trans-1,2-Dichloroethene	156-60-5	B22-116-SB-8.5	0.0035	J	0.0035	0.004	159	0.63		2,300	no
Trichloroethene	79-01-6	B22-112-SB-4	4.3		0.0073	0.73	159	3.77	6	1.9	YES (NC)
Vanadium	7440-62-2	B21-013-SB-5	13,400		6.6	1,243	143	100.00		580	YES (NC)
Vinyl chloride	75-01-4	B22-116-SB-8.5	0.014		0.014	0.01	159	0.63	1.7	37	no
Xylenes	1330-20-7	B22-153-SB-4	0.96		0.0046	0.20	159	9.43		250	no
Zinc	7440-66-6	B22-110-SB-4	9,230		1.2	663	143	95.10		35,000	no

J: The positive result reported for this analyte is a quantitative estimate.

COPC = Constituent of Potential Concern

 $TR = Target \ Risk \qquad \qquad C = Compound \ was \ identified \ as \ a \ cancer \ COPC \\ HQ = Hazard \ Quotient \qquad \qquad NC = Compound \ was \ identified \ as \ a \ non-cancer \ COPC$ 

J-: The positive result reported for this analyte is a quantitative estimate but may be biased low.

<sup>\*</sup>PCBs (total) include the sum of all detected aroclor mixtures, including those without regional screening levels (e.g. Aroclor 1262, Aroclor 1268) which are not displayed.

<sup>^</sup>The COPC screening level for lead was not adjusted to the HQ=0.1 because lead is not assessed in the SLRA. The 800 mg/kg PAL is relevant to the Adult Lead Model procedure.

# Table 11 - Sub-Parcel B22-2 Assessment of Lead

Exposure Unit	Surface/Sub-Surface	Arithmetic Mean (mg/kg)
Site-Wide EU (45.0 ac.)	Surface	294
	Sub-Surface	233
	Pooled	262

ALM Risk Levels				
Soil Concentration	Probability of Blood Concentration of 10 ug/dL			
2,518 mg/kg	5%			
3,216 mg/kg	10%			

#### Table 12 - Sub-Parcel B22-2 Soil Exposure Point Concentrations

			Site-Wide EU (45.0 ac.)						
			EPCs - Surface S	EPCs - Surface Soils		e Soils	EPCs - Pooled Soils		
Parameter	Cancer COPC Screening Level (mg/kg)	Non-Cancer COPC Screening Level (mg/kg)	ЕРС Туре	EPC (mg/kg)	ЕРС Туре	EPC (mg/kg)	ЕРС Туре	EPC (mg/kg)	
Arsenic	3.00	48.0	95% GROS Approximate Gamma UCL	8.04	KM H-UCL	9.39	95% GROS Approximate Gamma UCL	8.51	
Chromium VI	6.30	350	95% KM (t) UCL	2.34	95% KM (t) UCL	0.32	95% KM (t) UCL	1.18	
Cobalt	1,900	35.0	95% KM Approximate Gamma UCL	9.84	95% KM Approximate Gamma UCL	11.0	95% KM Approximate Gamma UCL	9.82	
Iron		82,000	95% Student's-t UCL	104,274	95% Chebyshev (Mean, Sd) UCL	111,478	95% Chebyshev (Mean, Sd) UCL	108,513	
Manganese		2,600	95% Approximate Gamma UCL	19,331	95% Approximate Gamma UCL	20,344	95% Approximate Gamma UCL	18,481	
Nickel	64,000	2,200	KM H-UCL	57.1	95% KM (Chebyshev) UCL	47.0	KM H-UCL	46.8	
PCBs (total)	0.94		95% KM (Chebyshev) UCL	8.83	95% KM (Chebyshev) UCL	0.66	95% KM (Chebyshev) UCL	6.52	
Aroclor 1254	NE	1.50	KM H-UCL	0.07	N/A	N/A	KM H-UCL	0.05	
Thallium		1.20	95% KM (t) UCL	12.7	95% KM Approximate Gamma UCL	18.7	95% KM Approximate Gamma UCL	13.7	
Vanadium		580	95% Approximate Gamma UCL	1,220	95% Chebyshev (Mean, Sd) UCL	2,680	95% Chebyshev (Mean, Sd) UCL	1,911	
Benz[a]anthracene	21.0		95% KM Approximate Gamma UCL	0.68	95% KM (Chebyshev) UCL	15.4	95% KM (Chebyshev) UCL	10.2	
Benzo[a]pyrene	2.10	22.0	95% KM Approximate Gamma UCL	0.59	95% KM (Chebyshev) UCL	12.7	95% KM (Chebyshev) UCL	8.74	
Benzo[b]fluoranthene	21.0		95% KM Approximate Gamma UCL	1.33	95% KM (Chebyshev) UCL	20.9	95% KM (Chebyshev) UCL	14.0	
Dibenz[a,h]anthracene	2.10		95% KM Approximate Gamma UCL	0.11	KM H-UCL	0.69	KM H-UCL	0.39	
Indeno[1,2,3-c,d]pyrene	21.0		95% KM Approximate Gamma UCL	0.26	KM H-UCL	3.16	KM H-UCL	1.54	
Naphthalene	8.60	59.0	KM H-UCL	0.33	95% KM (Chebyshev) UCL	91.4	95% KM (Chebyshev) UCL	59.6	

### **Bold indicates EPC higher than lowest COPC Screening Level**

COPC = Constituent of Potential Concern

NE = Not Evaluated

N/A = No Detections

# Table 13 - Sub-Parcel B22-2 Surface Soils Composite Worker Risk Ratios

		Site-Wide EU (45.0 ac.)						
			Composite Worker					
			RSLs	(mg/kg)	Risk 1	Ratios		
Parameter	Target Organs	EPC (mg/kg)	Cancer	Non-Cancer	Risk	HQ		
Arsenic	Cardiovascular; Dermal	8.04	3.00	480	2.7E-06	0.02		
Chromium VI	Respiratory	2.34	6.30	3,500	3.7E-07	0.0007		
Cobalt	Thyroid	9.84	1,900	350	5.2E-09	0.03		
Iron	Gastrointestinal	104,274		820,000		0.1		
Manganese	Nervous	19,331		26,000		0.7		
Nickel	Body Weight	57.1	64,000	22,000	8.9E-10	0.003		
PCBs (total)		8.83	0.94		9.4E-06			
Aroclor 1254	Dermal; Immune; Ocular	0.07	NE	15.0		0.005		
Thallium	Dermal	12.7		12.0		1		
Vanadium	Dermal	1,220		5,800		0.2		
Benz[a]anthracene		0.68	21.0		3.2E-08			
Benzo[a]pyrene	Developmental	0.59	2.10	220	2.8E-07	0.003		
Benzo[b]fluoranthene		1.33	21.0		6.3E-08			
Dibenz[a,h]anthracene		0.11	2.10		5.2E-08			
Indeno[1,2,3-c,d]pyrene		0.26	21.0		1.2E-08			
Naphthalene	Nervous; Respiratory	0.33	8.60	590	3.8E-08	0.0006		
					1E-05	<b>\</b>		

RSLs were obtained from the EPA Regional Screening Levels at https://epa-prgs.ornl.gov/cgi-bin/chemicals/csl\_search

NE = Not Evaluated

	Body Weight	0
	Cardiovascular	0
	Dermal	1
	Developmental	0
Total HI	Gastrointestinal	0
Total HI	Immune	0
	Nervous	1
	Ocular	0
	Respiratory	0
	Thyroid	0
	•	·

# Table 14 - Sub-Parcel B22-2 Sub-Surface Soils Composite Worker Risk Ratios

			Site-	Site-Wide EU (45.0 ac.)				
			Composite Worker					
			RSLs	(mg/kg)	Risk 1	Ratios		
Parameter	Target Organs	EPC (mg/kg)	Cancer	Non-Cancer	Risk	НQ		
Arsenic	Cardiovascular; Dermal	9.39	3.00	480	3.1E-06	0.02		
Chromium VI	Respiratory	0.32	6.30	3,500	5.1E-08	0.00009		
Cobalt	Thyroid	11.0	1,900	350	5.8E-09	0.03		
Iron	Gastrointestinal	111,478		820,000		0.1		
Manganese	Nervous	20,344		26,000		0.8		
Nickel	Body Weight	47.0	64,000	22,000	7.3E-10	0.002		
PCBs (total)		0.66	0.94		7.0E-07			
Aroclor 1254	Dermal; Immune; Ocular	N/A	NE	15.0				
Thallium	Dermal	18.7		12.0		2		
Vanadium	Dermal	2,680		5,800		0.5		
Benz[a]anthracene		15.4	21.0		7.3E-07			
Benzo[a]pyrene	Developmental	12.7	2.10	220	6.0E-06	0.06		
Benzo[b]fluoranthene		20.9	21.0		1.0E-06			
Dibenz[a,h]anthracene		0.69	2.10		3.3E-07			
Indeno[1,2,3-c,d]pyrene		3.16	21.0		1.5E-07			
Naphthalene	Nervous; Respiratory	91.4	8.60	590	1.1E-05	0.2		
					2E-05	<b>\</b>		

RSLs were obtained from the EPA Regional Screening Levels at https://epa-prgs.ornl.gov/cgi-bin/chemicals/csl\_search

NE = Not EvaluatedN/A = No Detections

	Body Weight	0
	Cardiovascular	0
	Dermal	2
	Developmental	0
Total HI	Gastrointestinal	0
Total HI	Immune	0
	Nervous	1
	Ocular	0
	Respiratory	0
	Thyroid	0

# Table 15 - Sub-Parcel B22-2 Pooled Soils Composite Worker Risk Ratios

		Wide EU (4	45.0 ac.)				
			Composite Worker				
			RSLs	(mg/kg)	Risk l	Ratios	
Parameter	Target Organs	EPC (mg/kg)	Cancer	Non-Cancer	Risk	HQ	
Arsenic	Cardiovascular; Dermal	8.51	3.00	480	2.8E-06	0.02	
Chromium VI	Respiratory	1.18	6.30	3,500	1.9E-07	0.0003	
Cobalt	Thyroid	9.82	1,900	350	5.2E-09	0.03	
Iron	Gastrointestinal	108,513		820,000		0.1	
Manganese	Nervous	18,481		26,000		0.7	
Nickel	Body Weight	46.8	64,000	22,000	7.3E-10	0.002	
PCBs (total)		6.52	0.94		6.9E-06		
Aroclor 1254	Dermal; Immune; Ocular	0.05	NE	15.0		0.003	
Thallium	Dermal	13.7		12.0		1	
Vanadium	Dermal	1,911		5,800		0.3	
Benz[a]anthracene		10.2	21.0		4.9E-07		
Benzo[a]pyrene	Developmental	8.74	2.10	220	4.2E-06	0.04	
Benzo[b]fluoranthene		14.0	21.0		6.7E-07		
Dibenz[a,h]anthracene		0.39	2.10		1.9E-07		
Indeno[1,2,3-c,d]pyrene		1.54	21.0		7.3E-08		
Naphthalene	Nervous; Respiratory	59.6	8.60	590	6.9E-06	0.1	
					2E-05	<b>\</b>	

RSLs were obtained from the EPA Regional Screening Levels at https://epa-prgs.ornl.gov/cgi-bin/chemicals/csl\_search

NE = Not Evaluated

	Body Weight	0
	Cardiovascular	0
	Dermal	1
	Developmental	0
Total HI	Gastrointestinal	0
Total HI	Immune	0
	Nervous	1
	Ocular	0
	Respiratory	0
	Thyroid	0

### Table 16 - Sub-Parcel B22-2 Surface Soils Construction Worker Risk Ratios

25	Day	Site-Wide EU (45.0 ac.)					
	1		Construction Worker				
			SSLs	(mg/kg)	Risk 1	Ratios	
Parameter	Target Organs	EPC (mg/kg)	Cancer	Non-Cancer	Risk	HQ	
Arsenic	Cardiovascular; Dermal	8.04	151	965	5.3E-08	0.008	
Chromium VI	Respiratory	2.34	216	8,011	1.1E-08	0.0003	
Cobalt	Thyroid	9.84	51,228	9,561	1.9E-10	0.001	
Iron	Gastrointestinal	104,274		2,405,413		0.04	
Manganese	Nervous	19,331		42,305		0.5	
Nickel	Body Weight	57.1	1,773,268	39,245	3.2E-11	0.001	
PCBs (total)		8.83	29.7		3.0E-07		
Aroclor 1254	Dermal; Immune; Ocular	0.07	NE	74.8		0.0009	
Thallium	Dermal	12.7		137		0.09	
Vanadium	Dermal	1,220		16,033		0.08	
Benz[a]anthracene		0.68	1,189		5.7E-10		
Benzo[a]pyrene	Developmental	0.59	163	31.2	3.6E-09	0.02	
Benzo[b]fluoranthene		1.33	1,614		8.2E-10		
Dibenz[a,h]anthracene		0.11	178		6.2E-10		
Indeno[1,2,3-c,d]pyrene		0.26	1,704		1.5E-10		
Naphthalene	Nervous; Respiratory	0.33	62.1	94.2	5.3E-09	0.004	
					4E-07	<b>→</b>	

SSLs calculated using equations in the EPA Supplemental Guidance dated 2002 <u>Guidance Equation Input Assumptions:</u>

5 cars/day (2 tons/car)

5 trucks/day (20 tons/truck)

3 meter source depth thickness

NE = Not Evaluated

	Body Weight	0
	Cardiovascular	0
	Dermal	0
	Developmental	0
Total HI	Gastrointestinal	0
Total III	Immune	0
	Nervous	0
	Ocular	0
	Respiratory	0
	Thyroid	0

### Table 17 - Sub-Parcel B22-2 Sub-Surface Soils Construction Worker Risk Ratios

25	Day		Site-V	Wide EU (	45.0 ac.)				
			Construction Worker						
			SSLs	(mg/kg)	Risk	Ratios			
Parameter	Target Organs	EPC (mg/kg)	Cancer	Non-Cancer	Risk	HQ			
Arsenic	Cardiovascular; Dermal	9.39	151	965	6.2E-08	0.01			
Chromium VI	Respiratory	0.32	216	8,011	1.5E-09	0.00004			
Cobalt	Thyroid	11.0	51,228	9,561	2.1E-10	0.001			
Iron	Gastrointestinal	111,478		2,405,413		0.05			
Manganese	Nervous	20,344		42,305		0.5			
Nickel	Body Weight	47.0	1,773,268	39,245	2.7E-11	0.001			
PCBs (total)		0.66	29.7		2.2E-08				
Aroclor 1254	Dermal; Immune; Ocular	N/A	NE	74.8					
Thallium	Dermal	18.7		137		0.1			
Vanadium	Dermal	2,680		16,033		0.2			
Benz[a]anthracene		15.4	1,189		1.3E-08				
Benzo[a]pyrene	Developmental	12.7	163	31.2	7.8E-08	0.4			
Benzo[b]fluoranthene		20.9	1,614		1.3E-08				
Dibenz[a,h]anthracene		0.69	178		3.9E-09				
Indeno[1,2,3-c,d]pyrene		3.16	1,704		1.9E-09				
Naphthalene	Nervous; Respiratory	91.4	62.1	94.2	1.5E-06	1			
					2E-06	<b>\</b>			

SSLs calculated using equations in the EPA Supplemental Guidance dated 2002 Guidance Equation Input Assumptions:

5 cars/day (2 tons/car)

5 trucks/day (20 tons/truck)

3 meter source depth thickness

NE = Not Evaluated

N/A = No Detections

	Body Weight	0
	Cardiovascular	0
	Dermal	0
	Developmental	0
Total HI	Gastrointestinal	0
Total HI	Immune	0
	Nervous	1
	Ocular	0
	Respiratory	1
	Thyroid	0

### Table 18 - Sub-Parcel B22-2 Pooled Soils Construction Worker Risk Ratios

25	Day		Site-Wide EU (45.0 ac.)								
			Construction Worker								
			SSLs	(mg/kg)	Risk 1	Ratios					
Parameter	Target Organs	EPC (mg/kg)	Cancer	Non-Cancer	Risk	HQ					
Arsenic	Cardiovascular; Dermal	8.51	151	965	5.6E-08	0.009					
Chromium VI	Respiratory	1.18	216	8,011	5.5E-09	0.0001					
Cobalt	Thyroid	9.82	51,228	9,561	1.9E-10	0.001					
Iron	Gastrointestinal	108,513		2,405,413		0.05					
Manganese	Nervous	18,481		42,305		0.4					
Nickel	Body Weight	46.8	1,773,268	39,245	2.6E-11	0.001					
PCBs (total)		6.52	29.7		2.2E-07						
Aroclor 1254	Dermal; Immune; Ocular	0.05	NE	74.8		0.0007					
Thallium	Dermal	13.7		137		0.1					
Vanadium	Dermal	1,911		16,033		0.1					
Benz[a]anthracene		10.2	1,189		8.6E-09						
Benzo[a]pyrene	Developmental	8.74	163	31.2	5.4E-08	0.3					
Benzo[b]fluoranthene		14.0	1,614		8.7E-09						
Dibenz[a,h]anthracene		0.39	178		2.2E-09						
Indeno[1,2,3-c,d]pyrene		1.54	1,704		9.0E-10						
Naphthalene	Nervous; Respiratory	59.6	62.1	94.2	9.6E-07	0.6					
					1E-06	<b>\</b>					

SSLs calculated using equations in the EPA Supplemental Guidance dated 2002 <u>Guidance Equation Input Assumptions:</u>

5 cars/day (2 tons/car)

5 trucks/day (20 tons/truck)

3 meter source depth thickness

NE = Not Evaluated

	Body Weight	0
	Cardiovascular	0
	Dermal	0
	Developmental	0
Total HI	Gastrointestinal	0
Total HI	Immune	0
	Nervous	1
	Ocular	0
	Respiratory	1
	Thyroid	0

"

# APPENDIX A

11



November 2, 2020

Maryland Department of Environment 1800 Washington Boulevard Baltimore MD, 21230

Attention:

Ms. Barbara Brown

Subject:

Request to Enter Temporary CHS Review

Tradepoint Atlantic Parcel B22-2

Dear Ms. Brown:

The conduct of any environmental assessment and cleanup activities on the Tradepoint Atlantic property, as well as any associated development, is subject to the requirements outlined in the following agreements:

- Administrative Consent Order (ACO) between Tradepoint Atlantic (formerly Sparrows Point Terminal, LLC) and the Maryland Department of the Environment (effective September 12, 2014); and
- Settlement Agreement and Covenant Not to Sue (SA) between Tradepoint Atlantic (formerly Sparrows Point Terminal, LLC) and the United States Environmental Protection Agency (effective November 25, 2014).

On September 11, 2014, Tradepoint Atlantic submitted an application to the Maryland Department of the Environment's (Department) Voluntary Cleanup Program (VCP).

In consultation with the Department, Tradepoint Atlantic affirms that it desires to accelerate the assessment, remediation and redevelopment of certain sub-parcels within the larger site due to current market conditions. To that end, the Department and Tradepoint Atlantic agree that the Controlled Hazardous Substance (CHS) Act (Section 7-222 of the Environment Article) and the CHS Response Plan (COMAR 26.14.02) shall serve as the governing statutory and regulatory authority for completing the development activities on Sub-Parcel B22-2 and complement the statutory requirements of the Voluntary Cleanup Program (Section 7-501 of the Environment Article). Upon submission of a Site Response and Development Work Plan and completion of the remedial activities for the sub-parcel, the Department shall issue a "No Further Action" letter upon a recordation of an environmental covenant describing any necessary land use controls for the specific sub-parcel. At such time that all the sub-parcels within the larger parcel have completed remedial activities, Tradepoint Atlantic shall submit to the Department a request for issuing a Certificate of Completion (COC) as well as all pertinent information concerning completion of remedial activities conducted on the parcel. Once the VCP has completed its review of the



submitted information it shall issue a COC for the entire parcel described in Tradepoint Atlantic's VCP application.

Alternatively, Tradepoint Atlantic or other entity may elect to submit an application for a specific subparcel and submit it to the VCP for review and acceptance. If the application is received after the cleanup and redevelopment activities described in this work plan are implemented and a No Further Action letter is issued by the Department pursuant to the CHS Act, the VCP shall prepare a No Further Requirements Determination for the sub-parcel.

If Tradepoint Atlantic or other entity has not carried out cleanup and redevelopment activities described in the work plan, the cleanup and redevelopment activities may be conducted under the oversight authority of either the VCP or the CHS Act, so long as those activities comport with this work plan.

Engineering and institutional controls approved as part of this Site Response and Development Work Plan shall be described in documentation submitted to the Department demonstrating that the exposure pathways on the sub-parcel are addressed in a manner that protects public health and the environment. This information shall support Tradepoint Atlantic's request for the issuance of a COC for the larger parcel.

Please do not hesitate to contact Tradepoint Atlantic for further information.

Thank you,

Peter Haid

Vice President Environmental TRADEPOINT ATLANTIC 1600 Sparrows Point Boulevard Baltimore, Maryland 21219 T 443.649.5055 C 732.841.7935 phaid@tradepointatlantic.com

, ,, ,, ,,

n n

APPENDIX B

11

" "

"
"
"

" "

11



Boring ID: B21-060-SB

(page 1 of 1)

Client : Tradepoint Atlantic ARM Project No. : 150300M-19-3

Project Description : Sparrows Point - Parcel B21 Site Location : Sparrows Point, MD

: Green Services, Inc.

ARM Representative : M. Kedenburg
Checked by : M. Replogle, E.I.T.

Driller : Don Marchese

**Drilling Company** 

Drilling Equipment : Geoprobe 7822DT

Date : 7/25/18
Weather : Cloudy 80s

Northing (US ft) : 571173.37 Easting (US ft) : 1460169.80

			(page 1	···			
Depth (ft.)	% Recovery	PID Reading (PPM)	Sample No/Interval		DESCRIPTION	USCS	REMARKS
0-			I	1 (0 41) 0 :	ND W ODAYEL C		
		-	B21-060-SB-1	(0-4') SA moist, da	ND with GRAVEL, fine to medium, dense, slightly ark brown to black, no plasticity, no cohesion		
		6.2				O.W.	
	80	12.2				SW	
-		13.5	B21-060-SB-4				
5		0.4		(4-10') SI wet at 7'	LAG GRAVEL, coarse, pale gray, loose, moist to bgs, no plasticity, no cohesion		
		-					
		-				0.0	
	60	0.2				GP	Wet at 7' bgs
-		0.2					
10		0.5					
10			•	End of bo	oring		

Total Borehole Depth: 10' bgs. Terminated due to water



Boring ID: B22-033-SB/PZ

(page 1 of 1)

Client : Tradepoint Atlantic ARM Project No. : 150300M-20-3

Project Description : Sparrows Point - Parcel B22 Site Location : Sparrows Point, MD

: A. Berenbrok-Niblett

ARM Representative : L. Perrin

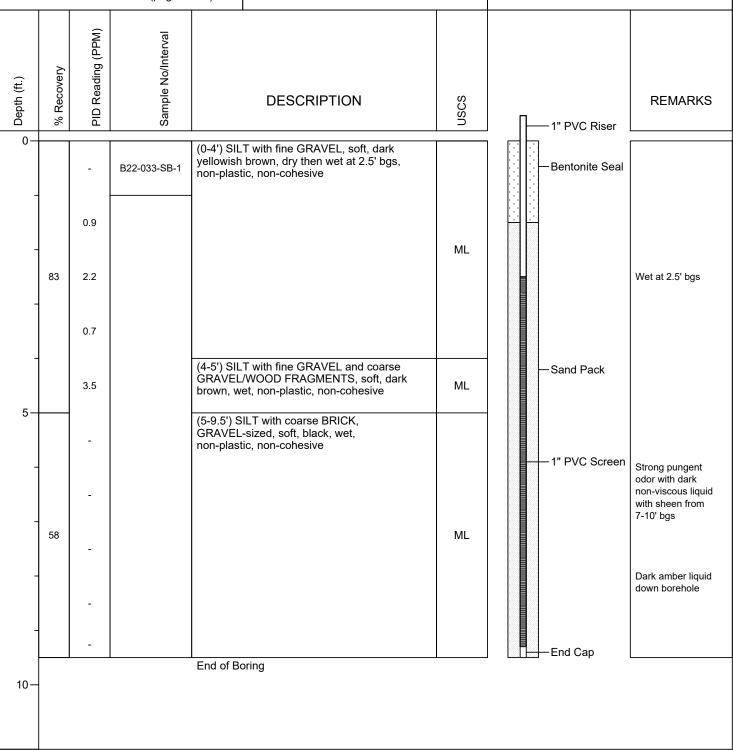
Checked by : M. Replogle, EIT
Drilling Company : Green Services, Inc.

Driller

Drilling Equipment : Geoprobe 7782DT

Soil Boring Installation Date : 5/24/2016
Piezometer Installation Date : 5/25/2016
Casing/Riser/Screen Type : PVC
Borehole Diameter : 2.25"
Riser/Screen Diameter : 1"

Northing (US ft) : 570,370.05
Easting (US ft) : 1,461,244.20
48-Hr DTW : 4.41' TOC
No LNAPL or DNAPL detected at 0 or 48 hours



Boring terminated at 9.5' bgs due to refusal, water and piezometer installation

TOC: Top of PVC casing DTW: Depth to water bgs: Below ground surface AMSL: Above mean sea level Riser Stickup: 2.69' Riser: 0 - 2.5' bgs

Screen: 2.5 - 9.5' bgs [Slot Size: 0.010"] Sand Pack: 1.5 - 9.5' bgs [Grain Size: WG #1] Bentonite Seal: 0 - 1.5' bgs [Grain Size: 0-0.5' bgs granular,

0.5-1' bgs chips, 1-1.5' bgs granular]



Boring ID: B22-034-SB/PZ

(page 1 of 1)

Client : Tradepoint Atlantic ARM Project No. : 150300M-20-3

Project Description : Sparrows Point - Parcel B22 Site Location : Sparrows Point, MD

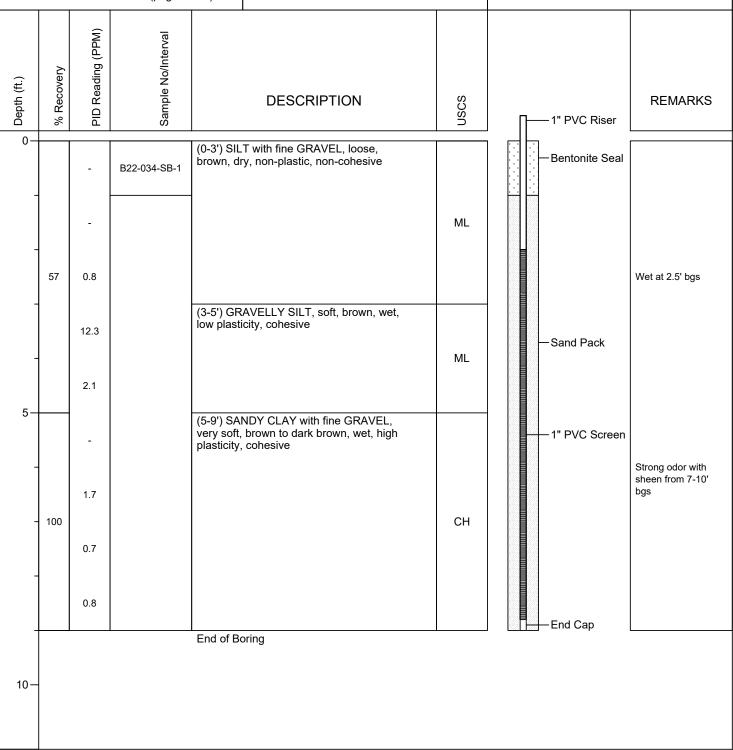
ARM Representative : L. Perrin

Checked by : M. Replogle, EIT
Drilling Company : Green Services, Inc.
Driller : Don Marchese

Drilling Equipment : Geoprobe 7782DT

Soil Boring Installation Date : 5/25/2016
Piezometer Installation Date : 5/25/2016
Casing/Riser/Screen Type : PVC
Borehole Diameter : 2.25"
Riser/Screen Diameter : 1"

Northing (US ft) : 570,352.17
Easting (US ft) : 1,461,250.85
48-Hr DTW : 5.29' TOC
No LNAPL or DNAPL detected at 0 or 48 hours



Boring terminated at 9' bgs due to refusal, water and piezometer installation

TOC: Top of PVC casing DTW: Depth to water bgs: Below ground surface AMSL: Above mean sea level Riser Stickup: 2.88' Riser: 0 - 2' bgs

Screen: 2 - 9' bgs [Slot Size: 0.010"]
Sand Pack: 1 - 9' bgs [Grain Size: WG #1]

Bentonite Seal: 0 - 1' bgs [Grain Size: 0-0.5' bgs chips and 0.5-1' bgs

granular bentonite]



Boring ID: B22-067-SB/PZ

(page 1 of 1)

Client : Tradepoint Atlantic ARM Project No. : 150300M-20-3

Project Description : Sparrows Point - Parcel B22 Site Location : Sparrows Point, MD

ARM Representative : L. Perrin

Checked by : M. Replogle, EIT **Drilling Company** : Green Services, Inc. Driller : A. Berenbrok-Niblett

**Drilling Equipment** : Geoprobe 7782DT Soil Boring Installation Date : 5/20/2016 Piezometer Installation Date : 5/20/2016 Casing/Riser/Screen Type : PVC Borehole Diameter : 2.25" Riser/Screen Diameter : 1"

Northing (US ft) : 570,698.50 Easting (US ft) : 1,461,876.76 0-Hr DTW : 19.23' TOC 48-Hr DTW : 4.44' TOC No LNAPL or DNAPL detected at 0 or 48 hours

			, page i					NO LIV	AFL	or DNAPL detected	at 0 01 40 flours
Depth (ft.)	% Recovery	PID Reading (PPM)	Sample No/Interval		DESCRI	PTION	nscs	Π	1	−1" PVC Riser	REMARKS
0-			D00 007 0D 4	(0-4.5') S	SLAG, SAND and	I GRAVEL-sized,			• •		
_		-	B22-067-SB-1	loose, gr	ay, dry, non-plas	tic, non-cohesive					
		-									
_	40	464					GP/SP				
_		665								-Bentonite Seal	
-										201110111110 0001	
5-		637		(4.5-6') S	SLAG GRAVEL w	/ith SILT, loose,					
		-		gray and non-plas	yellowish brown tic, non-cohesive	, ary, ;	GP-GM				
_		240	B22-067-SB-7	(6-6.5') S	SANDY GRAVEL st, non-plastic, no	, loose, black,	GP/SP		•		Thin, greasy amber product
-	100	587				ry firm, greenish prown and light		• •	•		with strong odor from 6-6.5' bgs;
-				olive brow	wn from 7.5-10' b	orown and light ogs, dry, high	СН				
_		48.5		plasticity	, cohesive						
		158	B22-067-SB-10								
10 —		_		(10-19') (	CLAY, very soft,	yellowish brown, asticity, cohesive				−Sand Pack	
-				Wet to ve	iry moist, mgm pie	isticity, coriosive				ound r don	
-		-									Wet at 12' bgs
_	100	-									
		-								-1" PVC Screen	
_		-					СН			1 1 VO OCICCII	
15-											
-											
_											
_											
-				End of B	oring				este	−End Cap	
20 —											

Boring terminated at 19' bgs due to water and piezometer installation

TOC: Top of PVC casing DTW: Depth to water bgs: Below ground surface AMSL: Above mean sea level Riser Stickup: 1.69' Riser: 0 - 9' bgs

Screen: 9 - 19' bgs [Slot Size: 0.010"] Sand Pack: 7 - 19' bgs [Grain Size: WG #1]

Bentonite Seal: 0 - 7' bgs [Grain Size: 0-6.5' bgs chips and 6.5-7' bgs

granular]



Boring ID: B22-071-SB/ FM-005-PZS

(page 1 of 1)

Client : Tradepoint Atlantic
ARM Project No. : 150300M-20-3

Project Description : Sparrows Point - Parcel B22 Site Location : Sparrows Point, MD

ARM Representative : L. Perrin

Checked by : M. Replogle, E.I.T.

Drilling Company : Green Services, Inc

Driller : Kevin Pumphrey

Drilling Equipment : Geoprobe 7822DT

Soil Boring Installation Date : 5/18/2016
Piezometer Installation Date : 5/18/2016
Casing/Riser/Screen Type : PVC
Borehole Diameter : 2.25"
Riser/Screen Diameter : 1"

Northing (US ft) : 571,153.02
Easting (US ft) : 1,460,687.93
0-Hr DTW : 11.00' TOC
24-Hr DTW : 11.00' TOC
No LNAPL or DNAPL detected at 0 or 24 hours

			(page 1					INO LIV	APL or DNAPL detected	at 0 or 24 nours
Depth (ft.)	% Recovery	PID Reading (PPM)	Sample No/Interval		DESCRIPTION		nscs	Π		REMARKS
0-		-	B22-071-SB-1	(0-3') SIL	LT, soft, brown, dry, non-pla	istic,			•	
-		1.6					ML		⊢Bentonite seal	
-	80	2.4							•	
-		2.9	B22-071-SB-4	(3-4') SIL plasticity	LT, firm, yellowish brown, dr , cohesive	ry, low	ML		: 1" PVC Riser	
		0.6		(4-5') SL loose, no	AG, GRAVEL and SAND-sion-plastic, non-cohesive	ized,	GP/SP			Some white coating
5-		-		(5-10') S yellowish non-cohe	LAG, GRAVEL, loose, gray n red, dry to wet, non-plastion esive	to C,				ocag
		-								
	50	0.3					GW		—Sand Pack	
		0.3							Julia i dok	
10-		0.3								Wet at 10' bgs
10-		-		(10-16') i loose, gr	SLAG, GRAVEL and SAND ray, wet, non-plastic, non-co	)-sized, ohesive			1" PVC Screen	Wet at 10 bgs
		-								
	27	-					CD/CD			
		0.0					GP/SP			Product present at
15—		0.0								14.8' bgs, no odor noted, oily feel, brownish-red
	50	0.0							End Cap	
				End of b	oring				·	

Boring terminated due to refusal at 16' bgs and water

TOC: Top of PVC casing DTW: Depth to water bgs: Below ground surface AMSL: Above mean sea level Riser Stickup: 1.08' Riser: 0 - 6' bgs

Screen: 6 - 16' bgs [Slot Size: 0.010"] Sand Pack: 4 - 16' bgs [Grain Size: WG #1]

Bentonite Seal: 0 - 4' bgs [Grain Size: 0-0.5' bgs granular, 0.5-3.5' bgs

chips, 3.5-4' bgs granular]



Boring ID: B22-106-SB/PZ

(page 1 of 1)

Client : Tradepoint Atlantic
ARM Project No. : 150300M-20-3

Project Description : Sparrows Point - Parcel B22 Site Location : Sparrows Point, MD

ARM Representative : L. Perrin

Checked by : M. Replogle, EIT
Drilling Company : Green Services, Inc.
Driller : Don Marchese

Drilling Equipment : Geoprobe 7782DT

Soil Boring Installation Date : 5/25/2016
Piezometer Installation Date : 5/25/2016
Casing/Riser/Screen Type : PVC
Borehole Diameter : 2.25"
Riser/Screen Diameter : 1"

Northing (US ft) : 570,437.30
Easting (US ft) : 1,461,400.00
48-Hr DTW : 3.58' TOC
No LNAPL or DNAPL detected at 0 or 48 hours

			(page 1	of 1)					
Depth (ft.)	% Recovery	PID Reading (PPM)	Sample No/Interval		DESCRIPTION	USCS	П		REMARKS
0-				(0-1') CO	NCRETE, loose, white, dry,			──1" PVC Riser	
_		-	B22-106-SB-1	non-plast	tic, non-cohesive	NA			
_	80	77.1 6.7		firm, olive	AY with trace SAND, very soft to e yellow, very moist to dry then st 7.5-9.8' bgs, high plasticity,			Bentonite Se	al
_	80	1.6		conesive		СН		Denionile Se	ai
5-		0.4		(5-9.8') C	CLAY, firm to very firm, greenish				
-		-		gray ther olive brow	n light yellowish brown and light wn from 7.5-10' bgs, dry, high , cohesive				
	50	5.6	B22-106-SB-8.5			СН			Wet at 10' bgs
		1.1	B22-100-3B-0.3					Sand Pack	Wet at 10 bgs
-		1.1	B22-106-SB-10						Sheen with strong odor 9.8-15' bgs
10-		-		(9.8-15')   non-plasi	SAND, loose, black, wet, tic, non-cohesive				Possible product 9.8-10' bgs
_		-						1" PVC Scre	en
_	10	-				SP			
_		-							
15		-							
15-		-		(15-17') 1	NO RECOVERY				
	0	-				-		End Co-	
-		I	1	End of B	oring		[8888] <u>- </u> 3	End Cap	
-									
-									
20 —									

Boring terminated at 17' bgs due to water and piezometer installation

TOC: Top of PVC casing DTW: Depth to water bgs: Below ground surface AMSL: Above mean sea level Riser Stickup: 3.46' Riser: 0 - 7' bgs

Screen: 7 - 17' bgs [Slot Size: 0.010"] Sand Pack: 5 - 17' bgs [Grain Size: WG #1]

Bentonite Seal: 0 - 5' bgs [Grain Size: 0-0.5' bgs chips and 0.5-5' bgs

granular]



Boring ID: B22-111-SB/PZ

(page 1 of 1)

Client : Tradepoint Atlantic ARM Project No. : 150300M-20-3

Project Description : Sparrows Point - Parcel B22 Site Location : Sparrows Point, MD

ARM Representative : L. Perrin

Checked by : M. Replogle, EIT **Drilling Company** : Green Services, Inc. Driller : Don Marchese

**Drilling Equipment** : Geoprobe 7782DT Soil Boring Installation Date : 5/25/2016 Piezometer Installation Date : 5/25/2016 Casing/Riser/Screen Type : PVC Borehole Diameter : 2.25" Riser/Screen Diameter : 1"

Northing (US ft) : 570,453.91 Easting (US ft) : 1,461,528.70 48-Hr DTW : 6.42' TOC No LNAPL or DNAPL detected at 0 or 48 hours

			(page 1	of 1)						
Depth (ft.)	% Recovery	PID Reading (PPM)	Sample No/Interval		DESCRIPTION	nscs	ſ	1		REMARKS
0-				(0-2.5') S	SILTY CLAY, hard, brownish		, ] [::]	1" P\	/C Riser	
-		0.1	B22-111-SB-1	yellow, di	ry, medium plasticity, cohesive	СН		Bento	onite Seal	
-	80	0.1								
-		0.1		(2.5-5') C yellow, di	CLAY, hard to very firm, brownish lry, high plasticity, cohesive	СН	• •			
		0.1								
5-		0.5		soft, pale	AY with trace SAND, soft to very e olive and pale greenish gray, st, high plasticity, cohesive					Very saturated clay 5-8' bgs
_		6.2				CL		—Sand	l Pack	Wet at 8' bgs
	100	9.1	B22-111-SB-8							Product with slight
_		2.5		(8-9.2') S black, we	SLAG, GRAVEL-sized, loose, et, non-plastic, non-cohesive	GP				sheen and light to moderate odor
10 —		0.6		pale olive	CLAY with trace SAND, very firm, e and pale greenish gray, dry, high	СН		—1" P\	/C Screen	from 8-9.2' bgs
-		-		(10-15')	, cohesive CLAY, very soft, light grayish ry moist, high plasticity, cohesive	_/				
-	100	0.1				CH				
-	100	0.1				СП				
-		0.1								
15—				End of Bo	oring			End (	Сар	
-										
_										
_										
-	-									
20 —	1									

Boring terminated at 15' bgs due to water and piezometer installation

TOC: Top of PVC casing DTW: Depth to water bgs: Below ground surface AMSL: Above mean sea level Riser Stickup: 3.17' Riser: 0 - 5' bgs

Screen: 5 - 15' bgs [Slot Size: 0.010"] Sand Pack: 3 - 15' bgs [Grain Size: WG #1]
Bentonite Seal: 0 - 3' bgs [Grain Size: 0-0.5' bgs granular, 0.5-2.5' bgs

chips, and 2.5-3' bgs granular]



Boring ID: B22-116-SB

(page 1 of 1)

Client : Tradepoint Atlantic

ARM Project No. : 150300M-20-3

Project Description : Sparrows Point - Parcel B22 Site Location : Sparrows Point, MD

ARM Representative : C. Burger, P.G. Checked by : P. Vogel, P.G. **Drilling Company** : Green Services, Inc

Driller : Don Marchese

Drilling Equipment : Geoprobe 7822DT Date : 5/19/2016 Weather : 60s, Sunny

Northing (US ft) : 571,235.95

Easting (US ft) : 1,461,392.69

Depth (ft.)	% Recovery	PID Reading (PPM)	Sample No/Interval		DESCRIPTION	nscs	REMARKS
0-				(0-5') Sla	g GRAVEL with SILT, gray/brown, dry, non		
		1.5	B22-116-SB-1	cohesive	, non plastic		
		5.3					
_	80	13.2				GM	
_		76.5					
5-		108.2					Wet at 4.5' bgs (perched) Black staining and sheen
		50.1		(5-8') Sla plastic.	g GRAVEL with SILT, gray, wet, non cohesive, non		
		23.8				GM	Wet at 7' bgs
	70	67.4	D00 446 CD 0 5				
		46.4	B22-116-SB-8.5	(8-10') CI	AY with GRAVEL, gray, cohesive, low plasticity	CL	Some black staining at 8' and 9.5' bgs Pungent odor
10-		1.4					Boring terminated at 10' bgs due to water

Total Borehole Depth: 10' bgs.



Boring ID: B22-119-SB/PZ

(page 1 of 1)

Client : Tradepoint Atlantic ARM Project No. : 150300M-20-3

Project Description : Sparrows Point - Parcel B22 Site Location : Sparrows Point, MD

ARM Representative : L. Perrin

Checked by : M. Replogle, EIT **Drilling Company** : Green Services, Inc. Driller : Kevin Pumphrey

**Drilling Equipment** : Geoprobe 7782DT Soil Boring Installation Date : 5/19/2016 Piezometer Installation Date : 5/19/2016 Casing/Riser/Screen Type : PVC Borehole Diameter : 2.25" Riser/Screen Diameter : 1"

Northing (US ft) : 571,293.47 Easting (US ft) : 1,461,187.62 0-Hr DTW : 11.82' TOC 48-Hr DTW : 10.93' TOC No LNAPL or DNAPL detected at 0 or 48 hours

			(page i					INO LINAF	L or DNAPL detected	at 0 or 46 flours
Depth (ft.)	% Recovery	PID Reading (PPM)	Sample No/Interval		DESCRIPTION		nscs	П		REMARKS
0— 5—	70	1.0 1.6 6.2 17.4 49.1 98.8	B22-119-SB-1	(0.5-2.5") non-plas (2.5-2.7") non-plas (2.7-4.1") dark olivicohesive (4.1-9") (0 olive bro	CLAY, firm grading to soft, ligh wn to olive, moist to dry, high , cohesive, few slag gravel ar	e,	OL ML NA ML		— 1" PVC Riser	Wood fragments and black streaks
10 —	50	115 - - 33.3 50.3	B22-119-SB-10	(9-14.8') high plas	CLAY, soft, olive, moist to dr sticity, cohesive	y,	СН		—Sand Pack	Product present (9-10' bgs), black, viscous, sticky  Wet at 14.8' bgs
15— - - - - 20—	100	6.3 0.1 0.0 0.0 0.0 0.0		(15-18') soft, olive	CLAYEY SAND, loose, oliver-plastic, non-cohesive SANDY CLAY with GRAVEL, e, wet, high plasticity, cohesive CLAY, trace SAND, soft, olivere, very moist, high plasticity,	very /e	CH CH		— 1" PVC Screen	Highly saturated clay from 15-18' bgs
- - - 25—	100	-		End of B	oring				—End Cap	

Boring terminated at 22' bgs due to water and piezometer installation

TOC: Top of PVC casing DTW: Depth to water bgs: Below ground surface AMSL: Above mean sea level Riser Stickup: 2.63' Riser: 0 - 7' bgs

Screen: 7 - 22' bgs [Slot Size: 0.010"] Sand Pack: 5 - 22' bgs [Grain Size: WG #1]
Bentonite Seal: 0 - 5' bgs [Grain Size: 0-0.5' bgs granular, 0.5-4.5' bgs

chips, and 4.5-5' bgs granular]



Boring ID: B22-119-SB/PZ

(Reinstalled for PORI Characterization)
(page 1 of 1)

Client : Tradepoint Atlantic ARM Project No. : 150300M-20-10

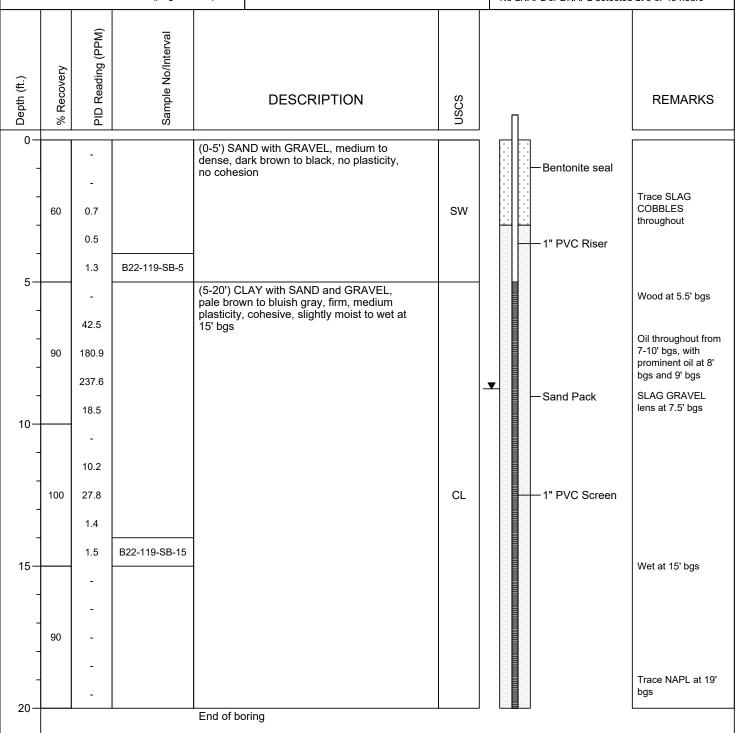
Project Description : Sparrows Point - Parcel B22 Site Location : Sparrows Point, MD

ARM Representative : M. Kedenburg, G.I.T.
Checked by : M. Replogle, E.I.T.
Drilling Company : Allied Drilling Co.

Driller : Ryan Sites
Drilling Equipment : Geoprobe 7822DT

Soil Boring Installation Date : 5/8/18
Piezometer Installation Date : 5/8/18
Casing/Riser/Screen Type : PVC
Borehole Diameter : 2.25"
Riser/Screen Diameter : 1"

Northing (US ft) : 571288.15
Easting (US ft) : 1461171.37
0-Hr DTW : 17.11' TOC
48-Hr DTW : 11.62' TOC
No LNAPL or DNAPL detected at 0 or 48 hours



Boring terminated at 20' bgs due to water and piezometer installation

TOC: Top of PVC casing DTW: Depth to water bgs: Below ground surface AMSL: Above mean sea level Riser Stickup: 2.86' Riser: 0 - 5' bgs

Screen: 5 - 20' bgs [Slot Size: 0.010"] Sand Pack: 3 - 20' bgs [Grain Size: WG #2] Bentonite Seal: 0 - 3' bgs [Grain Size: 3/8" chips]



Boring ID: B22-144-SB

(page 1 of 1)

Client : Tradepoint Atlantic

ARM Project No. : 150300M-20-3 Project Description : Sparrows Point - Parcel B22

: Ali Berenbrok - Tim Niblett

Site Location : Sparrows Point, MD : L. Perrin

ARM Representative Checked by : P. Vogel, P.G. **Drilling Company** : Green Services, Inc

Driller

Drilling Equipment : Geoprobe 7822DT Date : 5/20/2016 Weather : 70s, Sunny

Northing (US ft) : 570,836.69

Easting (US ft) : 1,461,848.29

DESCRIPTION  26.1 B22-144-SB-1  (0-1') SILT, hard, brittle, light yellowish brown to dark brown, dry, non plastic, non cohesive  (1-1.3') SILT, soft, white, dry, non plastic, non cohesive  (1.3-1.8') Sandy GRAVEL, loose, dark yellowish brown to brownish yellow, dry, non plastic, non cohesive  (1.8-5') CLAY, soft to very firm, yellowish brown and grayish green, moist to dry, high plasticity, cohesive	MARKS
26.1 B22-144-SB-1 (0-1') SILT, hard, brittle, light yellowish brown to dark brown, dry, non plastic, non cohesive ML  (1-1.3') SILT, soft, white, dry, non plastic, non cohesive ML  (1.3-1.8') Sandy GRAVEL, loose,dark yellowish brown to brownish yellow, dry, non plastic, non cohesive GW  (1.8-5') CLAY, soft to very firm, yellowish brown and grayish green, moist to dry, high plasticity, cohesive	
4.4 (1.3-1.8') Sandy GRAVEL, loose,dark yellowish brown to brownish yellow, dry, non plastic, non cohesive (1.8-5') CLAY, soft to very firm, yellowish brown and grayish green, moist to dry, high plasticity, cohesive	
grayish green, moist to dry, high plasticity, cohesive	
5	
(5-8') CLAY, soft to firm, light olive brown with yellowish brown mottling, moist to very moist, high plasticity, cohesive Iron staining	
7.5 B22-144-SB-7 CH	
100 8.7 Wet at 8' bgs	
0.34 (8-10') CLAY, very soft, dark greenish gray and light olive, wet, high plasticity, cohesive	wot shoot
	ted at 10' bgs due to

Total Borehole Depth: 10' bgs.



Boring ID: B22-148-SB

(page 1 of 1)

Client : Tradepoint Atlantic

ARM Project No. : 150300M-20-3

Project Description : Sparrows Point - Parcel B22 Site Location : Sparrows Point, MD

ARM Representative : C. Burger, P.G. Checked by : P. Vogel, P.G. **Drilling Company** : Green Services, Inc

Driller : Don Marchese Drilling Equipment : Geoprobe 7822DT Date : 5/18/2016 Weather : 60s, Cloudy

Northing (US ft) : 571,064.79

Easting (US ft) : 1,461,082.72

			(19-	, , <u>, , , , , , , , , , , , , , , , , </u>			
Depth (ft.)	% Recovery	PID Reading (PPM)	Sample No/Interval		DESCRIPTION	nscs	REMARKS
0-				(0-4') Slag	GRAVEL with SILT and concrete/brick material,		
		6.4	B22-148-SB-1	black, dry,	non cohesive		
_		24.5					
_		21.0				GM	
	60	67.9					
-							
		17.2					
_		0.2		(4-6') Clayer	ey GRAVEL, stiff, olive, dry, cohesive, low		
5-				'		GC	
		2.4	B22-148-SB-6				Wet at 5.5' bgs (perched) Black staining and odor
-		0.0		(6-10') Gra	avely CLAY, olive to brown, dry, stiff, cohesive, asticity, orangish brown mottling		Black stairing and odor
_		2.6		meaium pi	asticity, orangish brown mottling		
	100	1.3					
-						CL	
		20.8					
		10.5	B22-148-SB-10				
10-					the CLAY with CDAYCL alive act was		
		-		cohesive, r	Ity CLAY with GRAVEL, olive, soft, wet, medium to high plasticity, orangish brown and		
-				dark gray r	motuing		
		-					Wet at 11.5' bgs
	70	-				CL	
-							
		-					
-							Design terminated at 451 has due to
15-		-					Boring terminated at 15' bgs due to water

Total Borehole Depth: 15' bgs.



Boring ID: B22-152-SB

(page 1 of 1)

Client : Tradepoint Atlantic

: 150300M-20-3 ARM Project No.

Project Description : Sparrows Point - Parcel B22 Site Location : Sparrows Point, MD

ARM Representative : C. Burger, P.G. Checked by : P. Vogel, P.G. **Drilling Company** : Green Services, Inc

Driller : Don Marchese Drilling Equipment : Geoprobe 7822DT Date : 5/19/2016

Weather : 50s, Partly Sunny

Northing (US ft) : 571,252.89

Easting (US ft) : 1,460,918.27

			(page 1	,							
Depth (ft.)	% Recovery	PID Reading (PPM)	Sample No/Interval		DESCRIPTIO	ON	nscs	REMARKS			
0-				1 (0.41) 0:11		e e e					
		3.8	B22-152-SB-1	(0-1') Siir	y CLAY, brown, dry, high plas	ticity, conesive	СН				
_		31.8		(1-5') Sla brown to	g GRAVEL with SILT, SAND, black, dry, low plasticity, cohe	and CLAY, dark esive					
_	90	51.5					GC				
_		59.4									
5-		78.8		(7.00)				Strong odors from 5-10' bgs			
-		477	B22-152-SB-6	and brick	lag GRAVEL with SILT, SANI , dark gray to black, dry from :	J, and tan sandstone 5-9', non cohesive					
-		398									
_	90	394					GM				
		400						West and Olderen			
10—		173		(9.6-10') some ligh	CLAY, olive, wet, cohesive, m t brown mottling	edium plasticity,	CL	Wet at 9' bgs Sheen at 9' bgs Boring terminated at 10' bgs due to water			

Total Borehole Depth: 10' bgs.



Boring ID: B22-153-SB/PZ

(page 1 of 1)

Client : Tradepoint Atlantic ARM Project No. : 150300M-20-3

Project Description : Sparrows Point - Parcel B22 Site Location : Sparrows Point. MD

ARM Representative : L. Perrin

Checked by : M. Replogle, E.I.T.

Drilling Company : Green Services, Inc

Driller : Don Marchese

Drilling Equipment : Geoprobe 7822DT 48-Hr DTW : 11.35
No LNAPL or DNAPL at 0 or 48 hours

Northing (US ft) : 571,347.23
Easting (US ft) : 1,460,907.74
0-Hr DTW : 11.52' TOC
48-Hr DTW : 11.39' TOC

: 5/19/2016

: 5/19/2016

: PVC

: 2.25'

: 1"

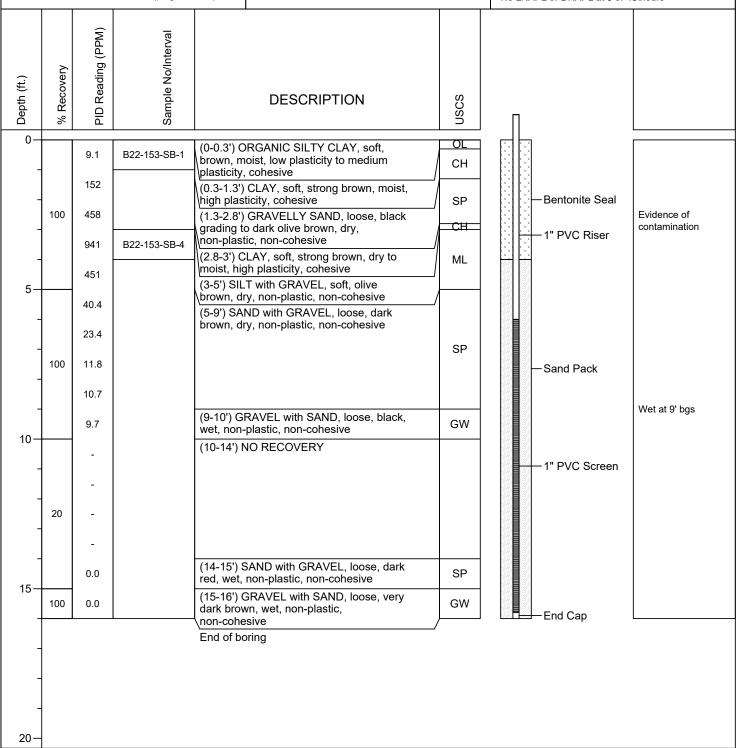
Soil Boring Installation Date

Piezometer Installation Date

Casing/Riser/Screen Type

**Borehole Diameter** 

Riser/Screen Diameter



Boring terminated at 16' bgs due to water and piezometer installation

TOC: Top of PVC casing DTW: Depth to water bgs: Below ground surface AMSL: Above mean sea level Riser Stickup: 2.67' Riser: 0 - 6' bgs

Screen: 6 - 16' bgs [Slot Size: 0.010"]
Sand Pack: 4 - 16' bgs [Grain Size: WG #1]

Bentonite Seal: 0 - 4' bgs [Grain Size: 0-0.5' bgs granular, 0.5-3.5' bgs

chips, 3.5-4' bgs granular]

# **APPENDIX C**

# Construction Worker Soil Screening Levels Maximum Allowable Work Day Exposure Calculation Spreadsheet - Sub-Parcel B22-2

Description	Variable	Value		
Days worked per week	DW	5		
Exposure duration (yr)	ED	1		
Hours worked per day	ET	8		
A/constant (unitless) - particulate emission factor	Aconst	12.9351		
B/constant (unitless) - particulate emission factor	Bconst	5.7383		
C/constant (unitless) - particulate emission factor	Cconst	71.7711		
Dispersion correction factor (unitless)	FD	0.185		
Days per year with at least .01" precipitation	Р	130		
Target hazard quotient (unitless)	THQ	1		
Body weight (kg)	BW	80		
Averaging time - noncancer (yr)	ATnc	1		
Soil ingestion rate (mg/d)	IR	330		
Skin-soil adherence factor (mg/cm2)	AF	0.3		
Skin surface exposed (cm2)	SA	3300		
Event frequency (ev/day)	EV	1		
Target cancer risk (unitless)	TR	01E-06		
Averaging time - cancer (yr)	ATc	70		
A/constant (unitless) - volatilization	Aconstv	2.4538		
B/constant (unitless) - volatilization	Bconstv	17.566		
C/constant (unitless) - volatilization	Cconstv	189.0426		
Dry soil bulk density (kg/L)	Pb	1.5		
Average source depth (m)	ds	3		
Soil particle density (g/cm3)	Ps	2.65		
Total soil porosity	Lpore/Lsoil	0.43		
Air-filled soil porosity	Lair/Lsoil	0.28		

Area of site (ac) 45.0 → Site-Wide EU EW Overall duration of construction (wk/yr) Exposure frequency (day/yr) 25 Cars per day Tons per car CaT Trucks per day Tru Tons per truck TrT 20 Mean vehicle weight (tons) 11 Derivation of dispersion factor - particulate Q/Csr 13.6 emission factor (g/m2-s per kg/m3) 840 Overall duration of construction (hr) Overall duration of traffic (s) 720,000 Surface area (m2) AR 182,109 Length (m) LR 427 Distance traveled (km) ΣVΚΤ 107 Particulate emission factor (m3/kg) 150,374,973 PEFsc Derivation of dispersion factor - volatilization Q/Csa 6.68 (g/m2-s per kg/m3) 720,000 Total time of construction (s) Tcv



Chemical	RfD & RfC Sources	^Ingestion SF (mg/kg-day) <sup>1</sup>	^Inhalation Unit Risk (ug/m³) <sup>-1</sup>	^Subchronic RfD (mg/kg-day)	^Subchronic RfC (mg/m³)	^GIABS	Dermally Adjusted RfD (mg/kg-day)	^ABS	^RBA	*Dia *	Diw	lenry's Law Constant (unitless)	*Kd	*Koc	DA	Volatilization Factor - Unlimited Reservoir (m³/kg)	Carcinogenic Ingestion/ Dermal SL (SLing/der)	Carcinogenic Inhalation SL (SLinh)	Carcinogenic SL (mg/kg)	Non- Carcinogenic Ingestion/ Dermal SL (SLing/der)	Non- Carcinogenic Inhalation SL (SLinh)	Non- Carcinogenic SL (mg/kg)
Arsenic, Inorganic	I/C	1.50E+00	4.30E-03	3.00E-04	1.50E-05	1	3.00E-04	0.03	0.6			-	2.90E+01				152	107,221	151	974	98,796	965
Chromium(VI)	A/C/I	5.00E-01	8.40E-02	5.00E-03	3.00E-04	0.025	1.25E-04	0.01	1			-	1.90E+01				225	5,489	216	8,044	1,975,927	8,011
Cobalt	Р	-	9.00E-03	3.00E-03	2.00E-05	1	3.00E-03	0.01	1			-	4.50E+01					51,228	51,228	10,309	131,728	9,561
Iron	Р	-	-	7.00E-01	-	1	7.00E-01	0.01	1			-	2.50E+01							2,405,413		2,405,413
Manganese (Non-diet)	I	-	-	2.40E-02	5.00E-05	0.04	9.60E-04	0.01	1			-	6.50E+01							48,540	329,321	42,305
Nickel Soluble Salts	A/C/I	-	2.60E-04	2.00E-02	2.00E-04	0.04	8.00E-04	0.01	1			-	6.50E+01					1,773,268	1,773,268	40,450	1,317,285	39,245
PCB Total	ı	2.00E+00	5.71E-04	-	-	1		0.14	1	2.40E-02 6.3	0E-06	1.70E-02	4.68E+02	7.80E+04	4.66E-08	8.38E+3	87.2	45.0	29.7			
Aroclor 1254	A/I	2.00E+00	5.71E-04	3.00E-05	-	1	3.00E-05	0.14	1	2.40E-02 6.1	0E-06	1.16E-02	7.80E+02	1.30E+05	1.91E-08	1.31E+4	87.2	70.2	NE	74.8		74.8
Thallium (Soluble Salts)	Р	-	-	4.00E-05	-	1	4.00E-05	0.01	1			-	7.10E+01							137		137
Vanadium and Compounds	Α	-	-	1.00E-02	1.00E-04	0.026	2.60E-04	0.01	1			-	1.00E+03							16,433	658,642	16,033
Benz[a]anthracene	ı	1.00E-01	6.00E-05	-	-	1		0.13	1	2.60E-02 6.7	0E-06	4.91E-04	1.08E+03	1.80E+05	6.71E-10	6.98E+4	1,782	3,567	1,189			
Benzo[a]pyrene	ı	1.00E+00	6.00E-04	3.00E-04	2.00E-06	1	3.00E-04	0.13	1	4.80E-02 5.6	0E-06	1.87E-05	3.54E+03	5.90E+05	2.37E-11	3.72E+5	178	1,896	163	764	32.5	31.2
Benzo[b]fluoranthene	ı	1.00E-01	6.00E-05	-	-	1		0.13	1	4.80E-02 5.6	0E-06	2.69E-05	3.60E+03	6.00E+05	2.91E-11	3.35E+5	1,782	17,097	1,614			
Dibenz[a,h]anthracene	ı	1.00E+00	6.00E-04	-	-	1		0.13	1	4.50E-02 5.2	0E-06	5.76E-06	1.14E+04	1.90E+06	4.13E-12	8.90E+5	178	768,416	178			
Indeno[1,2,3-c,d]pyrene	ı	1.00E-01	6.00E-05	-	-	1		0.13	1	4.50E-02 5.2	0E-06	1.42E-05	1.20E+04	2.00E+06	5.62E-12	7.64E+5	1,782	38,821	1,704			
Naphthalene	A/C/I	1.20E-01	3.40E-05	2.00E-02	3.00E-03	1	2.00E-02	0.13	1	6.00E-02 8.4	0E-06	1.80E-02	9.00E+00	1.50E+03	6.35E-06	7.18E+2	1,485	64.8	62.1	50,927	94.4	94.2

<sup>\*</sup>chemical specific parameters found in Chemical Specific Parameters Spreadsheet at https://www.epa.gov/risk/regional-screening-levels-rsls

NE = Not Evaluated

ARM Project No. 20010222 Page 2 of 2

<sup>^</sup>chemical specific parameters found in Unpaved Road Traffic calculator at https://epa-prgs.ornl.gov/cgi-bin/chemicals/csl\_search

I: chemical specific parameters found in the IRIS at https://www.epa.gov/iris

C: chemical specific parameters found in Cal EPA at https://www.dtsc.ca.gov/AssessingRisk

A: chemical specific parameters found in Agency for Toxic Substances and Disease Registry Minimal Risk Levels (MRLs) at https://www.atsdr.cdc.gov/mrls/pdfs/atsdr\_mrls.pdf

P: chemical specific parameters found in the Database of EPA PPRTVs at https://hhpprtv.ornl.gov/quickview/pprtv.php

# **APPENDIX D**

# <u>Sparrows Point Development - PPE Standard</u> <u>Operational Procedure, Revision 3</u>

# Planning, Tracking/Supervision, Enforcement, and Documentation

### **Planning**

- Response and Development Work Plan (RDWP) for each individual redevelopment subparcel identifies and documents site conditions.
- RDWP is reviewed and approved by regulators.
- Contractor HASP to address site-specific conditions and PPE requirements:
  - Contractor H&S professional to sign-off on PPE requirements for site workers;
  - Job Safety Analysis (JSA) to be performed for ground intrusive work.
- Project Environmental Professional (EP) assigned to each construction project –
  monitors project during environmentally sensitive project phases and is available to
  construction contractor on an as needed basis. EP responsibilities include the following:
  - Dust monitoring
  - Routine ground intrusive breathing space air monitoring
  - Soil tracking
  - Water handling oversight
  - Ground intrusive work observation
  - Notification for unexpected conditions
- Pre-construction meeting identifies EP roles and responsibilities and reviews site conditions.
- Contractor to perform job-site HazCom. HazCom to be addressed in Contractor HASP and include:
  - o PPE requirements,
  - Exposure time limits,
  - Identification of chemicals of concern and potential effects of over-exposure (adverse reactions),
  - Methods and routes of potential exposure.
- All personnel that will be performing ground intrusive work within impacted soils shall sign-off on HazCom.
- If, based on a thorough review of Site conditions, it is expected that construction workers
  will have the potential to encounter materials considered hazardous waste under RCRA
  or DOT regulations, HAZWOPER-trained personnel will be utilized.

### Tracking/Supervision

- Contractor to record any day that there is ground intrusive work and confirm that proper PPE is being worn.
- EP will note ground intrusive work on daily work sheets and perform at least one spot check per day.
- EP will log on daily work sheets PPE compliance for all intrusive work areas at least once per day.

• EP to take example photos of Exclusion Zones/Contamination Reduction Zones periodically.

### **Work Zones Delineation**

- Exclusion Zone The Exclusion Zones will include the areas proposed for excavation or with active trenches, excavations, or ground intrusive work, at a minimum. Personnel working within the exclusion zone will be required to wear Modified Level D PPE as described in this SOP. EP to take example photos of Exclusion Zones/Contamination Reduction Zones periodically. The Exclusion Zones will be identified each work day.
- Contamination Reduction Zone This work zone is located outside of the exclusion zone, but inside of the limits of development (LOD). The Contamination Reduction Zone will be located adjacent to the Exclusion Zone, and all personal decontamination including removal of all disposable PPE/removal of soil from boots will be completed in the Contamination Reduction Zone.

### **Documentation**

- Contractor HASP and HazCom.
- Contractor ground intrusive tracking record.
- HASP and HazCom sign-in sheets.
- EP pre-con memos.
- EP daily work sheets.
- Records documenting intrusive work and proper PPE use to be provided in completion report.

### **Enforcement**

• Non-compliance of PPE requirements will result in disciplinary action up to and including prohibition from working on Sparrows Point.

### **Unknown and/or Unexpected Conditions**

If unknown and/or unexpected conditions are encountered during the project that the EP determines to have a reasonable potential to significantly impact construction worker health and safety, the following will be initiated:

- 1. Job stoppage,
- 2. TPA and MDE notification.
- 3. Re-assessment of conditions.

Work will not continue until EP has cleared the area. If hazardous waste is identified, a HAZWOPER contractor will be brought in to address. The approved contingency plan will be implemented, where appropriate.

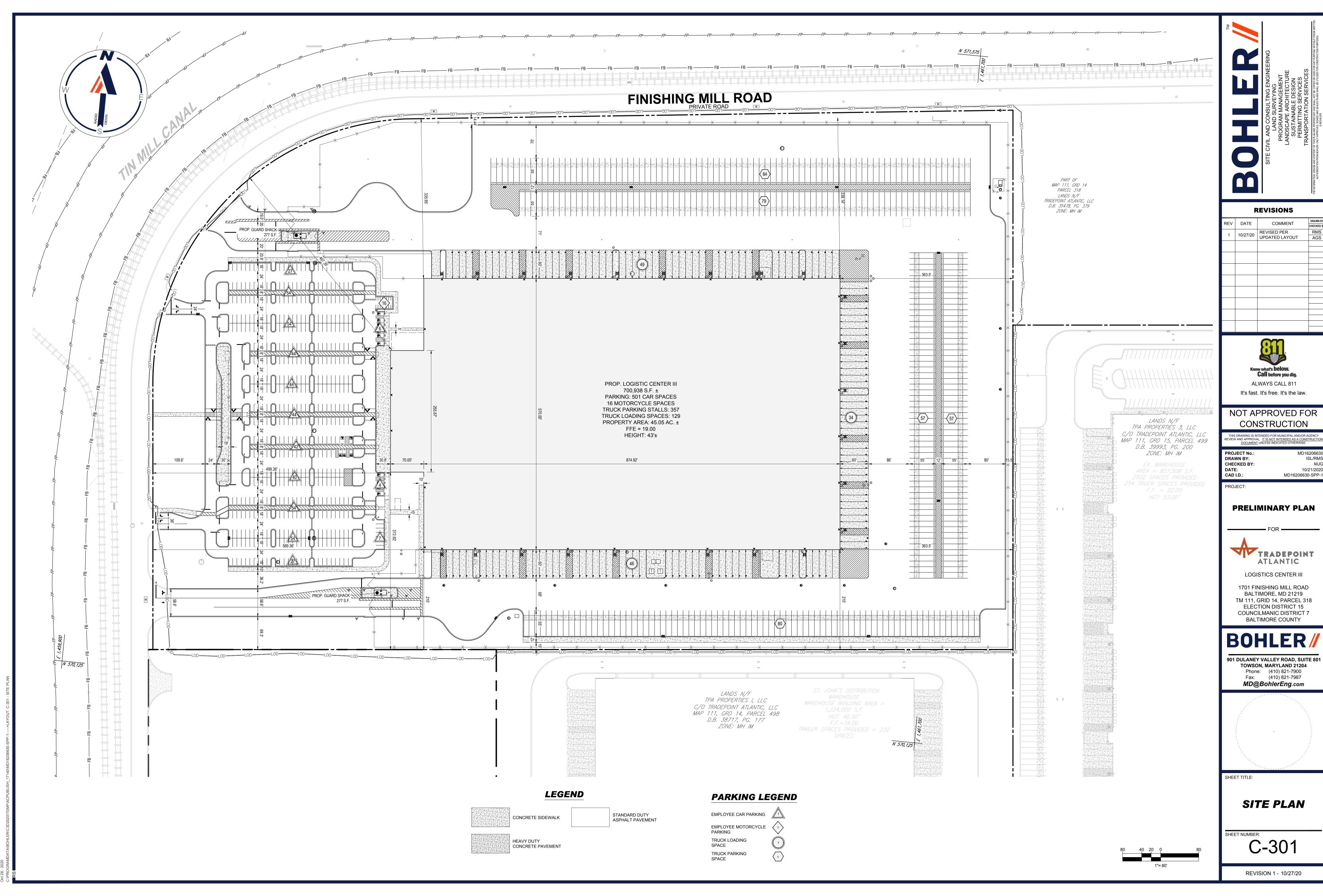
### **Modified Level D PPE**

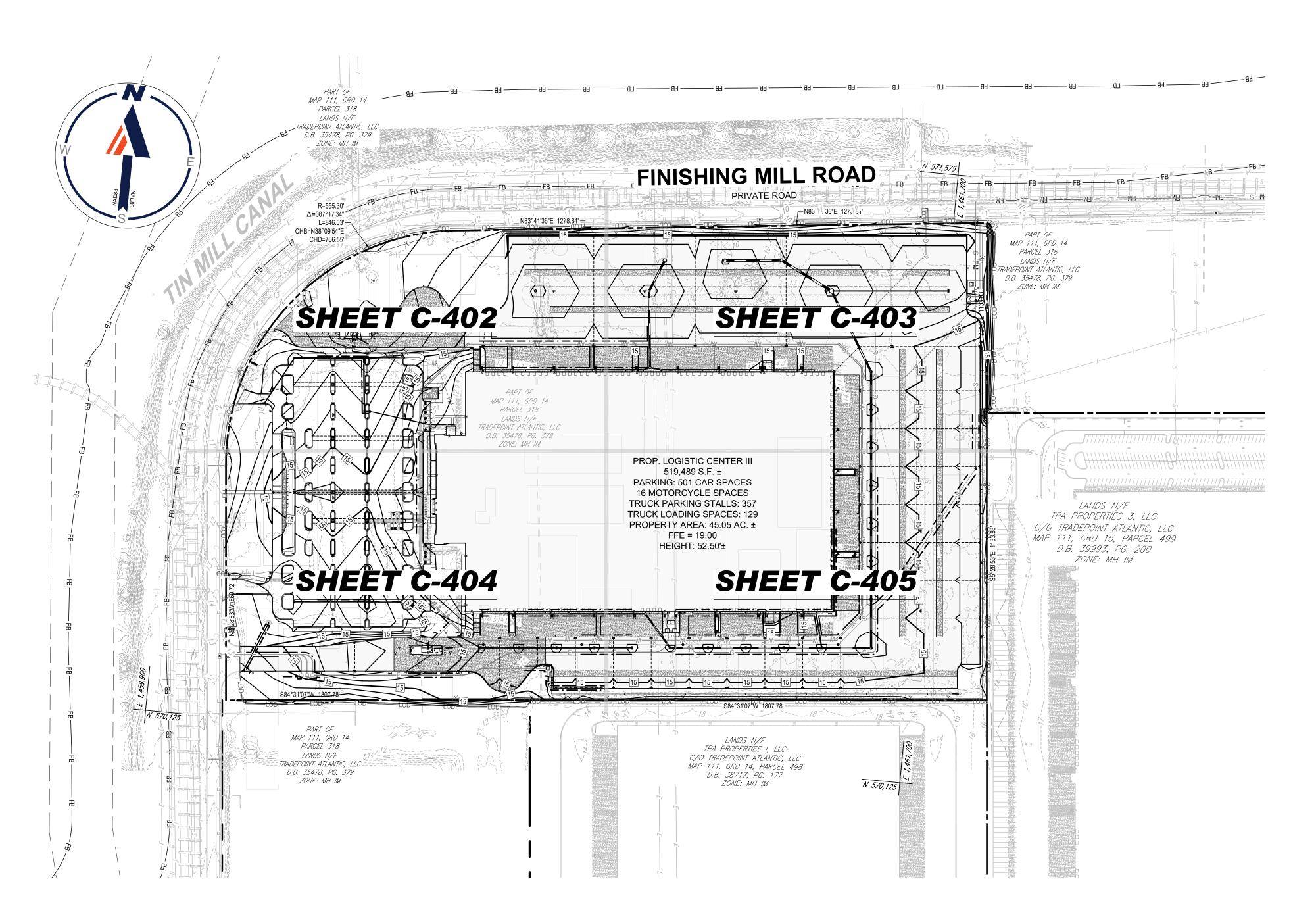
Modified Level D PPE will include, at a minimum, overalls such as polyethylene-coated Tyvek or clean washable cloth overalls, latex (or similar) disposable gloves (when working in wet/chemical surroundings) or work gloves, steel-toe/steel-shank high ankle work boots with taped chemical-protective over-boots (as necessary), dust mask, hard hat, safety glasses with

side shields, and hearing protection (as necessary). If chemical-protective over-boots create increased slip/trip/fall hazardous, then standard leather or rubber work boots could be used, but visible soils from the sides and bottoms of the boots must be removed upon exiting the Exclusion Zone.

SP Development PPE Procedure 4-3-19

# **APPENDIX E**





### **GENERAL GRADING NOTES**

IT IS THE CONTRACTOR'S RESPONSIBILITY TO REVIEW ALL CONSTRUCTION CONTRACT DOCUMENTS INCLUDING, BUT NOT LIMITED TO, ALL OF THE DRAWINGS AND SPECIFICATIONS ASSOCIATED WITH THE PROJECT WORK SCOPE PRIOR TO THE INITIATION AND COMMENCEMENT OF CONSTRUCTION. SHOULD THE CONTRACTOR FIND A CONFLICT AND/OR DISCREPANCY BETWEEN THE DOCUMENTS RELATIVE TO THE SPECIFICATIONS OR THE RELATIVE OR APPLICABLE CODES, REGULATIONS, LAWS, RULES, STATUTES AND/OR ORDINANCES, IT IS THE CONTRACTOR'S SOLE RESPONSIBILITY TO NOTIFY THE PROJECT ENGINEER OF RECORD, IN WRITING, OF SAID CONFLICT AND/OR DISCREPANCY PRIOR TO THE START OF CONSTRUCTION. CONTRACTOR'S FAILURE TO NOTIFY THE PROJECT ENGINEER SHALL CONSTITUTE CONTRACTOR'S FULL AND COMPLETE ACCEPTANCE OF ALL RESPONSIBILITY TO COMPLETE THE SCOPE OF WORK AS DEFINED BY THE DRAWINGS AND IN FULL COMPLIANCE WITH ALL FEDERAL, STATE AND LOCAL REGULATIONS, LAWS, STATUTES, ORDINANCES AND CODES AND, FURTHER, CONTRACTOR SHALL BE RESPONSIBLE FOR ALL COSTS ASSOCIATED WITH SAME.

SITE GRADING MUST BE PERFORMED IN ACCORDANCE WITH THESE PLANS AND SPECIFICATIONS AND THE RECOMMENDATIONS SET FORTH IN THE GEOTECHNICAL REPORT REFERENCED IN THIS PLAN SET. THE CONTRACTOR IS RESPONSIBLE FOR REMOVING AND REPLACING UNSUITABLE MATERIALS WITH SUITABLE MATERIALS AS SPECIFIED IN THE GEOTECHNICAL REPORT. ALL EXCAVATED OR FILLED AREAS MUST BE COMPACTED AS OUTLINED IN THE GEOTECHNICAL REPORT. MOISTURE CONTENT AT TIME OF PLACEMENT MUST BE SUBMITTED IN A COMPACTION REPORT PREPARED BY A QUALIFIED GEOTECHNICAL ENGINEER. REGISTERED WITH THE STATE WHERE THE WORK IS PERFORMED. VERIFYING THAT ALL FILLED AREAS AND SUBGRADE AREAS WITHIN THE BUILDING PAD AREA AND AREAS TO BE PAVED HAVE BEEN COMPACTED IN ACCORDANCE WITH THESE PLANS, SPECIFICATIONS AND THE RECOMMENDATIONS SET FORTH IN THE GEOTECHNICAL REPORT AND ALL APPLICABLE REQUIREMENTS, RULES, STATUTES, LAWS, ORDINANCES AND CODES. SUBBASE MATERIAL FOR SIDEWALKS, CURB, OR ASPHALT MUST BE FREE OF ORGANICS AND OTHER UNSUITABLE MATERIALS. SHOULD SUBBASE BE DEEMED UNSUITABLE BY OWNER/DEVELOPER, OR OWNER/DEVELOPER'S REPRESENTATIVE, SUBBASE IS TO BE REMOVED AND FILLED WITH APPROVED FILL MATERIAL COMPACTED AS DIRECTED BY THE GEOTECHNICAL REPORT. EARTHWORK ACTIVITIES INCLUDING, BUT NOT LIMITED TO, EXCAVATION, BACKFILL, AND COMPACTING MUST COMPLY WITH THE RECOMMENDATIONS IN THE GEOTECHNICAL REPORT AND ALL APPLICABLE REQUIREMENTS. RULES. STATUTES. LAWS. ORDINANCES AND CODES. EARTHWORK ACTIVITIES MUST COMPLY WITH THE STANDARD STATE DOT SPECIFICATIONS FOR ROADWAY CONSTRUCTION (LATEST EDITION) AND ANY AMENDMENTS OR REVISIONS

THE CONTRACTOR MUST COMPLY TO THE FULLEST EXTENT, WITH THE LATEST OSHA STANDARDS AND REGULATIONS, AND/OR ANY OTHER AGENCY WITH JURISDICTION FOR EXCAVATION AND TRENCHING PROCEDURES. THE CONTRACTOR IS RESPONSIBLE FOR DETERMINING THE "MEANS AND METHODS" REQUIRED TO MEET THE INTENT AND PERFORMANCE CRITERIA OF OSHA, AS WELL AS ANY OTHER ENTITY THAT HAS JURISDICTION FOR EXCAVATION AND/OR TRENCHING PROCEDURES AND CONSULTANT SHALL HAVE NO RESPONSIBILITY FOR OR AS RELATED FOR OR AS RELATED TO EXCAVATION AND TRENCHING PROCEDURES.

PAVEMENT MUST BE SAW CUT IN STRAIGHT LINES. AND EXCEPT FOR EDGE OF BUTT JOINTS. MUST EXTEND TO THE FULL DEPTH OF THE EXISTING PAVEMENT. ALL DEBRIS FROM REMOVAL OPERATIONS MUST BE REMOVED FROM THE SITE AT THE TIME OF EXCAVATION. STOCKPILING OF DEBRIS

WILL NOT BE PERMITTED THE TOPS OF EXISTING MANHOLES, INLET STRUCTURES, AND SANITARY CLEANOUT TOPS MUST BE ADJUSTED, AS NECESSARY, TO MATCH

PROPOSED GRADES IN ACCORDANCE WITH ALL APPLICABLE STANDARDS, REQUIREMENTS, RULES, STATUTES, LAWS, ORDINANCES AND CODES. THE CONTRACTOR IS FULLY RESPONSIBLE FOR VERIFICATION OF EXISTING TOPOGRAPHIC INFORMATION AND UTILITY INVERT ELEVATIONS PRIOR TO COMMENCING ANY CONSTRUCTION. CONTRACTOR MUST CONFIRM AND ENSURE 0.75% MINIMUM SLOPE AGAINST ALL ISLANDS, GUTTERS, AND CURBS; 1.0% ON ALL CONCRETE SURFACES; AND 1.0% MINIMUM ON ASPHALT (EXCEPT WHERE ADA REQUIREMENTS LIMIT GRADES), TO PREVENT PONDING. CONTRACTOR MUST IMMEDIATELY IDENTIFY, IN WRITING TO THE ENGINEER, ANY DISCREPANCIES THAT MAY OR COULD AFFECT THE PUBLIC SAFETY, HEALTH OR GENERAL WELFARE, OR PROJECT COST, IF CONTRACTOR PROCEEDS WITH CONSTRUCTION WITHOUT PROVIDING PROPER NOTIFICATION, MUST BE AT THE CONTRACTOR'S OWN RISK AND, FURTHER, CONTRACTOR SHALL INDEMNIFY, DEFEND AND HOLD HARMLESS. THE DESIGN ENGINEER FOR ANY DAMAGES, COSTS, INJURIES, ATTORNEY'S FEES AND THE LIKE WHICH RESULT FROM SAME.

PROPOSED TOP OF CURB ELEVATIONS ARE GENERALLY 6" ABOVE EXISTING LOCAL ASPHALT GRADE UNLESS OTHERWISE NOTED. FIELD ADJUST TO CREATE A MINIMUM OF 0.75% GUTTER GRADE ALONG CURB FACE. IT IS CONTRACTOR'S OBLIGATION TO ENSURE THAT DESIGN ENGINEER APPROVES FINAL CURBING CUT SHEETS PRIOR TO INSTALLATION OF SAME.

REFER TO SITE PLAN FOR ADDITIONAL NOTES.

IN THE EVENT OF DISCREPANCIES AND/OR CONFLICTS BETWEEN PLANS OR RELATIVE TO OTHER PLANS, THE SITE PLAN WILL TAKE PRECEDENCE AND CONTROL. CONTRACTOR MUST IMMEDIATELY NOTIFY THE DESIGN ENGINEER, IN WRITING, OF ANY DISCREPANCIES AND/OR CONFLICTS. 0. CONTRACTOR IS REQUIRED TO SECURE ALL NECESSARY AND/OR REQUIRED PERMITS AND APPROVALS FOR ALL OFF SITE MATERIAL SOURCES AND

DISPOSAL FACILITIES. CONTRACTOR MUST SUPPLY A COPY OF APPROVALS TO ENGINEER AND OWNER PRIOR TO INITIATING ANY WORK.

HAZARDOUS MATERIALS, HAZARDOUS SUBSTANCES, OR POLLUTANTS ON, ABOUT OR UNDER THE PROPERTY.

I. WHERE RETAINING WALLS (WHETHER OR NOT THEY MEET THE JURISDICTIONAL DEFINITION) ARE IDENTIFIED ON PLANS, ELEVATIONS IDENTIFIED ARE FOR THE EXPOSED PORTION OF THE WALL. WALL FOOTINGS/FOUNDATION ELEVATIONS ARE NOT IDENTIFIED HEREIN AND ARE TO BE SET/DETERMINED BY THE CONTRACTOR BASED ON FINAL STRUCTURAL DESIGN SHOP DRAWINGS PREPARED BY THE APPROPRIATE PROFESSIONAL

LICENSED IN THE STATE WHERE THE CONSTRUCTION OCCURS. 2. CONSULTANT IS NEITHER LIABLE NOR RESPONSIBLE FOR ANY SUBSURFACE CONDITIONS AND FURTHER, SHALL HAVE NO LIABILITY FOR ANY

### **BALTIMORE COUNTY STANDARD GRADING PLAN NOTES**

AREA BASED ON AN LOD OF 46.01 ACRES.

THE PROPOSED GRADING SHOWN ON THIS PLAN MEETS THE REQUIREMENTS SET FORTH BY BALTIMORE COUNTY DEPARTMENT ON ENVIRONMENTAL PROTECTION AND SUSTAINABILITY AND COMPLIES WITH ARTICLE 33, TITLE 5 OF THE BALTIMORE COUNTY CODE. HOWEVER, DUE TO BUILDING TYPES AND LAYOUT, SOME FIELD ADJUSTMENTS MAY BE REQUIRED. ALL CHANGES MUST COMPLY WITH THE ABOVE MENTIONED REQUIREMENTS.

2. ALL SWALES HAVE BEEN DESIGNED BY THE ENGINEER TO CONVEY RUNOFF ACCORDING TO BALTIMORE COUNTY DEPARTMENT OF PUBLIC WORKS DESIGN STANDARDS.

THERE SHALL BE NO CLEARING, GRADING, CONSTRUCTION OR DISTURBANCE OF VEGETATION IN THE FOREST BUFFER EASEMENT OR OTHER FOREST RETENTION AREAS, EXCEPT AS PERMITTED BY THE BALTIMORE COUNTY DEPARTMENT OF ENVIRONMENTAL PROTECTION AND

. STORMWATER MANAGEMENT HAS BEEN ADDRESSED THROUGH PAYMENT OF A FEE-IN-LIEU TO THE BALTIMORE COUNTY STORMWATER MANAGEMENT FUND FOR 22.85 ACRES OF IMPERVIOUS

### SITE SPECIFIC GRADING NOTES

1. ALL UTILITIES SHOWN ARE PRIVATE UNLESS OTHERWISE NOTED.

2. THE SUBJECT DEVELOPMENT AREA IS LOCATED IN FLOOD ZONE 'X' (AREAS DETERMINED TO BE OUTSIDE THE 0.2% ANNUAL CHANCE FLOODPLAIN) PER MAP ENTITLED "NATIONAL FLOOD INSURANCE PROGRAM, FIRM, FLOOD INSURANCE RATE MAP. BALTIMORE COUNTY, MARYLAND (UNINCORPORATED AREAS) PANEL 555 OF 580", MAP NUMBER 240010555G, MAP REVISED MAY 5, 2014, AND PLAN PREPARED BY PAI, DEV. PLANS REVIEW, DATED SEPTEMBER 21, 2016, PER MAP 0555F, DATED SEPTEMBER 26, 2008

3. ADDITIONAL EXISTING UTILITIES AND SITE FEATURES LOCATED WITHIN THE LIMIT OF DISTURBANCE NOT IDENTIFIED AS "TO BE REMOVED" OR "TO BE RELOCATED" MAY REQUIRE REMOVAL, TO BE FILLED WITH GROUT, OR RELOCATION AS DIRECTED BY THE GEOTECHNICAL ENGINEER OR TRADEPOINT DEVELOPMENT. CONTRACTOR TO REFER TO THE GEOTECHNICAL REPORT AND COORDINATE WITH THE GEOTECHNICAL ENGINEER TO DETERMINE WHICH EXISTING UTILITIES SHOULD BE

4. EXISTING UTILITIES NOTED AS "TO REMAIN" WITHIN THE LIMIT OF DISTURBANCE MUST BE MAINTAINED TO PROVIDE SERVICE FOR THE PROPOSED DEVELOPMENT.

5. ANY BENCHMARK THAT IS LOCATED WITHIN THE LOD AND WILL BE DISTURBED DURING CONSTRUCTION IS TO BE RESET PRIOR TO BEGINNING CONSTRUCTION.

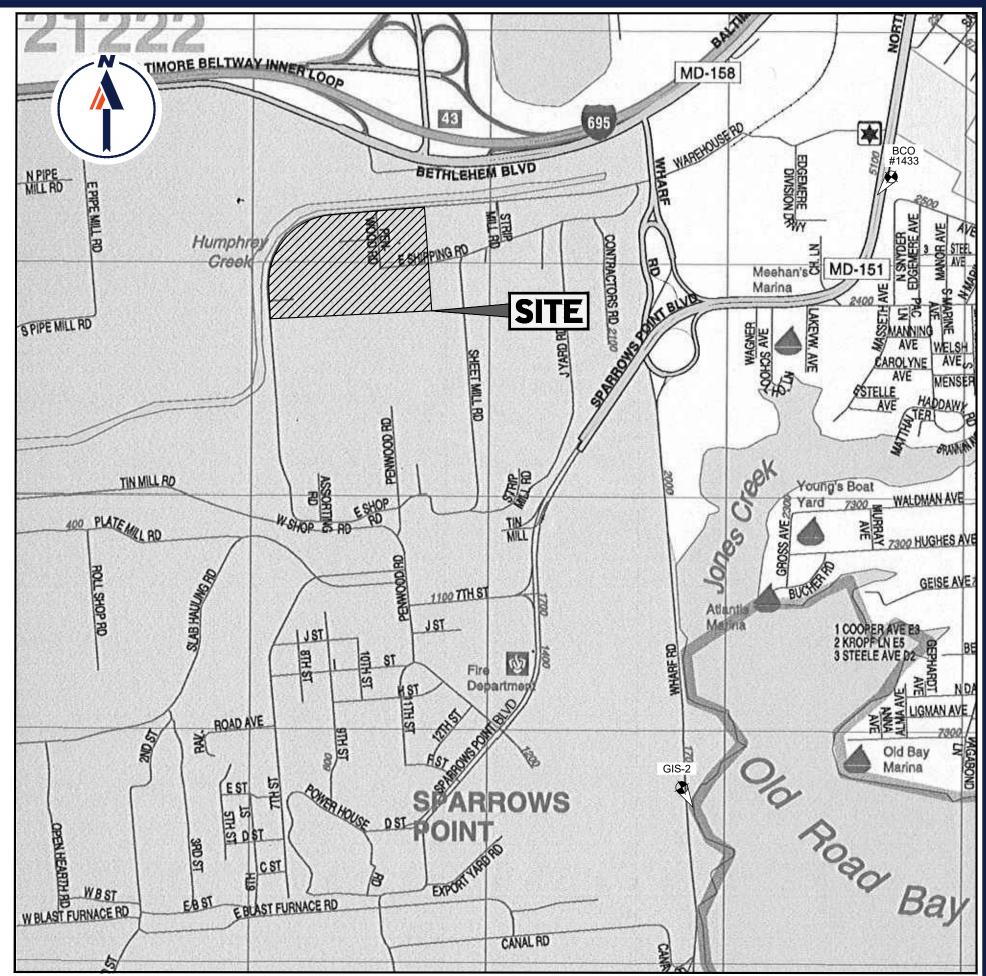
6. EXISTING GRADES SHOWN ON THIS PLAN ARE FROM THE AN AERIAL SURVEY PROVIDED BY TRADEPOINT ATLANTIC. IF ACTUAL EXISTING GRADES DIFFER FROM WHAT IS SHOWN ON THESE PLANS, CONTRACTOR IS TO NOTIFY BOHLER IN

7. EXISTING MANHOLE, CLEANOUT, AND VALVE COVERS WITHIN THE LIMIT OF DISTURBANCE NOT IDENTIFIED AS "TO BE REMOVED" ARE TO BE ADJUSTED TO MEET FINAL GRADES.

8. FINISHING MILL ROAD IMPROVEMENTS ARE BEING CONSTRUCTED UNDER A SEPARATE PERMIT NUMBER. SITE CONTRACTOR IS TO COORDINATE WITH THE FINISHING MILL ROAD CONTRACTOR TO ENSURE THAT PROPER GRADES AT THE ENTRANCES AND ALONG THE SITE BOUNDARY ARE MET. IF THERE ARE ANY DISCREPANCIES BETWEEN THESE GRADING PLANS AND THE FINISHING MILL ROAD GRADING PLANS, CONTRACTOR IS TO NOTIFY BOHLER IN WRITING.

9. EXISTING CONCRETE SLABS THAT ARE TO BE FILLED OVER AND REMAIN IN PLACE SHALL HAVE DRAINAGE HOLES PUNCHED IN THEM EVERY 10' O.C. PER THE

10.EXISTING SURFACE SHOWN IS BASED UPON AERIAL TOPOGRPAHY RECEVIED FROM TRADEPOINT DEVELOPMENT ON 10/23/20. THIS SURFACE HAS BEEN MODIFIED TO AS REQUESTED BY TRADEPOINT DEVELOPMENT TO SHOW THE BUILDING PAD AT ELEVATION 18.58, A 10-FOOT OVERBUILD AROUND THE BUILDING PERIMETER AT ELEVATION 18.58 AND THE PREVIOUS BUILDING PAD EAST OF THE PROPOSED BUILDING PAD REMOVED.



**LOCATION MAP** COPYRIGHT ADC THE MAP PEOPLE PERMIT USE NO. 20602153-5

OWNER'S DEVELOPER'S CERTIFICATION - GRADING

REQUIREMENTS SPECIFIED IN ARTICLE 33, TITLE 5 OF THE BALTIMORE COUNTY CODE.

TORMWATER MANAGEMENT PERMIT NOT REQUIRED

BALTIMORE COUNTY

DEPARTMENT OF ENVIRONMENTAL PROTECTION


AND SUSTAINABILITY

APPROVED FOR GRADING

I/WE CERTIFY THAT ALL GRADING ON THIS SITE WILL BE DONE IN ACCORDANCE WITH THE CURRENT GRADING REQUIREMENTS AS

DATE

SET FORTH BY THE BALTIMORE COUNTY DEPARTMENT OF ENVIRONMENTAL PROTECTION AND SUSTAINABILITY AND WITH THE



### BENCHMARK INFORMATION

ELEVATIONS ARE BASED ON NAVD 88, COORDINATES AND MERIDIAN ARE BASED ON THE MARYLAND COORDINATE SYSTEM

BCO# 1433 (CAPPED REBAR) N 571,683.79, E 1,466,230.69, ELEV. 16.59

IN MEDIAN OF NORTH POINT BLVD SOUTH OF NORTH SNYDER AVE. GIS #2 (BRASS DISK) N 565,182.39, E. 1,464,480.72, ELEV. 9.95

EAST SIDE OF WHARF ROAD 408'± NORTH OF LIGHT TOWER

### **REVISIONS**

		L VIOIONO	
REV	DATE	COMMENT	DRAWN BY
112	DATE	OGIVIIVIEITI	CHECKED BY
3	12/17/20	REVISED PER STORM/	MJR
3	12/11/20	GRADING CHANGES	MJG
7	2/4/21	REV. PER DOOR SHIFT	RMS
	2/-1/21	AND LAGOON/ IFC	MJG



**ALWAYS CALL 811** It's fast. It's free. It's the law.

# APPROVED FOR

CONSTRUCTION

DRAWN BY:

CAD I.D.: PROJECT:

CHECKED BY:

LOGISTICS CENTER III

MD16206630-GDP-1



ATLANTIC

PHASE II PLANS

1701 FINISHING MILL ROAD BALTIMORE, MD 21219 TM 111, GRID 14, PARCEL 318 **ELECTION DISTRICT 15** COUNCILMANIC DISTRICT 7

BALTIMORE COUNTY

901 DULANEY VALLEY ROAD, SUITE 801 **TOWSON, MARYLAND 21204** Phone: (410) 821-7900 Fax: (410) 821-7987

M.J. GESELL

MD@BohlerEng.com

PROFESSIONAL ENGINEER PROFESSIONAL CERTIFICATION I. MICHAEL J. GESELL. HEREBY CERTIFY THAT THESE OCUMENTS WERE PREPARED OR APPROVED BY ME. AND

THAT I AM A DULY LICENSED PROFESSIONAL ENGINEER

UNDER THE LAWS OF THE STATE OF MARYLAND, LICENSE NO. 44097, EXPIRATION DATE: 6/9/21

SHEET TITLE: OVERALL FINAL

**GRADING PLAN** GRADING 1 OF 5 MARYLAND COORDINATE

SYSTEM (MCS)

**ELEVATIONS BASED ON NAVD 88,** 

COORDINATES AND MERIDIAN ARE BASED ON

THE MARYLAND COORDINATE SYSTEM (MCS) PER MONUMENTS BCO #1433 AND GIS 2

RACKING # DRC-2020-00106; DRC# 063020E; DIST 150

SHEET NUMBER:

MDE # 21-SF-0086

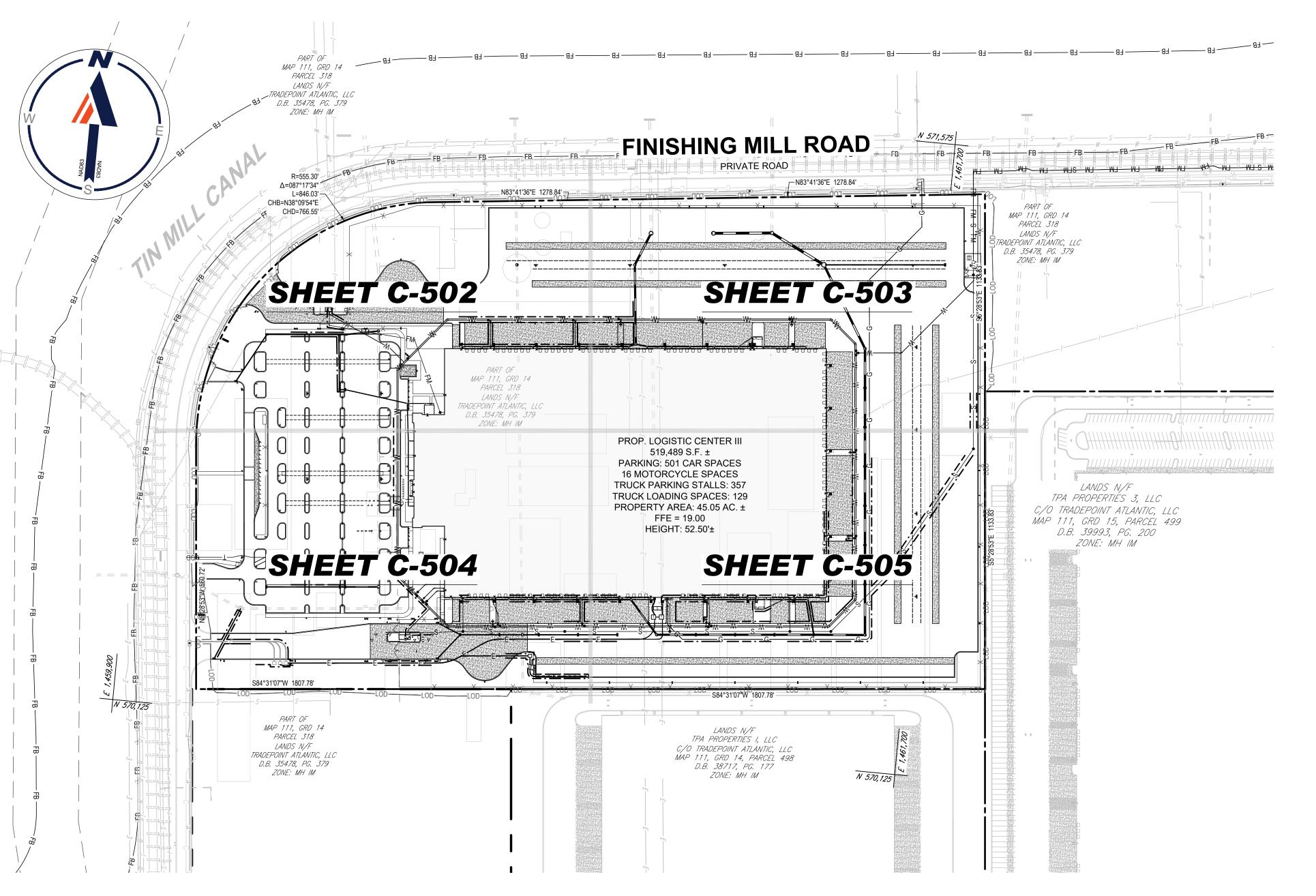
OWNER/DEVELOPER TRADEPOINT ATLANTIC. LL

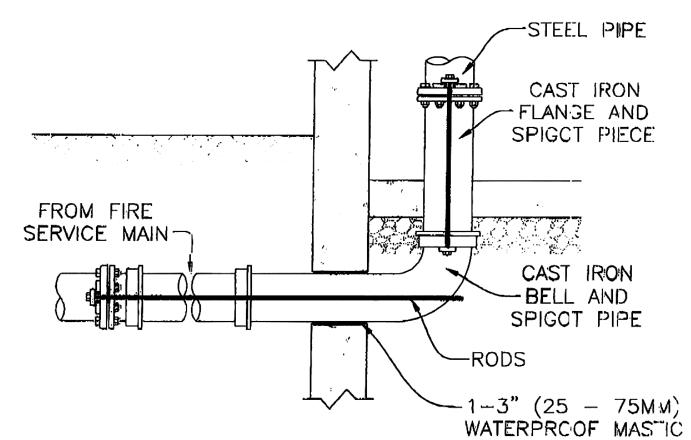
1600 SPARROWS POINT BLVD BALTIMORE, MD 21219 CONTACT: ETHAN ZWEIG

SIGNATURE OF OWNER/DEVELOPER

LIMIT OF DISTURBANCE: 2,004,196 S.F. OR 46.01 AC.

PRINT NAME





# TYPICAL CONNECTION TO STANDPIPE RISER

### **BALTIMORE COUNTY FIRE LINE UTILITY NOTES**

- 1. THE OVERALL INSTALLATION AND DESIGN SHALL BE IN COMPLIANCE WITH NFPA 24, 2007 EDITION,
  "STANDARD FOR THE INSTALLATION OF PRIVATE FIRE SERVICE MAINS AND THEIR APPURTENANCES";
  THE BALTIMORE COUNTY DEPARTMENT OF PUBLIC WORKS, "STANDARD SPECIFICATIONS AND
  DETAILS FOR CONSTRUCTION:; AND THE BALTIMORE COUNTY DEPARTMENT OF PUBLIC WORKS
  "DESIGN MANUAL"
- 2. ALL RODDING, CLAMPS, NUTS, BOLTS, AND OTHER RESTRAINING DEVICES EXCEPT THRUST BLOCKS, SHALL BE CLEANED AND COATED WITH BITUMINOUS OR ASPHALT. NFPA 24, 2007 EDITION, SECTION 10.8.2.5
- 3. FERROUS METAL PIPING, IF UTILIZED, SHALL BE LINED, AND STEEL PIPE SHALL BE COATED AND WRAPPED. NFPA 24, 2007 EDITION, SECTIONS 10.1.2, 10.1.3, 10.1.6, 10.1.6.2.
- 4. ALL PIPING, FITTINGS, AND JOINTS SHALL MEET THE REQUIREMENTS SET FORTH IN NFPA 24, 2007 EDITION, SECTION 10.1 THROUGH 10.3.5.
- THRUST BLOCKS SHALL BE PROVIDED AT ALL CHANGES IN DIRECTION IN THE PIPELINE, AND AT ALL TEES, PLUGS, CAPS, AND BENDS. THRUST BLOCKS SHALL CONFORM TO THE BEARING AREAS NOTED IN THE TEXT OF THE STANDARD AND CONFIGURATIONS NOTED IN THE APPENDIX. NFPA 24, 2007 EDITION. SECTIONS 10.8.1.1 AND 10.8.2.
- 6. ALL VALVES (>2") CONTROLLING WATER SUPPLIES SHALL BE INSTALLED IN STANDARD VAULTS AS DETAILED BY THE BCDPW "STANDARD SPECIFICATION AND DETAILS FOR CONSTRUCTION" MANUAL, OR SHALL UTILIZE APPROVED POST INDICATOR VALVES. ROADWAY BOXES ARE NOT ACCEPTABLE. NFPA 24, 2007 EDITION, SECTIONS 6.1, 6.3 AND 6.4; BCDPW "DESIGN MANUAL", WATER MAIN SECTION, SECTION 2-4.7.

FIRE HYDRANTS, PUBLIC AND PRIVATE SHALL BE UL LISTED OR BE FM OR BALTIMORE COUNTY

- DEPARTMENT OF PUBLIC WORKS APPROVED THREE (3) OUTLET HYDRANTS. OUTLETS SHALL BE 2-2 ½"
  NST AND 1-4 ½" BALTIMORE COUNTY STEAMER THREAD. NFPA 24, 2007 EDITION, SECTION 7.1.1 AND
  7.1.1.2 BCDPW "DESIGN MANUAL", SECTION 2-4.4 STEAMER THREAD, AS DETAILED ON BCDPW PLATE
  W-3C, DATED 3/5/82. BALTIMORE COUNTY BILL 48-10 SECTION 1:18.3.3.1(3) AND 1:18.3.5.2.

  8. FIRE HYDRANTS SHALL HAVE A CENTERLINE SET BACK FROM THE CURB OF 24" AND SHALL HAVE THE
- CENTERLINE OF THE 4-1/2" STEAMER CONNECTION NO LESS THAN 17" NOR MORE THAN 30" ABOVE FINISHED GRADE, FACING THE ACCESS DRIVE. BCDPW "STANDARD SPECIFICATIONS AND DETAILS FOR CONSTRUCTION", PLATE W-3A, W-3B.

  9. FIRELINES ARE SUBJECT TO A MINIMUM OF A 200-PSI HYDROSTATIC TEST IN ACCORDANCE WITH
- HYDRANT DRAIN FIELDS SHALL BE EXPOSED FOR FIRE DEPARTMENT INSPECTION AT THE TIME OF THE TEST. PIPE JOINTS MAY BE COVERED AT THE TIME OF THE TEST.

  10. THE MINIMUM DEPTH OF COVER FOR ALL UNDERGROUND FIRE LINES SHALL BE A MINIMUM OF 4'-0"

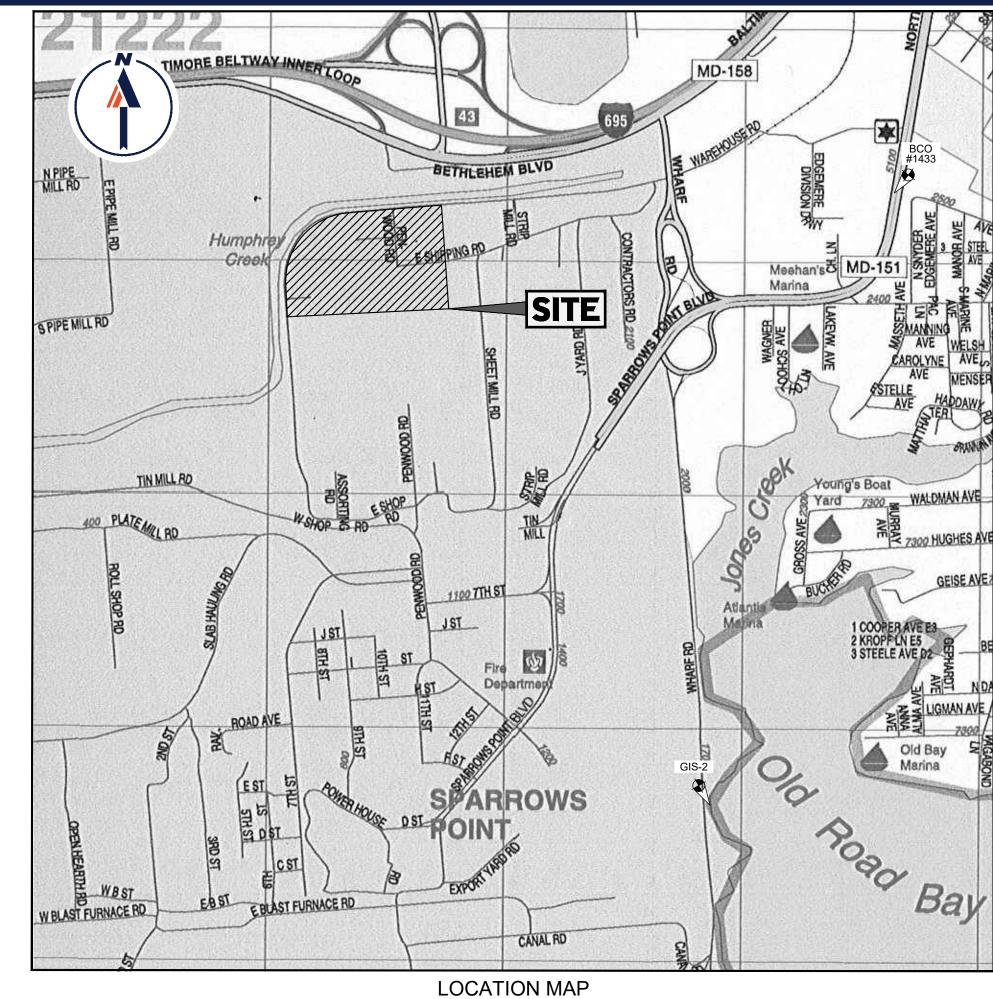
NFPA 24, 2007 EDITION, SECTION 10.10.2.2.1. ALL THRUST BLOCKS, TIE RODS, VALVES, FITTINGS, AND

- MEASURED FROM THE TOP OF THE PIPE. NFPA 24, 2007 EDITION, SECTION 10.4 AND TABLE A10.5.1.

  11. PIPE SHALL NOT BE RUN MORE THAN ONE PIPE LENGTH (APPROXIMATELY 20 FEET) UNDER
- BUILDINGS. FITTINGS SHALL NOT BE LOCATED WITHIN THE BEARING AREA OF ANY FOUNDATIONS UNLESS APPROVED BY THE DESIGN ENGINEER. NFPA 24, 2007 EDITION, SECTION 10.6.
- 12. SPOOL PIECES ON VERTICAL RISES OR HORIZONTAL STUB-INS SHALL BE WELDED OR SCREWED FLANGE, OR LISTED UNIFLANGE TYPE FITTING. NOTE: UNIFLANGE TYPE FITTINGS SHALL BE SPECIFICALLY LISTED FOR ABOVEGROUND USE.
- 13. ON SITE (PRIVATE) HYDRANTS SHALL BE PAINTED RED, IN ORDER TO DISTINGUISH THEM FROM (ORANGE) PUBLIC HYDRANTS. BALTIMORE COUNTY BILL 48-10, SECTION 1:18.3.5.2.
- 14. COORDINATE HYDROSTATIC TEST AND FLUSH WITH CONTRACTOR INSTALLING STUB-IN, SUCH THAT ENTIRE LEAD-IN IS TESTED AS A SINGLE UNIT.

- COORDINATE HYDROSTATIC TEST AND FLUSH WITH CONTRACTOR INSTALLING LEAD-IN SUCH THAT ENTIRE LEAD TO THE BASE OF THE RISER IS TESTED AS A SINGLE UNIT.
- RESTRAINED JOINT SYSTEMS. FIRE MAINS UTILIZING RESTRAINED JOINT SYSTEMS SHALL INCLUDE THE FOLLOWING PER NFPA 24, 2007 EDITION, SECTION 10.8.3:
- A. LOCKING MECHANICAL OR PUSH-ON JOINTS
  B. MECHANICAL JOINTS UTILIZING SETSCREW RETAINER GLANDS
  C. BOLTED FLANGE JOINTS
- D. HEAT-FUSED OR WELDED JOINTS
  E. PIPE CLAMPS AND TIE RODS
  F. OTHER APPROVED METHODS OR DEVICES.
- 17. PRIVATE HYDRANTS SUPPLIED BY FIRE PUMPS: PRIVATE FIRE HYDRANTS LOCATED ON THE DISCHARGE SIDE OF THE FIRE PUMPS SHALL HAVE THEIR BONNETS PAINTED WHITE IN ORDER TO INDICATE THAT SAID HYDRANTS ARE OFF THE DISCHARGE SIDE OF A FIRE PUMP. EXCEPTIONS FOR PRESENTLY EXISTING SYSTEMS MAY BE GRANTED AT THE DISCRETION OF THE CHIEF OF FIRE
- 18. ALL UNDERGROUND PIPING SHALL BE FLUSHED PRIOR TO HYDROSTATIC TESTING IN ACCORDANCE TO NFPA 24, 2007 EDITION, SECTION 10.10.2.1.

DEPARTMENT OF DESIGNEE. BALTIMORE COUNTY BILL 48-10 SECTION 1:18.3.5.1.



LOCATION MAP

COPYRIGHT ADC THE MAP PEOPLE
PERMIT USE NO. 20602153-5

	LEGEND	
EXISTING NOTE	TYPICAL NOTE TEXT	PROPOSED NOTE
	ONSITE PROPERTY LINE / R.O.W. LINE	
— — —120— — — 121	CONTOUR LINE	120 121
TC 516.4 OR 516.4	SPOT ELEVATIONS	● TC 516.00
SLSL	SANITARY SEWER LINE	SL
	UNDERGROUND WATER LINE NDUSTRIAL WATER LINE	
E-	UNDERGROUND ELECTRIC LINE	———Е———
	UNDERGROUND GAS LINE	
————ОН ———	OVERHEAD WIRE	——ОН ———
	UNDERGROUND TELEPHONE LINE	T
	STORM SEWER	
FM	SANITARY SEWER FORCE MAIN	FM
	LIMIT OF DISTURBANCE	LOD
——— FB ——— FB ———	FOREST BUFFER	
	CONCRETE OURR A	CURB AND GUTTER

CONCRETE CURB &

### **BENCHMARK INFORMATION**

ELEVATIONS ARE BASED ON NAVD 88, COORDINATES AND
MERIDIAN ARE BASED ON THE MARYLAND COORDINATE SYSTEM
(MCS) PER THE FOLLOWING MONUMENTS:

BCO# 1433 (CAPPED REBAR) N 571,683.79, E 1,466,230.69, ELEV. 16.59

IN MEDIAN OF NORTH POINT BLVD SOUTH OF NORTH SNYDER AVE.

GIS #2 (BRASS DISK)
N 565,182.39, E. 1,464,480.72, ELEV. 9.95

EAST SIDE OF WHARF ROAD 408'± NORTH OF LIGHT TOWER

### TEST PIT NOTE

DEVELOPMENT.

CONTRACTOR TO TEST PIT 2 FEET BELOW
PROPOSED UTILITY OR UNTIL EXACT LOCATION OF
EXISTING UTILITY IS IDENTIFIED AND SUBMIT ANY
DISCREPANCIES TO BOHLER IN WRITING.

### SITE SPECIFIC UTILITY NOTES

- ADDITIONAL EXISTING UTILITIES LOCATED WITHIN THE LIMIT OF DISTURBANCE NOT IDENTIFIED AS "TO BE REMOVED" OR "TO BE RELOCATED" MAY REQUIRE REMOVAL OR RELOCATION AS DIRECTED BY THE GEOTECHNICAL ENGINEER OR TRADEPOINT
- EXISTING UTILITIES NOTED AS "TO REMAIN" WITHIN THE LIMIT OF DISTURBANCE MUST BE MAINTAINED TO PROVIDE SERVICE FOR THE PROPOSED DEVELOPMENT.
- 3. THE LOCATION OF ALL EXISTING UTILITIES SHOWN ARE APPROXIMATE BASED ON BETHLEHEM STEEL RECORD DRAWINGS (BS#), BALTIMORE COUNTY RECORD DRAWINGS (DWG#), AND THE AERIAL SURVEY CAD FILES NOTED ON THE COVER SHEET. THE CONTRACTOR IS ADVISED EXCAVATION MAY BE NECESSARY.



5 1/11/21 REV. PER STORM DRAIN TEST PIT INFO MJG



# APPROVED FOR CONSTRUCTION

THIS DRAWING IS INTENDED FOR MUNICIPAL AND/OR AGENCY REVIEW AND APPROVAL. IT IS NOT INTENDED AS A CONSTRUCTIC DOCUMENT UNLESS INDICATED OTHERWISE.

PROJECT No.: MD162
DRAWN BY:
CHECKED BY:
DATE:

PROJECT:

CAD I.D.:

### LOGISTICS CENTER III

MD16206630-UTP-1



PHASE II PLANS

1701 FINISHING MILL ROAD BALTIMORE, MD 21219 TM 111, GRID 14, PARCEL 318 ELECTION DISTRICT 15 COUNCILMANIC DISTRICT 7

# BOHLER/

BALTIMORE COUNTY

901 DULANEY VALLEY ROAD, SUITE 804
TOWSON, MARYLAND 21204
Phone: (410) 821-7900
Fax: (410) 821-7987
MD@BohlerEng.com

M.J. GESELL

PROFESSIONAL ENGINEER

MARYLAND LICENSE NO. 44097
PROFESSIONAL CERTIFICATION

I, MICHAEL J. GESELL, HEREBY CERTIFY THAT THESE
DOCUMENTS WERE PREPARED OR APPROVED BY ME, AND
THAT I AM A DULY LICENSED PROFESSIONAL ENGINEER
UNDER THE LAWS OF THE STATE OF MARYLAND,

LICENSE NO. 44097, EXPIRATION DATE: 6/9/21

SHEET TITLE:

OVERALL UTILITY PLAN

MARYLAND COORDINATE SYSTEM (MCS)

OWNER/DEVELOPER


TRADEPOINT ATLANTIC, LLC 1600 SPARROWS POINT BLVD BALTIMORE, MD 21219 CONTACT: ETHAN ZWEIG PHONE: 443-745-5788

IONS BASED ON NAVD 88,
S AND MERIDIAN ARE BASED ON ND COORDINATE SYSTEM (MCS)
MENTS BOO #4433 AND CIS 3

MDE # 21-SF-0086

40 20 10 0

ELEVATIONS BASED ON NAVD 88,
COORDINATES AND MERIDIAN ARE BASED ON
THE MARYLAND COORDINATE SYSTEM (MCS)
PER MONUMENTS BCO #1433 AND GIS 2
TRACKING # DRC-2020-00106; DRC# 063020E; DIST 15C7



SITE CIVIL AND CONSULTING ENGINEERING
LAND SURVEYING
PROGRAM MANAGEMENT
LANDSCAPE ARCHITECTURE
SUSTAINABLE DESIGN
PERMITTING SERVICES
TRANSPORTATION SERVICES
TRANSPORTATION SERVICES

THE INFORM THOUSEN AND SHALL NOT BE COPED OR USED FOR ANTHULT PRIOR WRITT
ALTHARPATION BEOMET THE PICH AND SHALL NOT BE COPED OR USED FOR ANTHULT PRIOR WRITT
ALTHARPATION BEOMET THE PICH AND SHALL NOT BE COPED OR USED FOR ANTHULT PRIOR WRITT
ALTHARPATION BEOMET THE PICH AND SHALL NOT BE COPED OR USED FOR ANTHULT PRIOR WRITT
ALTHARPATION BEOMET THE PICH AND SHALL NOT BE COPED OR USED FOR ANTHULT PRIOR WRITT
ALTHARPATION BEOMET THE PICH AND SHALL NOT BE COPED OR USED FOR ANTHULT PRIOR WRITT
ALTHARPATION BEOMET THE PICH AND SHALL NOT BE COPED OR USED FOR ANTHULT PRIOR P

### REVISIONS

REV	DATE	COMMENT	DIVATIN
NEV	DATE	COMMENT	CHECKE
1	10/27/20	REVISED PER	RMS
<u>'</u>	10/21/20	UPDATED LAYOUT	AGS



Know what's below.

Call before you dig.

ALWAYS CALL 811

It's fast. It's free. It's the law.

## NOT APPROVED FOR

THIS DRAWING IS INTENDED FOR MUNICIPAL AND/OR AGENCY REVIEW AND APPROVAL. IT IS NOT INTENDED AS A CONSTRUCTION DOCUMENT UNLESS INDICATED OTHERWISE.

PROJECT No.: MD1620663

DRAWN BY: ISL/RM

CHECKED BY: MJ0

DATE: 10/21/202

CAD I.D.: MD16206630-SPP-

PROJECT:

PRELIMINARY PLAN

FOR \_\_\_\_

TRADEPOINT ATLANTIC

LOGISTICS CENTER III

1701 FINISHING MILL ROAD BALTIMORE, MD 21219 TM 111, GRID 14, PARCEL 318 ELECTION DISTRICT 15 COUNCILMANIC DISTRICT 7

**BOHLER** 

BALTIMORE COUNTY

901 DULANEY VALLEY ROAD, SUITE 801
TOWSON, MARYLAND 21204
Phone: (410) 821-7900
Fax: (410) 821-7987

MD@BohlerEng.com

SHEET TITLE:

SECTIONS AND DETAILS

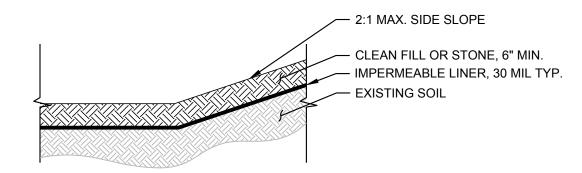
EET NUMBER:

C-901

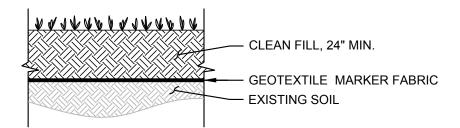
REVISION 1 - 10/27/20

### **APPENDIX F**

2:1 MAX. SIDE SLOPE CLEAN FILL OR STONE, 12" MIN. CLAY LAYER, 12" MIN. **EXISTING SOIL** 



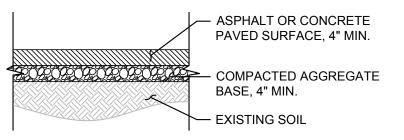
## TYPICAL POND SECTIONS



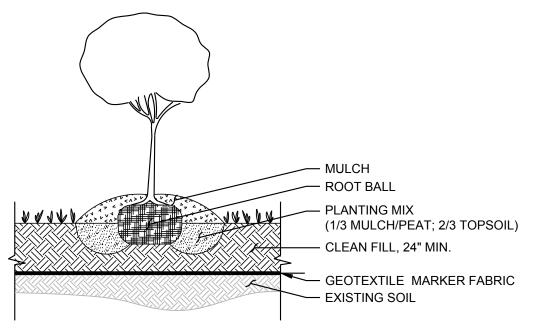
### TYPICAL LANDSCAPE SECTION NOT TO SCALE

### GEOTEXTILE MARKER FABRIC SPECIFICATIONS

THE GEOTEXTILE MARKER FABRIC SHALL BE A NONWOVEN PERVIOUS SHEET OF POLYPROPYLENE MATERIAL. ADD STABILIZERS AND/OR INHIBITORS TO THE BASE MATERIAL, AS NEEDED, TO MAKE THE FILAMENTS RESISTANT TO DETERIORATION BY ULTRAVIOLET LIGHT, OXIDATION AND HEAT EXPOSURE. REGRIND MATERIAL, WHICH CONSISTS OF EDGE TRIMMINGS AND OTHER SCRAPS THAT HAVE NEVER REACHED THE CONSUMER, MAY BE USED TO PRODUCE THE GEOTEXTILE. POST-CONSUMER RECYCLED MATERIAL MAY BE USED. GEOTEXTILE SHALL BE FORMED INTO A NETWORK SUCH THAT THE FILAMENTS OR YARNS RETAIN DIMENSIONAL STABILITY RELATIVE TO EACH OTHER, INCLUDING THE EDGES. GEOTEXTILES SHALL MEET THE REQUIREMENTS SPECIFIED IN TABLE 1. WHERE APPLICABLE, TABLE 1 PROPERTY VALUES REPRESENT THE MINIMUM AVERAGE ROLL VALUES IN THE WEAKEST PRINCIPAL DIRECTION. VALUES FOR APPARENT OPENING SIZE (AOS) REPRESENT MAXIMUM AVERAGE ROLL VALUES



### TYPICAL PAVING SECTION NOT TO SCALE



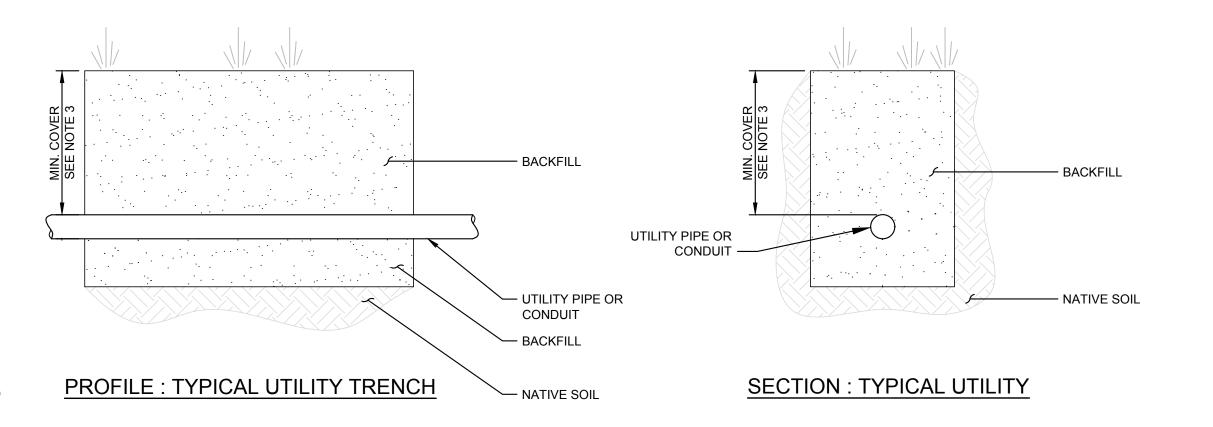
### TYPICAL PLANTING SECTION

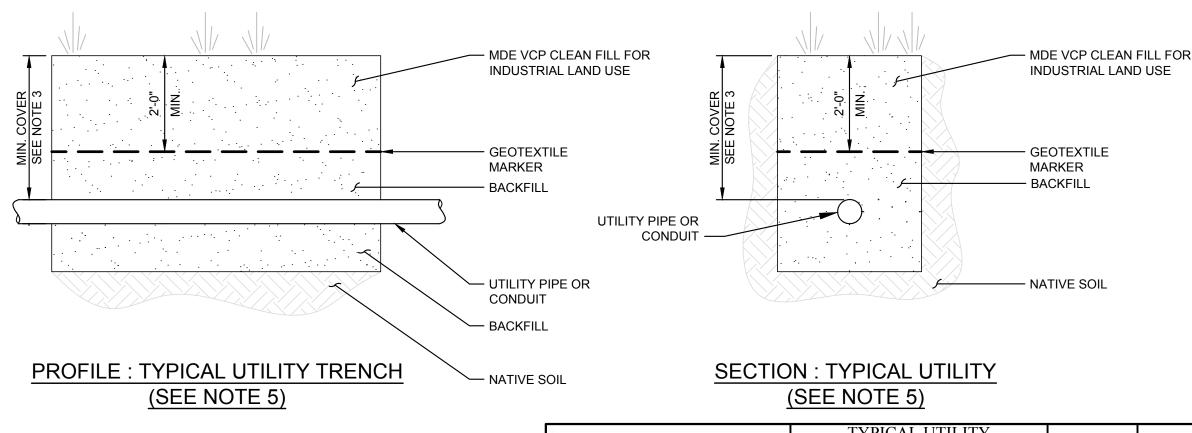
### TCDNG'3"

Mechanical Properties	Test Method	Unit	Minimum Roll V	_
	Section of the sectio	2	MD	CD
Grab Tensile Strength	ASTM D4632	lbs (N)	120 (534)	120 (534)
Grab Tensile Elongation	ASTM D4632	%	50	50
Trapezoid Tear Strength	ASTM D4533	lbs (N)	50 (223)	50 (223)
CBR Puncture Strength	ASTM D6241	lbs (N)	310 (1	1380)
	121 1 1 1 1 1 1 1 1 1 1 1 1 1 1 1 1 1 1		Maximum O	pening Size
Apparent Opening Size (AOS)	ASTM D4751	U.S. Sieve (mm)	70 (0.	212)
	22 23 23 24 24 24 24 24 24 24 24 24 24 24 24 24		Minimum I	Roll Value
Permittivity	ASTM D4491	sec <sup>-1</sup>	1.	7
Flow Rate	ASTM D4491	gal/min/ft2 (l/min/m2)	135 (5	5500)
			Minimum 1	est Value
UV Resistance (at 500 hours)	ASTM D4355	% strength retained	7	0

## CRRGPFKZ'I ''

- 2. ALL PIPES SHALL BE PROPERLY PLACED AND BEDDED TO PREVENT MISALIGNMENT OR LEAKAGE. PIPE BEDDING SHALL BE INSTALLED IN SUCH A MANNER AS TO MINIMIZE THE POTENTIAL FOR ACCUMULATION OF WATER AND CONCENTRATED INFILTRATION.
- 3. MINIMUM COVER ABOVE UTILITY SHALL BE BASED ON SPECIFIC UTILITY REQUIREMENTS.
- 4. TRENCHES SHALL BE BACKFILLED WITH BEDDING AND MATERIALS APPROVED BY MDE.
- 5. FOR ANY UTILITY SEGMENT WHICH GOES THROUGH AN AREA WHICH IS DESIGNATED TO RECEIVE A LANDSCAPED CAP, THE UPPER 2 FEET OF BACKFILL MUST MEET THE REQUIREMENTS OF MDE VCP CLEAN FILL FOR INDUSTRIAL LAND USE. IN THIS CASE THE MDE VCP CLEAN FILL WILL BE UNDERLAIN BY A GEOTEXTILE MARKER FABRIC. UTILITY SEGMENTS WHICH GO THROUGH AREAS WHICH DO NOT REQUIRE CAPPING OR ARE DESIGNATED TO RECEIVED A PAVED CAP WILL BE BACKFILLED WITH MATERIALS APPROVED BY MDE FOR THIS USE.





This drawing, its contents, and each component of this drawing are the property of and proprietary to ARM GroupLLC. and shall not be reproduced or used in any manner except for the purpose identified on the Title Block, and only by or on behalf of this client for the identified project unless otherwise authorized by the express, written consent of ARM GroupLLC.



TYPICAL UTILITY CROSS SECTIONS Sparrows Point Site Tradepoint Atlantic

September 2020

1/2" = 1'-0" 160443M

1

Figure

"		II.		n e e e e e e e e e e e e e e e e e e e		
H .	"	n n		" "	" " "	
		п	" "	" " " "	" " " "	" " " " " " " " "

#### **Utility Excavation NAPL Contingency Plan**

Revision 4 – June 19, 2017

#### **Introduction:**

Proposed underground utilities and excavations necessary for the redevelopment of the Tradepoint Atlantic property may encounter areas of petroleum and/or Oil & Grease contamination in soil. The assessment of total petroleum hydrocarbons (TPH) diesel range organics (DRO), gasoline range organics (GRO), Oil & Grease, and/or non-aqueous phase liquid (NAPL) completed as part of each Phase II Investigation includes the following:

- Each soil boring with evidence of NAPL (i.e., containing a sheen or free oil in the soil core), whether located near utilities or not, is investigated via the installation of a piezometer to assess mobility to groundwater. If measureable NAPL is present in the initial piezometer, additional soil borings and shallow temporary piezometers are installed surrounding the initial detection to delineate the impacts. Each piezometer installed to delineate the presence or absence of NAPL is checked with an oil-water interface probe immediately after installation, 48 hours after installation, and at least 30 days after installation.
- TPH-DRO/GRO and Oil & Grease data, once received, are assessed in their magnitude and location respective to subsurface utilities, stormwater conveyances, and surface waters.
- Locations that exhibit elevated detections of TPH/Oil & Grease or evidence of NAPL, that are within reasonable proximity (i.e. 25 feet) to subsurface utilities or stormwater conveyances and/or within reasonable proximity (i.e. 100 feet) to surface waters, are identified for further delineation and selective removal (if warranted).

Any NAPL identified in soil borings or piezometers during the Phase II Investigation would be noted on relevant logs and identified in Response and Development Work Plans for construction planning purposes. Despite these planning efforts, unidentified pockets of contamination (including NAPL) may still be encountered during construction. This contingency plan provides the procedures to be utilized during construction work to properly address response and construction techniques if any materials impacted with NAPL are encountered.

#### **Objectives:**

The purpose of this plan is to describe procedures to be followed in the event that NAPL is encountered in utility trenches or other excavations during development of the Tradepoint Atlantic property. The specific objectives of this plan and the procedures outlined herein are:

- 1. To ensure identification and proper management of Oil & Grease and petroleum-contaminated soils.
- 2. To ensure proper worker protection for working in areas of Oil & Grease and petroleum contamination.
- 3. To ensure that the installation of new utilities does not create new preferential flow paths for the migration of free-phase hydrocarbons (Oil & Grease, TPH-DRO/GRO, etc.) or soil vapors.

#### **Identification of Oil & Grease and Petroleum Contaminated Soil:**

An Environmental Professional (EP) will be on-site to determine if soils show evidence of the presence of Oil & Grease or TPH present as NAPL during installation of utility trenches or other excavation activities completed during development. Oil & Grease or petroleum-contaminated soils can be identified by the presence of free oil, oil staining, a petroleum odor, or any combination of these conditions. Free oil (NAPL) is liquid oil which could potentially be drained or otherwise extracted from the soil, and is the focus of this contingency plan, although severe staining accompanied by odors should be addressed via the same contingency measures provided herein (based on the judgement of the EP). The appearance of oil staining is not always consistent, but varies depending on the nature of the oil, the soil type, and the age of the release. Staining associated with old petroleum contamination often has a greenish hue, but may also be brown or black. The olfactory sense is the most sensitive instrument for identifying petroleum contamination in the field. Therefore, a petroleum odor may be noted although there is no visible sign of oil or staining. In some instances, decaying organic matter can produce an odor similar to petroleum, but this is rare.

If NAPL is encountered during construction, the extent of impacts shall be delineated by excavating trenches or installing four soil borings (two in each direction) perpendicular to the utility alignment or excavation to examine the soil for physical evidence of NAPL. Perpendicular transects will be investigated every 50 feet along the section of the utility trench or excavation where there is physical evidence of NAPL. Each transect will extend to a distance of 10 feet from the edge of the utility trench or excavation. This represents the maximum distance which would require mandatory excavation to mitigate potential migration risks (see below).

NAPL delineation will be guided primarily by screening observations from the perpendicular borings or trenches, and samples will be collected to test for extractable Oil & Grease or petroleum-contaminated soil using the Oil Sticks<sup>TM</sup> test kit. This test kit provides a determination of whether hydrocarbons are present in soil and extractable (i.e. could mobilize as a NAPL). Oil Sticks<sup>TM</sup> change from a pale blue to a deep blue color when they come in contact with free product. This instantaneous change in color occurs even when miniscule amounts of product come in contact with the strip. The sensitivity of Oil Sticks<sup>TM</sup> to determine the presence/absence of oil is reported by the manufacturer to be about 1,000 to 2,000 mg/kg. The

field test is performed by placing approximately 3 tablespoons of soil in a clean sample cup and adding enough water to cover the sample. After stirring the sample and waiting ~1 minute, the Oil Sticks<sup>TM</sup> test strip should be swished through the water, making sure to touch the strip to the sides of the cup where product may collect at the interface (meniscus) between the cup, water, and air. If the strip turns deep blue, or deep blue spots appear, oil or hydrocarbon is present. However, the MDE has observed that the Oil Sticks<sup>TM</sup> method may produce inconsistent results. Therefore, documentation of all screening methods is necessary during boring/trenching work. This documentation shall include an accurate record of visual and olfactory screening, along with a narrative with photographs. Field screening will be aided by photoionization detector (PID) results, and Oil Sticks<sup>TM</sup> samples should be biased to target elevated PID readings, if any. The agencies have requested that all soil samples prepared for the Oil Sticks<sup>TM</sup> field test be photographed for evidence of sheen/residue on the cup sides. Detailed records are required to be submitted with the project-specific Completion Report.

If petroleum or Oil & Grease impacts are identified in Site soils based on use of the Oil Sticks<sup>TM</sup> test kit or other field screening methods, disposal requirements will be determined using the quantitative PetroFLAG<sup>TM</sup> hydrocarbon analysis system or fixed laboratory analysis (see following section). The PetroFLAG<sup>TM</sup> hydrocarbon analysis system is a broad spectrum field test kit suitable for TPH contamination regardless of the source or state of degradation (Dexsil Corporation). PetroFLAG<sup>TM</sup> field test kits do not distinguish between aromatic and aliphatic hydrocarbons, but quantify all fuels, oils, and greases as TPH. Dilutions can be used to determine concentrations of TPH/Oil & Grease above the normal calibration range. Dexsil notes that positive results for TPH may occur if naturally occurring waxes and oils, such as vegetable oils, are present in the sample. Additional detail regarding the procedure for the PetroFLAG<sup>TM</sup> kit is given in **Attachment 1**.

#### Soil Excavation, Staging, Sampling and Disposal:

The EP will monitor all utility trenching and excavation activities for signs of potential contamination. In particular, soils will be monitored with a hand-held PID for potential VOCs, and will also be visually inspected for the presence of staining, petroleum waste materials, or other indications of NAPL contamination that may be different than what was already characterized. Excavated material that is visibly stained or that exhibits a sustained PID reading of greater than 10 ppm will be segregated and containerized or placed in a stockpile on polyethylene or impervious surface until the material can be analyzed using the PetroFLAG<sup>TM</sup> test kit to characterize the material for appropriate disposal. If a PetroFLAG<sup>TM</sup> test kit is not available to the contractor, or if the contractor prefers to use fixed laboratory analysis, samples may be characterized via submittal to a laboratory for TPH/Oil & Grease analysis. However, any excavated material containing NAPL (i.e., containing free oil) cannot be characterized for waste disposal using the PetroFLAG<sup>TM</sup> test kit and must instead be characterized via fixed laboratory analysis, as described in the final paragraph of this section. In addition, any hydrocarbon contaminated soil discovered during construction activities that was not previously

characterized must also be analyzed for PCBs prior to removal and transport to an appropriate disposal facility. If excavated and stockpiled, such materials will be covered with a plastic tarp so that the entire stockpile is encapsulated, and anchored to prevent the elements from affecting the integrity of the containment. The MDE will be notified if such materials are encountered during utility work.

Soil exhibiting physical evidence of NAPL contamination or elevated TPH/Oil & Grease with detections in the low percentage range, which is located within 10 feet of a proposed new utility or subsurface structure (i.e., foundation, sump, electrical vault, underground tank, etc.), will be excavated and segregated for disposal at the on-site nonhazardous landfill (Greys Landfill) or an off-site facility pending the completion of any required PCB analytical testing. Impacted soil which is located greater than 10 feet away from the proposed utility or subsurface structure may be left in place and undisturbed. The extent of the excavation will be determined in the field following visual/olfactory screening supplemented by the PID and Oil Sticks<sup>TM</sup> test kit, but soil disposal requirements will be determined with the PetroFLAG<sup>TM</sup> test kit (since the Oil Sticks<sup>TM</sup> method is not quantitative) or via fixed laboratory analysis for TPH/Oil & Grease (if preferred by the contractor or if the PetroFLAG<sup>TM</sup> test kit is unavailable to the contractor).

Any recovered NAPL will be collected for off-site disposal. As required by the appropriate and MDE approved facility, samples impacted by NAPL (i.e., containing free oil) will be collected for profiling/waste characterization and submitted to a fixed laboratory, as mentioned above, for the following analyses: metals, VOCs, TPH-DRO/GRO, and/or additional analysis required by the selected disposal facility. Upon receipt of any additional characterization analytical results, the MDE will be notified of the proposed disposal facility. Non-impacted material with no evidence of NAPL (i.e. soils that may contain measureable concentrations of TPH/Oil & Grease but below percentage levels) may be placed on the Site in areas to be paved or capped as long as all other requirements specified in the Response and Development Work Plan (or similar governing document) are met.

#### **Initial Reporting:**

If evidence of NAPL in soil or groundwater is encountered during excavation, it will be reported to the MDE within two hours. Information regarding the location and characteristics of any NAPL contaminated soil will be documented as follows:

- Location (exact stationing);
- Extent of contamination (horizontally and vertically prepare a sketch including dimensions);
- Relative degree of contamination (i.e. free oil with strong odor vs. staining); and
- Visual documentation (take photographs and complete a photograph log)

#### **Utility Installations in Impacted Areas:**

Underground piping or conduits installed through areas of Oil & Grease or petroleum contamination shall be leak proof and water tight. All joints will be adequately sealed or gasketed, and pipes or conduits will be properly bedded and placed to prevent leakage. All trench backfill will meet the MDE definition of clean fill, or otherwise be approved by the MDE. Pipe bedding will be installed to minimize the potential for accumulation of water and concentrated infiltration. This can be achieved by using a relatively small amount of low-permeability pipe bedding; open-graded stone will be avoided or only used in thicknesses of 6 inches or less. Bedding must be properly placed and compacted below the haunches of the pipe. Clay, flowable fill, or concrete plugs will be placed every 100 feet across any permeable bedding to minimize the preferential flow and concentration of water along the bedding of such utilities.

If required, each trench plug will be constructed with a 2-foot-thick clay plug or 1-foot-thick flowable fill or concrete plug, perpendicular to the pipe, which extends at least 1 foot in all directions beyond the permeable pipe bedding. The plug acts as an anti-seep collar, and will extend above the top of the pipe. Installation of each trench plug will follow the completion of the trench excavation, installation of granular pipe bedding (because dense-graded aggregate or soil or other pipe bedding is difficult to properly compact below the haunches of the pipe), and seating of the pipe. The trench plug will then be installed by digging out a 1-foot trench below and around the pipe corridor, and placing clay, flowable fill, or concrete to construct the plug. A specification drawing for installation of the trench plug has been provided as **Figure 1**.

#### **Attachment 1 - PetroFLAG<sup>TM</sup> Procedure**

PetroFLAG<sup>TM</sup> field test kits use a proprietary turbidimetric reaction to determine the TPH concentration of solvent extracted samples (USEPA). Calibration standards provided with the unit are used to perform a two-point calibration for the PetroFLAG<sup>TM</sup>. A blank and a 1,000 ppm standard are run by the analyzer unit to create an internal calibration curve.

Analysis of a soil sample is performed using three simple steps: extraction, filtration, and analysis. The PetroFLAG<sup>TM</sup> analysis is performed as follows:

- Place a 10 gram soil sample in a test tube.
- Add extraction solvent to the tube.
- Shake the tube intermittently for four minutes.
- Filter the extract into a vial that contains development solution
- Allow the solution to react for 10 minutes.

The filtration step is important because the PetroFLAG<sup>TM</sup> analyzer measures the turbidity or "optical density" of the final solution. Approximately 25 samples can be analyzed per hour. The vial of developed solution is placed in the meter, and the instrument produces a quantitative reading that reveals the concentration of hydrocarbons in the soil sample. The PetroFLAG<sup>TM</sup> method quantifies all fuels, oils, and greases as TPH between 15 and 2000 ppm (Dexsil Corporation). A 10x dilution of the filtered extraction solvent will be completed to allow for quantification of soil concentrations in excess of 10,000 ppm. The specially designed PetroFLAG<sup>TM</sup> analyzer allows the user to select, in the field, the response factor that is appropriate for the suspected contaminant at each site. Vegetable-based oils have been shown to exhibit a response factor of 18% (EPA Method 9074). Using the selected response factor, the analyzer compensates for the relative response of each analyte and displays the correct concentration in parts per million (ppm).

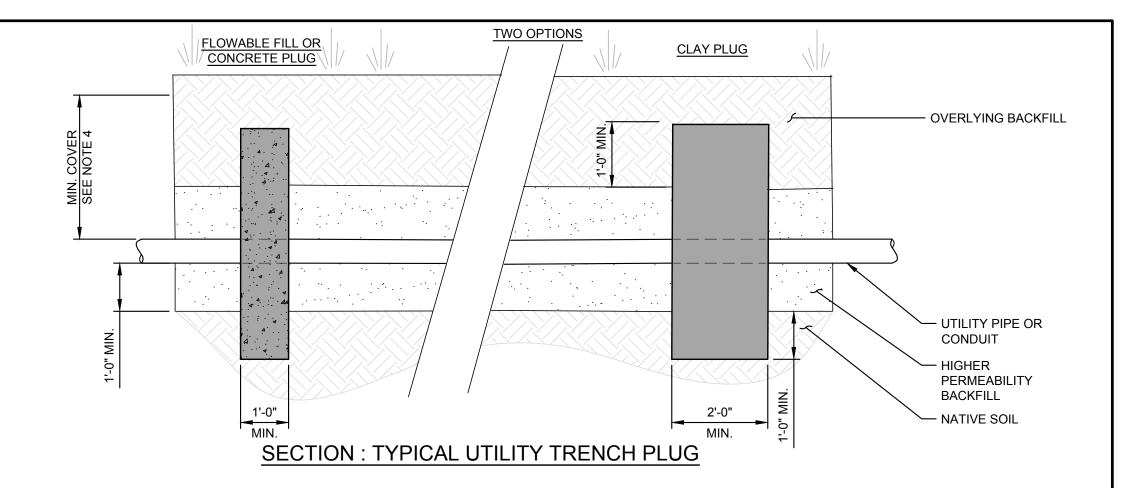
#### References:

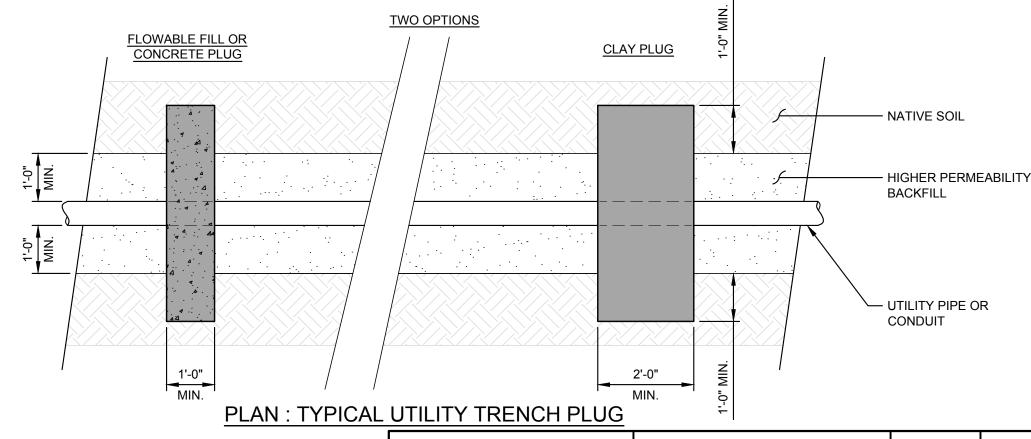
U.S. Environmental Protection Agency (EPA). Contaminated Site Clean-up Information (Clu-IN): Test Kits. Office of Superfund Remediation and Technology Innovation. <a href="http://www.clu-in.net/characterization/technologies/color.cfm">http://www.clu-in.net/characterization/technologies/color.cfm</a>

Dexsil Corporation. 2016. PetroFLAG Analyzer System (PF-MTR-01). http://www.dexsil.com/products/detail.php?product\_id=23

EPA SW-846 Method Number 9074 - Turbidimetric Screening Procedure for Total Recoverable Hydrocarbons in Soil

- 2. ALL PIPES SHALL BE PROPERLY PLACED AND BEDDED TO PREVENT MISALIGNMENT OR LEAKAGE. PIPE BEDDING SHALL BE INSTALLED IN SUCH A MANNER AS TO MINIMIZE THE POTENTIAL FOR ACCUMULATION OF WATER AND CONCENTRATED INFILTRATION.
- 3. ANTI-SEEP COLLARS FROM THE PIPE MANUFACTURER. THAT ARE PRODUCED SPECIFICALLY FOR THE PURPOSE OF PREVENTING SEEPAGE AROUND THE PIPE, ARE ACCEPTABLE IF INSTALLED IN STRICT ACCORDANCE WITH THE MANUFACTURER'S RECOMMENDATIONS, AND ONLY WITH PRIOR APPROVAL BY TPA.
- 4. MINIMUM COVER ABOVE UTILITY SHALL BE BASED ON SPECIFIC UTILITY REQUIREMENTS.
- TRENCHES SHALL BE BACKFILLED WITH BEDDING AND MATERIALS APPROVED BY MDE.
- 6. FOR ADDITIONAL REQUIREMENTS, INCLUDING THE USE OF MDE VCP CLEAN FILL FOR INDUSTRIAL LAND USE AND INSTALLATION OF GEOTEXTILE MARKER FABRIC, REFER TO NOTE 5 ON THE TYPICAL UTILITY CROSS SECTIONS.
- 7. ALL UTILITIES INSTALLED THROUGH AREAS CONTAINING NAPL OR ELEVATED CHEMICAL IMPACTS WITH THE POTENTIAL TO TRANSMIT VAPORS ALONG PREFERENTIAL FLOW PATHWAYS SHALL BE EITHER 1) BACKFILLED WITH LOW PERMEABILITY BACKFILL MATERIAL (LESS THAN OR EQUAL TO THE PERMEABILITY OF THE EXISTING SUBGRADE), OR 2) INSTALLED WITH TRENCH PLUGS ALONG THE ALIGNMENT IN ACCORDANCE WITH THE DETAILS SHOWN ON THIS PLAN AND THE FOLLOWING NOTES:
  - A.) UTILITY TRENCH PLUGS SHALL BE INSTALLED AT 100-FOOT (MAX.) INTERVALS THROUGH ALL AREAS OF NAPL CONTAMINATION.
  - UTILITY TRENCH PLUGS SHALL EXTEND A MINIMUM OF 1-FOOT IN ALL DIRECTIONS BEYOND ANY HIGHER PERMEABILITY BACKFILL MATERIALS (I.E., MATERIALS EXCEEDING THE PERMEABILITY OF THE EXISTING SUBGRADE).





ARM Group LLC

Engineers and Scientists

This drawing, its contents, and each component of this drawing are the property of and proprietary to ARM Group LLC. and shall not be reproduced or used in any manner except for the purpose identified on the Title Block, and only by or on behalf of this client for the identified project unless otherwise authorized by the express, written consent of ARM GroupLLC.

UTILITY TRENCH PLUG

Sparrows Point Site Tradepoint Atlantic September 2020 Not to Scale

160443M

Figure