

## State of Maryland 2020 Annual SO<sub>2</sub> Data Report for

## Lanyard Power Holdings, LLC Chalk Point Generating Station & Morgantown Generating Station

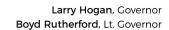
addressing the 2010 1-Hour Sulfur Dioxide (SO<sub>2</sub>) NAAQS Data Requirements Rule

May 24, 2021

Prepared for: U.S. Environmental Protection Agency

Prepared by:
Maryland Department of the Environment







**Ben Grumbles**, Secretary **Horacio Tablada**, Deputy Secretary

# Maryland Department of the Environment 2020 Annual Data Report For the 2010 1-Hour SO<sub>2</sub> NAAQS Lanyard Power Holdings, LLC (formerly GenOn Mid-Atlantic, LLC) Chalk Point Generating Station Morgantown Generating Station

Maryland Department of the Environment Air and Radiation Administration 1800 Washington Boulevard, Suite 730 Baltimore, Maryland 21230 Phone 410.537.3255 • Fax 410.537.4223

## **Table of Contents**

<b>PURP</b>	OSE	1
BACK	GROUND	1
ONGO	ING DATA REQUIREMENTS	2
1.1	MORGANTOWN GENERATING STATION	2
1.2	CHALK POINT GENERATING STATION	3
TECH	NICAL ANALYSIS FOR CHALK POINT GENERATING STATION	3
CONC	LUSION	4
APPE	NDIX A: PUBLIC COMMENTS AND RESPONSES	5
APPEN	NDIX B: PUBLIC COMMENT NOTICES	6

## **Purpose**

The Maryland Department of the Environment Air and Radiation Administration (MDE – ARA) has prepared this report as the state's stand-alone Annual Data Report, including data through 2020, for the 2010 1-Hour Sulfur Dioxide (SO<sub>2</sub>) Primary National Ambient Air Quality Standard (NAAQS). The report is designed to fulfill the annual reporting requirements under the U.S. Environmental Protection Agency's (EPA) "Data Requirements Rule for the 2010 1-Hour Sulfur Dioxide (SO<sub>2</sub>) Primary National Ambient Air Quality Standard (NAAQS); Final Rule," 80 Fed. Reg., 51052, dated August 21, 2015, as codified at 40 CFR Part 51.1205.

## **Background**

The U.S. EPA promulgated a primary (health-based) national ambient air quality standard (NAAQS) for sulfur dioxide in 2010. The EPA set the standard at a level of 75 parts per billion (ppb) in ambient air (also measured as 196.4 micrograms per cubic meter,  $\mu g/m^3$ ). The standard is based on a 1-hour averaging time for the emissions of  $SO_2$ .<sup>2</sup>

Under the Clean Air Act, the EPA is required to determine if areas of the country meet each new standard. First, states and tribes submit recommendations to the EPA as to whether or not an area is attaining the national ambient air quality standards. The states and tribes base these recommendations on air quality data collected from ambient air monitors at locations in urban and rural settings. The states and tribes consider other information characterizing air quality, for example, air quality dispersion modeling (computer simulations of air quality). Then, after EPA has worked with the states and tribes and considered the information from air quality monitors, and/or air quality models, EPA will "designate" an area as "unclassifiable/attainment" or "nonattainment" for the standard.

On January 9, 2018 (83 Fed. Reg. 1098), in round 3 of the SO<sub>2</sub> area designations, the EPA designated most of Maryland as "unclassifiable/attainment" for the 1-hour SO<sub>2</sub> NAAQS. This included Prince George's County where the Lanyard Power Holdings, LLC (formerly GenOn Mid-Atlantic, LLC) Chalk Point Generating Station is located, and Charles County where the Lanyard Power Holdings, LLC (formerly GenOn Mid-Atlantic, LLC) Morgantown Generating Station is located.

EPA made the round 3 decisions based on state input, air dispersion modeling analysis, <sup>3</sup> and the background air monitoring data available at the time (2014-2016). Before the final modeling

<sup>&</sup>lt;sup>1</sup> U.S. Environmental Protection Agency (August 21, 2015). Retrieved 5/13/2021 from https://www.govinfo.gov/content/pkg/FR-2015-08-21/pdf/2015-20367.pdf.

<sup>&</sup>lt;sup>2</sup> U.S. Environmental Protection Agency (June 22, 2010), Primary National Ambient Air Quality Standard for Sulfur Dioxide; Final Rule, 75 Fed. Reg. 35520. Retrieved 5/13/2021 from <a href="https://www.govinfo.gov/content/pkg/FR-2010-06-22/pdf/2010-13947.pdf">https://www.govinfo.gov/content/pkg/FR-2010-06-22/pdf/2010-13947.pdf</a>.

<sup>&</sup>lt;sup>3</sup> U.S. Environmental Protection Agency (August 2017). Technical Support Document, Chapter 18, Intended Round 3 Area Designations for the 2010 1-Hour SO<sub>2</sub> Primary National Ambient Air Quality Standard for the State of Maryland, Retrieved 5/13/2021 from <a href="https://www.epa.gov/sites/production/files/2017-08/documents/18">https://www.epa.gov/sites/production/files/2017-08/documents/18</a> md so<sub>2</sub> rd<sub>3</sub>-final.pdf.

reports were submitted to EPA, modeling protocols were developed to outline the procedures to follow for the final modeling analyses. The modeling protocols were developed based on relevant guidance outlined in EPA's Modeling Technical Assistance Document (TAD)<sup>4</sup> at the time of preparation. EPA was given the opportunity to review the modeling protocol and provide comments to MDE in March 2016, resulting in a final modeling protocol used in the final modeling analysis. After careful review of the supporting documentation and all available data, EPA made the designation decisions.

## **Ongoing Data Requirements**

In the United States Code of Federal Regulations (CFR), 40 CFR Part 51.1205 "Ongoing Data Requirements," EPA states the following:

- (b) *Modeled areas*. For any area where modeling of actual SO<sub>2</sub> emissions serve as the basis for designating such area as attainment for the 2010 SO<sub>2</sub> NAAQS, the air agency shall submit an annual report to the EPA Regional Administrator by July 1 of each year, either as a stand-alone document made available for public inspection, or as an appendix to its Annual Monitoring Network Plan (also due on July 1 each year under 40 CFR 58.10), that documents the annual SO<sub>2</sub> emissions of each applicable source in each such area and provides an assessment of the cause of any emissions increase from the previous year. The first report for each such area is due by July 1 of the calendar year after the effective date of the area's initial designation.
- (1) The air agency shall include in such report a recommendation regarding whether additional modeling is needed to characterize air quality in any area to determine whether the area meets or does not meet the 2010 SO<sub>2</sub> NAAQS. The EPA Regional Administrator will consider the emissions report and air agency recommendation, and may require that the air agency conduct updated air quality modeling for the area and submit it to the EPA within 12 months.
- (2) An air agency will no longer be subject to the requirements of this paragraph (b) for a particular area if it provides air quality modeling demonstrating that air quality values at all receptors in the analysis are no greater than 50 percent of the 1-hour SO<sub>2</sub> NAAQS, and such demonstration is approved by the EPA Regional Administrator.

## 1.1 Morgantown Generating Station

Based on EPA's Data Requirements Rule (40 CFR Part 51.21205), MDE is not required to submit an annual report or other data to substantiate the area's continued compliance with the SO<sub>2</sub> NAAQS. This is due to the fact that the air quality modeling that was conducted to inform EPA's "unclassifiable/attainment" designation for the area including the Morgantown Generating Station showed ambient SO<sub>2</sub> concentrations of **less than 50% of the SO<sub>2</sub> NAAQS**.

<sup>&</sup>lt;sup>4</sup>U.S. Environmental Protection Agency, Office of Air and Radiation, Office of Air Quality Planning and Standards, Air Quality Assessment Division (February 2016). Draft SO<sub>2</sub> NAAQS Designations Modeling, Technical Assistance Document.

<sup>&</sup>lt;sup>5</sup>U.S. Environmental Protection Agency (August 21, 2015), 80 Fed. Reg. 51052. Retrieved 5/13/2021 from https://www.govinfo.gov/content/pkg/FR-2015-08-21/pdf/2015-20367.pdf.

## CHALK POINT GENERATING STATION – MORGANTOWN GENERATING STATION 2020 ANNUAL DATA REQUIREMENTS REPORT - 2010 SO<sub>2</sub> NAAQS

Also, the SO<sub>2</sub> emissions from the Morgantown Generating Station have declined substantially in the most recent years (2018-2020) since the modeling was done. In fact, the 3-year, 2012-2014, average annual emissions that modeled the area as below 50% of the SO<sub>2</sub> NAAQS was 2,603.53 tpy according to EPA's Clean Air Markets Division. In contrast, in 2018-2020, the 3-year average annual SO<sub>2</sub> emissions was 1,128.88 tpy, a 56.64% decrease in the emissions.<sup>6</sup>

The MDE Tools for Environmental Management and Protection Organizations (TEMPO)/Environmental Tracking System (ETS), a relational database management system, shows the 2020 annual emissions for the Morgantown Generating Station (Units 1-2) to be consistent with the 2020 CAMD emissions. Specifically, TEMPO/ETS showed Morgantown to have 638.9 tpy of SO<sub>2</sub> emissions in 2020 compared with the CAMD emissions of 659.10 tpy.

## 1.2 Chalk Point Generating Station

This report is focused on the ongoing annual reporting requirements for  $SO_2$  emissions in the area that includes the Chalk Point Generating Station. EPA's Data Requirements Rule requires an annual  $SO_2$  emissions report in areas of the state where **actual** rather than allowable (permitted)  $SO_2$  emissions data served as the basis for EPA designating the area **attainment** of the 2010, 1-hour  $SO_2$  NAAQS, and where the area's modeled air quality **exceeded 50 percent** of the 196.4 micrograms per cubic meter ( $\mu g/m^3$ ) 1-hour  $SO_2$  NAAQS. In the state of Maryland, only one sulfur dioxide emissions source met both of these criteria: Chalk Point Generating Station in Aquasco, Prince George's County, Maryland.

## **Technical Analysis for Chalk Point Generating Station**

The modeling indicated that the highest predicted 99th percentile daily maximum 1-hour  $SO_2$  concentration within the chosen modeling domain was  $106.79~\mu g/m^3$ , equivalent to 40.8~ppb. This modeled concentration included the background concentration of  $SO_2$  of  $28.82~\mu g/m^3$  and was based on actual emissions from the facility. The model used actual  $SO_2$  emissions data from a three-year timeframe (2012-2014). The air quality modeling was conducted by AECOM for NRG, the owner of the Chalk Point Generating Station prior to the owner GenOn Mid-Atlantic, LLC, and the modeling was reviewed for accuracy by MDE and EPA Region 3.<sup>7</sup>

MDE has acquired additional emissions data from the EPA's Clean Air Market Division (CAMD) database<sup>8</sup> and confirmed the emissions data agree with data in the MDE TEMPO/ETS relational database management system. In particular, the TEMPO/ETS 2020 annual data for the Chalk Point Generating Station (Units 1-4) showed emissions of 219.95 tpy, comparable to the CAMD value of 219.90 tpy for the same time frame.

<sup>&</sup>lt;sup>6</sup> U.S. Environmental Protection Agency, Clean Air Markets Division. Air Markets Program Data, Retrieved 3/1/2021 from <a href="https://ampd.epa.gov/ampd/">https://ampd.epa.gov/ampd/</a>.

<sup>&</sup>lt;sup>7</sup> U.S. Environmental Protection Agency (August 2017). Technical Support Document, Chapter 18, Intended Round 3 Area Designations for the 2010 1-Hour SO2 Primary National Ambient Air Quality Standard for the State of Maryland, p. 28, Retrieved 5/13/2021 from <a href="https://www.epa.gov/sites/production/files/2017-08/documents/18">https://www.epa.gov/sites/production/files/2017-08/documents/18</a> md so2 rd3-final.pdf.

<sup>&</sup>lt;sup>8</sup> U.S. Environmental Protection Agency, Clean Air Markets Division. Air Markets Program Data, Retrieved 3/1/2021 from <a href="https://ampd.epa.gov/ampd/">https://ampd.epa.gov/ampd/</a>.

Chalk Point's SO<sub>2</sub> modeled emissions for the 2012-2014 period as well as the CAMD emissions for 2015-2020 are shown below. They show continued declines in SO<sub>2</sub> emissions from the Chalk Point Generating Station. On average the annual SO<sub>2</sub> emissions decreased from 3,874 tons per year in the 2012-2014 timeframe, to 464 tons per year in the 2018-2020 timeframe.

Table 1: Reported SO<sub>2</sub> Emissions (tpy) and Correlated SO<sub>2</sub> Model Results (μg/m<sup>3</sup>) for Chalk Point Generating Station (Units 1-4)

Modeled SO <sub>2</sub> Emissions (tons/year) <sup>9</sup>			SO <sub>2</sub> Reported Emissions from CAMD database (tons/year) <sup>10</sup>					
2012	2013	2014	2015	2016	2017	2018	2019	2020
3,633.9	4,231.1	3,756.5	1,491.60	925.55	535.76	765.94	406.15	219.90

	SO <sub>2</sub> Emissions Correlated to Model Results					
	2012 – 2014		2018-2020			
Maximum						
Model	106.70		(not applicable)			
Results	106.79		(not applicable)			
$(\mu g/m^3)$						
3 Year						
Emission	2 072 02					
Average	3,873.83		464.00			
(tons/year)						

## **Conclusion**

The MDE has determined that the area continues to meet the 1-hour SO<sub>2</sub> NAAQS. No additional modeling analysis is necessary to ensure the Chalk Point Generating Station area remains consistent with the EPA's original attainment/unclassifiable designation for the modeled area.

<sup>&</sup>lt;sup>9</sup>U.S. Environmental Protection Agency (August 2017). Technical Support Document, Chapter 18, Intended Round 3 Area Designations for the 2010 1-Hour SO<sub>2</sub> Primary National Ambient Air Quality Standard for the State of Maryland, p. 36, Retrieved 3/26/2020 from <a href="https://www.epa.gov/sites/production/files/2017-08/documents/18">https://www.epa.gov/sites/production/files/2017-08/documents/18</a> md so2 rd3-final.pdf.

<sup>&</sup>lt;sup>10</sup> U.S. Environmental Protection Agency, Clean Air Markets Division. Air Markets Program Data, Retrieved 3/1/2021 from https://ampd.epa.gov/ampd/.

## **APPENDIX A: Public Comments and Responses**

## **Public Comment**

In accordance with 40 CFR 51.1205, cited above, MDE made this stand-alone report available for public inspection and comment for over 30 days, starting on May 24, 2021, and concluding on June 25, 2021. This report was posted on the MDE Web site at <a href="https://mde.maryland.gov/programs/Air/AirQualityPlanning/Pages/index.aspx">https://mde.maryland.gov/programs/Air/AirQualityPlanning/Pages/index.aspx</a>. MDE also notified its stakeholders via email of the public comment period. The public was invited to review this report and submit comments by 5 pm on June 25, 2021, to the attention of the following:

Molla Sarros Air and Radiation Administration Maryland Department of the Environment 1800 Washington Boulevard, Suite 730 Baltimore, Maryland 21230-1720 Telephone: (410) 537-4180

Email: molla.sarros@maryland.gov

Documentation of the May 24 – June 25, 2021, public notices is attached to this report. The MDE Air and Radiation Administration (ARA) did not receive any public comments on this report.

# **APPENDIX B: PUBLIC COMMENT NOTICES** Maryland Department of the Environment Page 6



**Larry Hogan** Governor

**Boyd Rutherford** Lieutenant Governor

Ben Grumbles Secretary

June 22, 2021

## **CERTIFICATION OF PUBLICATION**

This is to certify that the "State of Maryland 2020 Annual SO2 Data Requirements Report for Lanyard Power Holdings, LLC, Chalk Point Generating Station & Morgantown Generating Station" was published on MDE's web site on May 21, 2021, and it will be kept online through June 25, 2021. The public comment period for the report is May 24 - June 25, 2021.

The notice in full with links to supporting documents may be found in the following web address:

https://mde.maryland.gov/programs/Air/AirQualityPlanning/Pages/index.aspx

Web publication of the notice was at the request of Molla Sarros, Natural Resources Planner of the Air and Radiation Administration (ARA) of MDE.

Bv:

Fiona Hinman MDE Webmaster

From Minnon

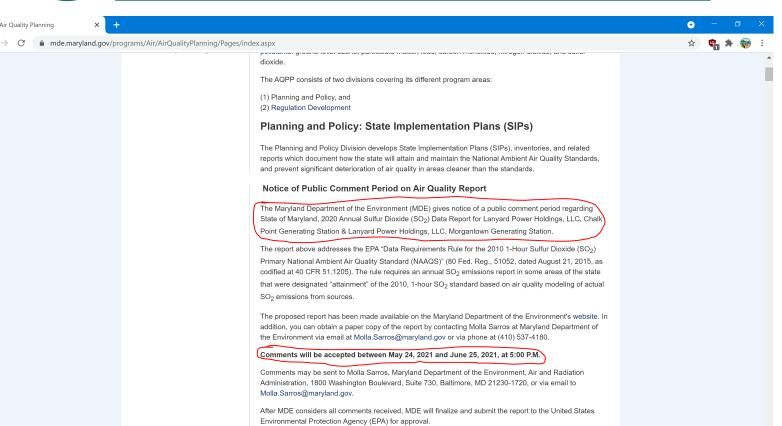
Attachment: Copy of web page as published, with relevant sections circled.

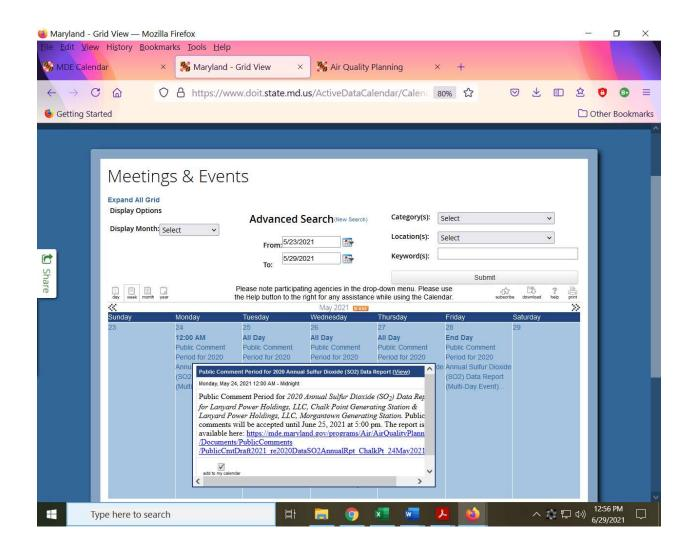


**Larry Hogan** Governor

**Boyd Rutherford** Lieutenant Governor

Ben Grumbles Secretary





## **Environment Events Calendar for Maryland**

## **Click here to Print**



Go Back

## **Event Details**

Public Comment Period for 2020 Annual Sulfur Dioxide (SO2) Data Report

Start Date: 5/24/2021 Start Time: 12:00 AM End Date: 5/27/2021 End Time: Midnight

## **Event Description:**

Public Comment Period for 2020 Annual Sulfur Dioxide (SO<sub>2</sub>) Data Report for Lanyard Power Holdings, LLC, Chalk Point Generating Station & Lanyard Power Holdings, LLC, Morgantown Generating Station. Public comments will be accepted until June 25, 2021 at 5:00 pm. The report is available here: <a href="https://mde.maryland.gov/programs/Air/AirQualityPlanning/Documents/PublicComments">https://mde.maryland.gov/programs/Air/AirQualityPlanning/Documents/PublicComments</a>

/PublicCmtDraft2021 re2020DataSO2AnnualRpt ChalkPt 24May2021.pdf

### **Contact Information:**

Name: Molla Sarros Phone: 410-537-4180

Email: molla.sarros@maryland.gov

State Agency(s) Environment

## Other Details:

Send public comments via email to molla.sarros@maryland.gov or via mail to Molla Sarros, Maryland Department of the Environment, 1800 Washington Boulevard, Suite 730, Baltimore, MD 21230-1720.

6/29/2021, 12:47 PM



## Public Comment Period for 2020 Sulfur Dioxide Data Report for Lanyard Power Holdings, LLC, Chalk Point & Morgantown Generating Stations

1 message

Molla Sarros -MDE- <molla.sarros@maryland.gov> Fri, May 21, 2021 at 4:49 PM Bcc: Angelo Bianca -MDE- <angelo.bianca@maryland.gov>, Carol Beatty -MDOD- <carol.beatty@maryland.gov>, collin.burrell@dc.gov, Cliff Mitchell -DHMH- <cliff.mitchell@maryland.gov>, Cynthia Stahl <stahl <stahl.cynthia@epa.gov>, Dave Campbell <campbell.dave@epa.gov>, David Arnold <arnold.david@epa.gov>, "Fees, David F. (DNREC)" <David.Fees@delaware.gov>, David Talley <talley.david@epa.gov> "doris.mcleod@deq.virginia.gov" <Doris.McLeod@deq.virginia.gov>, "Much, Edwin" <edwin.much@talenenergy.com>, Felice.Weiner@dep.nj.gov, Francis Steitz < Francis. Steitz @dep.nj.gov>, George Aburn - MDE - < george.aburn @maryland.gov>, Jay Apperson - MDE -<a>qay.apperson@maryland.gov>, Jeffrey Fretwell -MDE- <ieffrey.fretwell@maryland.gov>, John Brennan -MDOD- <iohn.brennan@maryland.gov>, "Ramamurthy, Krishnan <kramamurth@pa.gov>" <kramamurth@pa.gov>, Laura.M.Crowder@wv.gov, Lee Currey <lee.currey@maryland.gov>, Mark Shaffer -MDE- <mark.shaffer1@maryland.gov>, MDE DL All County Environmental Health Directors <DLAllCountyEnvironmentalHealthDirectors\_MDE@maryland.gov>, MDE DL All County Health Officers <DLAIlCountyHealthOfficers MDE@maryland.gov>, MDE DL All MDE Field Office Personnel <DLAIlMDEFieldOfficePersonnel MDE@maryland.gov>, Megan Ulrich -MDE- <megan.ulrich@maryland.gov>, Michael Dowd <mgdowd@deq.virginia.gov>, Mike Gordon <gordon.mike@epa.gov>, Randy Mosier <Randy.Mosier@maryland.gov>, Sharon McCauley <mccauley.sharon@epa.gov>, Shawn.garvin@state.de.us, Suna Sariscak -MDE-<suna.sariscak@maryland.gov>, Susan Douglas <susan.douglas@maryland.gov>, Susan Spielberger <spielberger.susan@epa.gov>, Ketan Bhandutia@dep.nj.gov, aruss@environmentalintegrity.org, Charles Graham III <grahamcharlesbfhs@gmail.com>, Chris Yoder <chris.yoder@mdsierra.org>, Deron Lovaas <dlovaas@nrdc.org>, Destiny Watford <destinyswatford@gmail.com>, Diana Dascalu-Joffe <diana@chesapeakeclimate.org>, Donna McDowell <donna.mcdowell@ymail.com>, Doreen Cantor Paster <doreen.paster@mdsierra.org>, Emily Scarr <emily@marylandpirg.org>, "Trisko, Eugene" <emtrisko@earthlink.net>, Eric Schaeffer <eschaeffer@environmentalintegrity.org>, Greg Sawtell <greggalen@gmail.com>, Jennifer Kunze <jckunze@smcm.edu>, Jennifer Kunze <jkunze@cleanwater.org>, Joshua Tulkin <josh.tulkin@sierraclub.org>, Kevin Kriescher <kjkriescher@hotmail.com>, Leah Kelly <lkelly@environmentalintegrity.org>, Lee Epstein <LEpstein@cbf.org>, Mike Ewall <mike@energyjustice.net>, mtidwell@chesapeakeclimate.org, Patton Dycus <pdycus@environmentalintegrity.org>, Rich R <rich.reis@mdsierra.org>, seth.bush@sierraclub.org, Tim Whitehouse <twhitehouse@psr.org>, rmaher@environmentalintegrity.org, Ali Farnoud <afarnoud@ramboll.com>, Bill Paul -MDE- <bill.paul@maryland.gov>, "Williams, Brent D CIV NAVFAC Washington" <br/>
brent.d.williams@navy.mil>, Carolyn A Jones -MDE- <carolyna.jones@maryland.gov>, Chi Luebehusen <chi.luebehusen@ngc.com>, "Carawan, Daniel CIV NAVFAC Washington, PWD Indian Head" <aniel.carawan@navy.mil>, "Cramer, David" <aoiel.carawan@navy.mil>, "Cramer, David" <aliel.carawan@navy.mil>, "Cramer, David" <a><a li>, "Cramer, David" <a li>, "Cramer, Husain Waheed -MDE- <husain.waheed@maryland.gov>, joel.leon@dep.nj.gov, Joshua Berman <josh.berman@sierraclub.org>, Joshua Shodeinde -MDE- <joshua.shodeinde@maryland.gov>, Julian Levy <julianlevy@comcast.net>, Kathleen Wehnes -MDE- <kathleen.wehnes@maryland.gov>, "Pedrini, Lara" <larapedrini@gmail.com>, lknapp@mdcounties.org, Lisa Pfeifer <Lisa.Pfeifer@pepcoholdings.com>, MaryJane Rutkowski -MDE-<maryjane.rutkowski@maryland.gov>, Mitchell Greger -MDE- <mitchell.greger@maryland.gov>, Mitchell Moss <mmoss@lordabbett.com>, Molla Sarros -MDE- <molla.sarros@maryland.gov>, Nathan Rushing <nrushing@cpv.com>, Pars Ramnarain -MDE- <pars.ramnarain@maryland.gov>, Ralph Hall -MDE- <ralph.hall@maryland.gov>, "Laljani, Ravi P.E." <rlaljani@akrf.com>, Regina Aris <raris@baltometro.org>, Roger Thunell -MDE-<roger.thunell@maryland.gov>, Steve Arabia <Steven.Arabia@nrgenergy.com>, Steven Lang -MDE- <steven.lang@maryland.gov>, Susan Nash -MDE- <susan.nash@maryland.gov>, thenderson@richlaw.com, Timothy Porter <tporter@wtienergy.com>, "Weissinger, Thomas" <tweissinger@ravenpower.com>, "Cunningham, Bill" <ujae@rcn.com>, "Tyler D. Abbott -MDE-" <tyler.abbott@maryland.gov>, Horacio Tablada -MDE- <horacio.tablada@maryland.gov>, John Borkoski -PSC- <john.borkoski@maryland.gov>, Christopher Rice -MEA- <chris.rice@maryland.gov>, albert.hatton@exeloncorp.com, Andrew.Carter@nrg.com, Austin Pritchard <apritcha@wtienergy.com>, Bob Hoyt <br/>bhoyt@ecologixgroup.com>, "Keller, Bradley" <bkeller@wtienergy.com>, Brian Hug -MDE- <br/> <br/>brian.hug@maryland.gov>, brian.kauffman@enel.com, Brian.McGuirk@centrica.com, Bruce Campbell@cpowerenergymanagement.com, Carolyn Jones < Carolyn A. Jones @maryland.gov >, Cathleen.colbert@nrg.com, Chris Skaggs <cskaggs@nmwda.org>, Dan Locke <dlocke@ecologixgroup.com>, Daniel.mcdevitt@genon.com, Dann.Price@cpowerenergymanagement.com, Dave Blackmore <dblackmore@covanta.com>, "Bacher, David" <David.Bacher@nrg.com>, David.Burton@nrg.com, David.ciotti@exeloncorp.com, David Cramer <David.Cramer@genon.com>, David Krask -MDE- <david.krask@maryland.gov>, Debra Knight <Debra.knight@genon.com>, Diane Nelson <diane.nelson@maryland.gov>, don.dicristofaro@enel.com, Doug.Stinner@centrica.com, douglas.matheson@enel.com, Edwin Much <Edwin.Much@talenenergy.com>, "Golfer,Eli" <EGolfer@covanta.com>, "frank.courtright@maryland.gov" <frank.courtright@maryland.gov>, gary.helm@pjm.com, Gregory Staggers <Gregory.staggers@genon.com>, ian.will@enel.com, James Albrittain <James.albrittain@genon.com>, James Boyle -MDE- <james.boyle@maryland.gov>, James.McKenna@nrg.com, jay.bys@genon.com, Jennifer.Gutekunst@exeloncorp.com, Jennifer.Renner@ethosenergygroup.com, "La Dana, Joe" < Joe.LaDana@montgomerycountymd.gov>, Joel Dreessen - MDE-<joel.dreessen@maryland.gov>, John Artes -MDE- <john.artes@maryland.gov>, Jon Reimann <jon.reimann@aes.com>, Jonas Jacobson <jonas@pwrjmaryland.com>, "Walsh,Joseph" <jwalsh@covanta.com>, Kara Hawkins <kara.hawkins@aes.com>, Katherine Hamilton <a href="mailto:square;"><a href="mailto:squar Matthew G. " <matthew.larocque@pjm.com>, Melissa.Sampson@talenenergy.com, Michael Woodman -MDE- <michael.woodman@maryland.gov>, Peter Langbein <Peter.Langbein@pjm.com>, pwelty@eucmail.com, Randy Mosier <randy.mosier@maryland.gov>, Raymond.Berkebile@cpowerenergymanagement.com, Roland Gorschboth -MDE- <roland.gorschboth@maryland.gov>. Steve Pattison <spattison@ecologixgroup.com>, Steven.Gerard@nrg.com, steven.mangan@enel.com, stuart.widom@pjm.com, "Weissinger, Thomas" <Thomas Weissinger@talenenergy.com>, timothy.kozen@enel.com, Walt Stone <walter.stone@nrgenergy.com>, Willie Wainer@montgomerycountymd.gov

## **Notice of Public Comment Period on Air Quality Report**

The Maryland Department of the Environment (MDE) gives notice of a public comment period regarding State of Maryland, 2020 Annual Sulfur Dioxide (SO<sub>2</sub>) Data Report for Lanyard Power Holdings, LLC, Chalk Point Generating Station & Lanyard Power Holdings, LLC, Morgantown Generating Station.

The report above addresses the EPA "Data Requirements Rule for the 2010 1-Hour Sulfur Dioxide ( $SO_2$ ) Primary National Ambient Air Quality Standard (NAAQS)" (80 Fed. Reg., 51052, dated August 21, 2015, as codified at 40 CFR 51.1205). The rule requires an annual  $SO_2$  emissions report in some areas of the state that were designated "attainment" of the 2010, 1-hour  $SO_2$  standard based on air quality modeling of actual  $SO_2$  emissions from sources.

The proposed report has been made available on the Maryland Department of the Environment's website and is also attached to this email. In addition, you can obtain a paper copy of the report by contacting Molla Sarros at Maryland Department of the Environment via email at Molla.Sarros@maryland.gov or via phone at (410) 537-4180.

## Comments will be accepted between May 24, 2020 and June 25, 2020, at 5:00 P.M.

Comments may be sent via email to Molla.Sarros@maryland.gov or via mail to Molla Sarros, Maryland Department of the Environment, Air and Radiation Administration, 1800 Washington Boulevard, Suite 730, Baltimore, MD 21230-1720.

After MDE considers all comments received, MDE will finalize and submit the report to the United States Environmental Protection Agency (EPA) for approval.



## Molla Sarros, MPH

Natural Resources Planner
Air and Radiation Administration
Maryland Department of the Environment
1800 Washington Boulevard, Suite 730
Baltimore, Maryland 21230
molla.sarros@@maryland.gov
(410) 537-4180 (O)
Website | Facebook | Twitter

Click here to complete a three question customer experience survey.

Because of the COVID-19 virus and the need for safety precautions, many state employees are working remotely.